





# / Inside this Report







Corporate Information	25
Notice	26
Directors' Report	37
Secretarial Audit Report	51
CEO/CFO Certification	54



Standalone Financial	
Statements	58
Consolidated Financial	
Statements	86

#### **Forward Looking Statement**

In this Annual Report, we have disclosed forward-looking information to enable investors to comprehend our prospects and make informed investment decisions. This report and other statements - written and oral - that we periodically make, contain forward-looking statements that set out anticipated results based on the management's plans and assumptions. We have tried wherever possible to identify such statements by using words such as 'anticipate', 'estimate', 'expects', 'projects', 'intends', 'plans', 'believes', and words of similar substance in connection with any discussion of future performance. We cannot guarantee that these forward-looking statements will be realised, although we believe we have been prudent in assumptions. The achievement of results is subject to risks, uncertainties and even inaccurate assumptions. Should known materially from those anticipated, estimated or projected. Readers should bear this in mind. We undertake no obligation to publicly update any forward-looking statements, whether as a result of new information, future events or otherwise.

## / Strategic Rebranding

# Tamboli Capital Limited

IS NOW

# Industries Limited

We at Tamboli Industries
Limited have undergone
a strategic rebranding
initiative, changing our name
from our former identity as
Tamboli Capital Limited. This
significant transformation
marks a pivotal moment
in our Company's history.
Our new name aligns
more closely with our core
business and strategic focus
on investment casting and
high-precision component
manufacturing.

This rebranding reflects our evolution from our origins as a special purpose vehicle to a well-recognized brand in the investment casting domain. Our new name is a more accurate representation of who we are, what we do, and our standing in both our industry and the capital markets.

This strategic move aims to strengthen our position in the global investment casting market and reinforce our commitment to innovation, quality, and customer satisfaction. We continue to operate as the principal holding Company of Tamboli Castings Limited (TCL), our wholly-owned subsidiary specializing in high-precision, fully-machined investment castings. With this new brand identity, we are poised to further cement our position as a leading player in the investment casting and components industry.

# / Strategic Rebranding (Contd.)



Further informantion can be found online by visiting tambolicastingslimited.com

Tamboli Castings Limited has recently moved its website from w ww. tcl.in to www. tambolicastingslimited.com as part of the Group's overall strategic rebranding initiative. This transition to a .com domain offers several advantages, including enhanced global recognition, improved brand credibility, and easier memorability for international customers and stakeholders.

The new website provides comprehensive information about the company's operations, investment casting processes, and product offerings to prospective stakeholders. By adopting a .com domain, Tamboli Castings Limited reinforces its position as a modern, globallyoriented investment casting manufacturer while making it easier for potential clients worldwide to find and engage with its online presence.





# Strategic Review

About Tamboli Industries	06
Manufacturing Facility at TCL	30
Applications	1C
Key Performance Indicators	12
Management Discussion and Analysis	14

# / About Tamboli Industries

# Investment Casting Expertise

Tamboli Industries Limited (TIL) is the premier holding Company and driving force behind Tamboli Castings Limited (TCL) - an investment casting Company in India.

TCL is a specialist in investment casting technology (Feinguss), delivering fully machined precision components for Pneumatic & Automation, Pumps, Valves & Turbo Parts, General Engineering, Automobile and Aerospace applications.

#### **Revered Industry Credentials**

/01

5 decades of knowledge capital in manufacturing niche, precision casting components

- Preferred supplier to Fortune 500 companies
- Versatility in manufacturing components from numerous alloys
- Government recognized Star Export House

/02

An unmatched team & knowledge base

- 500+ talented employees
- 40+ engineers

/03

World-class infrastructure

- Highly automated and integrated manufacturing plant
- Benchmarked to international standards for automation, quality and safety
- Backward integrated for captive energy generation
- Equipped with an advanced machine shop with Mazak (Japanese) & DMG (German) machines, including latest 7 Axis Machining Center
- Deployed state-of-art softwares including simulation platforms like Solidworks, SCADA softwares from Mitsubishi & Siemens, and in-house ERP
- Equipped with inhouse 3D printers and scanners for prototypes and experimentations
- Deployed high-end storage & retrieval systems for tools & spares
- Deeptech capabilities like 3D stimulations, automations and data recording to be future ready

## / About Tamboli Industries (Contd.)

#### **Quality First Culture**

Our dedication to quality is reflected in the world class certifications TCL has obtained from TÜV NORD, Germany, including:



















14001:2015 45001:2018 9001:2015

14064-1



# 01

#### Wellconnected



# 02

# Wide range

of castings ranging from 10 grams to 100 kilograms for a variety of applications



#### **Committed**

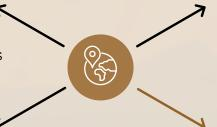
to protect and preserve the planet



Focused on delivering niche & super-crucial components in low, medium and high volumes



Fully-machined ready-tofit components





Superior quality, strong supply chain reliability & timely delivery



Supplier of choice for a marquee global clientele

# / Manufacturing Facility at TCL

# Robotic Precision, Human Expertise

Our state-of-the-art investment casting facility at Bhavnagar, Gujarat, is setting new standards in precision and quality, empowering customers to create products with unmatched quality and efficiency.

Manufacturing Capacity

600 Tonnes

Facility Spread Across

10 Acres



# / Manufacturing Facility at TCL (Contd.)

#### **Our Capabilities Include**



#### **Industry 4.0**

TCL has fully embraced & upgraded SCADA technology in the last year by strategic CAPEX. TCL is also implementing Industry 4.0 technologies, and monitoring & surveillance systems across its facilities. These advanced systems enable unprecedented precision in controlling operations and provide real-time tracking of machinery and critical parameters. This continuous stream of data empowers our team to make smarter, faster decisions throughout our entire operational chain. By leveraging Industry 4.0 capabilities, we have tried to achieve optimal levels of production management, process control, and operational efficiency.



#### **Research and Development**

We prioritize continuous improvement through our research and development initiatives. Our approach is two-pronged:

- Continuous process enhancement
   To be achieved at all levels in the
   Company, and is ensured through
   process study and evaluation to optimise
   parameters and cover all the processes.
- New product development
   We place great emphasis on expanding
   our capabilities. This includes venturing
   into new industry segments, working with
   new material specifications, and tackling
   increased weights and complexities. Our
   3D printing, scanning, and prototype
   service significantly reduces development
   time and costs for our clients.



#### **Process Capability**

Years of technological refinement have positioned us as industry leaders in producing investment castings with exceptional tolerance and surface finish, meeting stringent international standards.

#### · Drawing specification

Our engineering team provides comprehensive support throughout the casting design process. From initial concept to final product, we offer expert guidance on tolerances, design intricacies, alloy selection, and cost optimization.

#### · Material specification

TCL boasts an extensive portfolio of 150+ alloys, conforming to globally recognized standards such as ASTM, DIN, JIS, IS, and BS. This diverse range allows us to serve multiple industry sectors and meet varied performance requirements.



/ Applications

# Precision Casting for Every Need



#### Marquee Clientele



















# / Applications (Contd.)

#### Some of the application industries include



Pneumatic & Automation



Pharmaceutical & **Food Processing** 



Engineering



Aerospace



Automotive



Instrumentation



Pumps and Valves

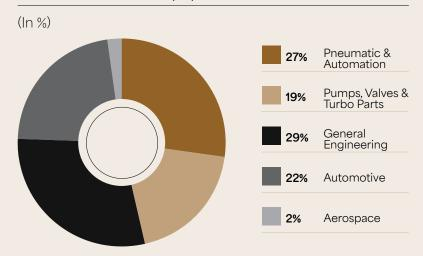


Locomotives and Mass Transit



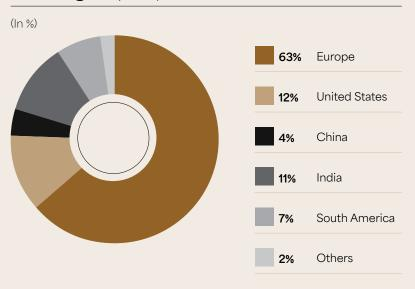
**Architectural Components** 

#### Revenue Mix: Industrial Application (FY24)



Diversification via Exposure to Multiple Divisions, Industries, and Geographies within a few select large Clients (MNC Conglomorates)

#### Revenue Mix: Geography (FY24)



Global Revenue Stream, with Experience of Working in various Developed Markets

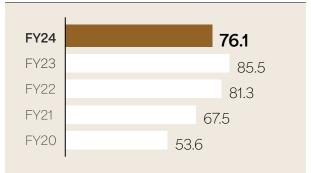
# / Key Performance Indicators

# Navigating **Headwinds**

Our performance in FY24 has been significantly affected by the unfavorable economic and industrial conditions in our key export markets such as Europe. These issues were exacerbated by global geopolitical tensions and supply chain disruptions. Nevertheless, we have successfully navigated these challenges due to the strength of our robust balance sheet. We remain committed to our long-term strategic initiatives and continue to focus on creating value for all our stakeholders.

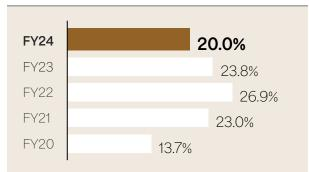






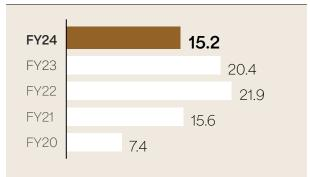
#### **EBITDA Margin**





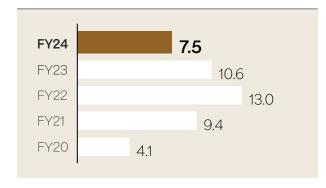
#### EBITDA





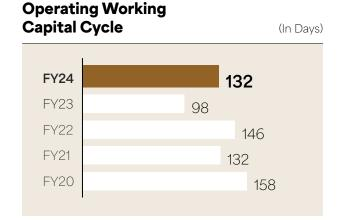
#### PAT

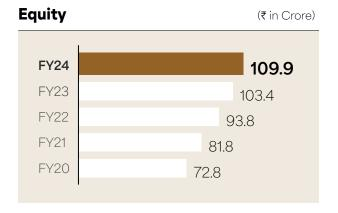
(₹ in Crore)

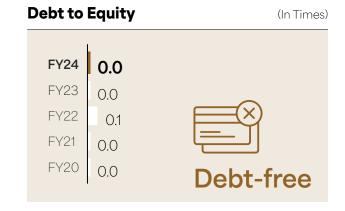


# / Key Performance Indicators (Contd.)

# FY24 9.9% FY23 12.7% FY22 16.0% FY21 13.9% FY20 7.6%

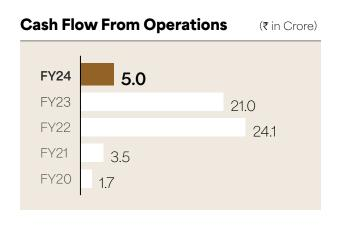


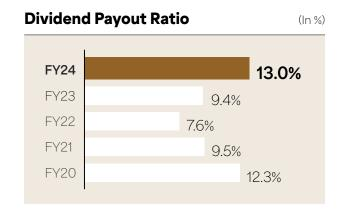


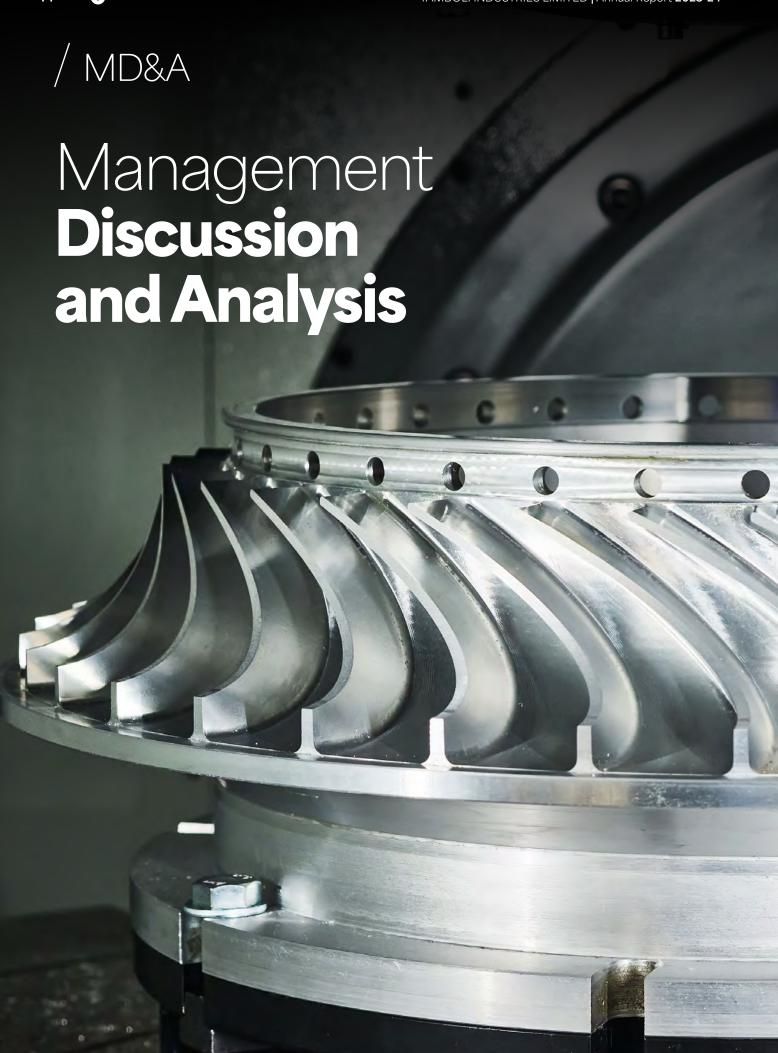












#### **Global Economy Overview**

The global economy demonstrated unexpected resilience during the disinflation period of 2022-2023. Despite warnings of potential stagflation and recession, economic activity continued to grow steadily as inflation declined from its mid-2022 peak. Employment and income levels remained stable, supported by stronger-than-anticipated government spending and household consumption. The economy's ability to withstand significant interest rate hikes by central banks was aided by households in major advanced economies tapping into pandemic-era savings. Additionally, changes in mortgage and housing markets over the preceding decade of low interest rates helped moderate the immediate impact of policy rate increases.

Global growth, estimated at 3.2% in 2023, is projected to continue at the same pace in 2024 and 2025, according to the IMF World Economic Outlook - April 2024.

Looking ahead, the International Monetary Fund (IMF) projects global growth to maintain its 2023 pace of 3.2% in both 2024 and 2025. However, this growth rate is below historical averages due to several factors:

- High borrowing costs and reduced fiscal support in the near term
- Ongoing geopolitical tensions
- · Weak productivity growth

- Increasing geo-economic fragmentation of world economy
- Lingering effects of the COVID-19 pandemic

The IMF forecasts a gradual decline in global headline inflation, from 6.8% in 2023 to 5.9% in 2024 and 4.5% in 2025. Advanced economies are expected to reach their inflation targets sooner than emerging markets and developing economies.

The medium-term economic outlook appears relatively weak, with the five-year growth forecast at a decades-low 3.1%. This slowdown is attributed to persistent structural issues hindering the efficient allocation of capital and labor to productive sectors. Furthermore, the slowing growth prospects of China and other large emerging markets are likely to impact their trading partners, given these economies' increasing share of global economic activity.

As central banks shift towards easing monetary policy and inflation approaches target levels, many economies are expected to tighten fiscal policies to address high government debt levels. This combination of higher taxes and reduced government spending may further constrain growth prospects in the coming years.

#### **Indian Economy Overview**

India's economy is demonstrating remarkable resilience and growth potential in the face of global economic challenges. The country is poised to achieve a growth rate of 7% or higher for FY24, with some forecasts suggesting this trend may continue into FY25. If these predictions hold true, it would mark the fourth consecutive year of post-pandemic growth at or above 7%, a significant achievement that underscores India's economic strength and future prospects.

This robust growth trajectory is particularly noteworthy given the ongoing struggles of the global economy to sustain its post-Covid recovery. While India is not entirely immune to global economic challenges, it has successfully navigated the Covid pandemic and the energy and commodity price shocks of 2022, instilling a sense of confidence in its ability to weather emerging disturbances.

Key factors contributing to India's economic resilience include strong domestic demand and consumption, growing public and private investment, growth in the manufacturing and services sectors and government initiatives to boost economic growth.

Despite challenges such as supply chain disruptions, potential disruptions to trade

flows, fluctuating transportation costs and inflationary pressures, India's economy appears well-positioned to maintain its growth momentum. The country's ability to navigate global economic turbulence while sustaining high growth rates highlights its increasing importance in the global economic landscape.

Several key trends are expected to shape the future economic landscape, both globally and for India:

- 1. End of Hyper-Globalization
- 2. Rise of Artificial Intelligence
- 3. Energy Transition
- 4. Shifting Global Supply Chains
- 5. Digital Transformation

India's projected growth rate of 7% or higher for FY24 and potentially FY25 demonstrates the country's economic resilience and potential. As the global economy grapples with various challenges, India's ability to maintain strong growth positions it as a key player in the global economic landscape. However, to sustain this momentum, India must effectively navigate emerging trends and challenges. By addressing these challenges while capitalizing on its strengths, India can continue to build on its economic success and play an increasingly significant role in the global economy.

# Global Investment Casting Industry Overview

The global investment casting industry continues to demonstrate resilience and innovation, adapting to changing market demands and technological advancements. This reliable manufacturing technique, also known as lost-wax casting, has evolved into a sophisticated process crucial for producing high-precision, complex metal components across various sectors.

According to recent market research, the global investment casting market was valued at USD 17.31 billion in 2023, with projections to reach USD 24.52 billion by 2030, growing at a compound annual growth rate (CAGR) of 5.0%. This growth is driven by increasing demand from key end-use industries and ongoing technological innovations in the casting process.

### **Key Application Sectors for Investment Casting**



#### Aerospace & Defense

Dominating the investment casting application with a significant revenue share, this sector remains the primary driver of investment casting demand. The industry's ability to produce complex components with design flexibility and dimensional accuracy makes it indispensable for manufacturing critical aircraft parts.



#### **Automotive**

The automotive sector continues to be a significant consumer of investment cast components, particularly for engine parts, brake systems, and gearbox components & EGR.



#### Locomotive

The US and Europe are upgrading their aging locomotive & rail safety infrastructure, thus presenting opportunities for investment casting components.



#### Medical

With growing healthcare expenditures globally, the medical sector is emerging as a rapidly expanding application area for investment casting, particularly in the production of implants and surgical instruments.



#### Oil & Gas

Investment casting plays a crucial role in producing components that can withstand the extreme conditions typical in oil and gas operations.



#### **Industrial Gas Turbines**

The energy sector, particularly power generation, relies heavily on investment casting for producing turbine components.



#### **Pumps & Valves**

The global vacuum pumps market has been experiencing significant growth and investment, driven by various industrial applications and technological advancements. Globally investments in desalination projects are on the rise, especially in the Middle East region.



#### **Recent Technological Advancements**

Recent years have seen significant technological innovations in the investment casting industry:



## Artificial Intelligence (AI) Integration

Al is being increasingly used to optimize casting processes, predict defects, and enhance quality control. Machine learning algorithms are improving process efficiency and reducing production costs.



#### **Additive Manufacturing**

The integration of 3D printing technologies with investment casting is revolutionizing the industry. It allows for rapid prototyping, complex design creation, and reduction in lead times.



#### **Advanced Materials**

The development of new alloys and materials is expanding the capabilities of investment casting, particularly in high-performance applications.



#### **Automation and Robotics**

Increased automation in the casting process is improving consistency, reducing labor costs, and enhancing production efficiency.



#### Simulation and Modeling

Advanced computer simulations are being used to optimize mold designs and casting parameters, reducing trial and error in production.

While North America and Europe continue to be strong markets, driven by their aerospace and automotive industries, the Asia-Pacific region is emerging as the fastest-growing market. China, in particular, is becoming a major player in the global investment casting landscape, driven by rapid industrialization and growing domestic demand.

The industry faces challenges such as high initial tooling costs and environmental concerns related to energy consumption. However, these challenges are driving innovation in sustainable practices and more efficient production methods. Opportunities lie in emerging applications, particularly in the medical, renewable energy and locomotive sectors. The industry's ability to produce lightweight, complex components aligns well with the global trend towards energy efficiency and performance optimization.

The global investment casting industry is characterized by robust growth, technological innovation, and expanding applications. As the industry continues to evolve, integrating advanced technologies like Al and additive manufacturing, it is well-positioned to meet the growing demand for high-precision, complex metal components across various sectors. The focus on sustainability and efficiency improvements suggests a promising future for this industry.

Source: Grand View Research, Market Research Future, Stratview Research



#### **Company Overview**

Tamboli Industries Limited is the holding Company of Tamboli Castings Limited - a specialist in investment casting technology (Feinguss), delivering fully machined precision components for Pneumatic & Automation, Pumps, Valves & Turbo Parts, General Engineering, Automobile and Aerospace applications. The Company is operating in three segments:

- Manufacturing of Investment Castings and Precision Components, undertaken through the Wholly Owned Subsidiary -Tamboli Castings Limited (TCL)
- 2. Investments
- 3. Trading

Manufacturing is the core business segment of the Company and contributes to 99% to the Total Income of the Company.

#### **Competitive Advantages**

Tamboli Industries Limited's competitive advantage stems from a unique combination of business vintage and innovation in the investment casting sector. With leadership experience spanning nearly 5 decades, our management team brings unparalleled expertise to every project. Our focus on high-value precision components has resulted in impressive operational metrics, particularly in terms of product realization and profitability margins.

Our global outlook embodies the "Make in India, Make for the World" ethos, positioning us as a key player in the international markets. Our reputation as a preferred supplier is built on a foundation of international quality certifications, efficient production timelines, and a proven track record of supply chain reliability.

Environmental stewardship is at the core of our operations. We have implemented comprehensive strategies aimed at carbon neutrality and optimizing resource utilization, demonstrating our commitment to sustainable manufacturing practices.

The latest initiative to this end is commissioning of our solar power plant to shift to a renewable source of energy.

Our robust financial health, characterized by a debt-free balance sheet, strong liquidity, and consistent cash flows, enables us to pursue growth initiatives and take long-term business decisions. This financial stability underpins our long-term strategic vision.

Our technical capabilities extend to working with a diverse range of materials, including various grades of steel, aluminum, and other non-ferrous alloys. We offer an extensive portfolio of castings, with individual components ranging from 10 grams to 100 kilograms, catering to a wide spectrum of industries and applications.

This combination of knowledge capital, cutting-edge manufacturing capabilities, global reach, environmental responsibility, financial strength, and technical versatility positions Tamboli Industries Limited at the forefront of the investment casting industry.

#### **Performance Review**

Tamboli Industries Limited has demonstrated remarkable adaptability in the face of a challenging global economic landscape. The Company has encountered numerous macro challenges, including weakened industrial production in export markets such as Europe, geopolitical tensions, and supply chain disruptions. Despite these hurdles, Tamboli Industries has maintained its commitment to customer-centric values and operational excellence.

Our Revenue from Operations for the year stood at ₹76.25 Crore as compared to ₹85.53 Crore in FY23, registering a decrease of 11% year-on-year growth. Subsequently, our EBITDA for the year was down by 25%, from ₹20.38 Crore in FY23 to ₹15.20 Crore in FY24, with margins falling from 24% to 20%.

Our financial performance for FY24 was primarily impacted because of a severe slowdown in economic activities in Europe, which continues in FY25. However, the Company's fundamental strengths remain intact, positioning it well for future growth.

Tamboli Industries is strategically pivoting to capitalize on emerging opportunities:



#### **Automation and Mass Transit**

The Company is leveraging its expertise to meet the growing demand for automation solutions and mass transit projects in the pipeline.



#### **Domestic Market Expansion**

In response to export challenges, Tamboli is intensifying its focus on the Indian market, exploring new customer partnerships and increasing its presence at local trade shows.



#### **Innovation Pipeline**

The engineering team is developing innovative projects across various industry segments, which are expected to yield positive results in the coming years.



#### **Operational Enhancements**

Despite macroeconomic headwinds, the Company is investing in de-bottlenecking its manufacturing facilities and implementing Industry 4.0 initiatives to improve efficiency and competitiveness.



#### **Business Development**

Tamboli continues to pursue new customer accounts while also working to expand relationships with existing clients.



#### **Prototype Development**

The Company is building a robust prototype pipeline with customers, positioning itself to capitalize on future market upturns.

By focusing on these strategic initiatives, Tamboli Industries aims to enhance its resilience, diversify its market presence, and drive long-term sustainable growth. The management's proactive approach and commitment to innovation underscore the Company's potential to thrive as economic conditions improve.

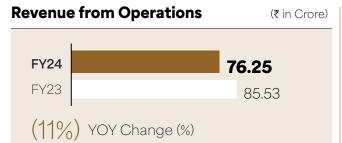
# Operating Environment & Outlook

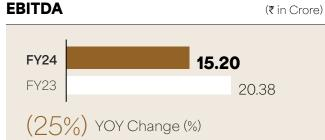
The operating environment for the industry remains highly challenging due to several macroeconomic factors. Elevated energy prices in Europe have significantly impacted industrial output, leading to a slowdown in business from this region, subsequently impacting our business from the region. Additionally, many export customers are engaging in destocking efforts as they normalize higher inventory levels built up during the pandemic. Exports have also faced challenges on account of the Red Sea crisis, leading to elevated shipping rates and shipping lead times.

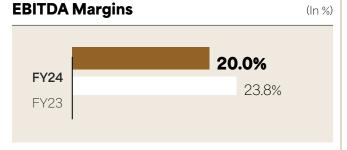
On a more positive note, the MENA market, particularly the Middle East region, is showing promise with substantial investments in the vaccum pumps sector and water desalination projects, benefiting our Company. In the US, market dynamics for the coming year are closely tied to policy changes and the outcomes of the upcoming elections in November, which could influence policy changes and business operations. The electric vehicle (EV) industry, which had been growing rapidly postpandemic, has shown signs of a slowdown, which could favor our supplies to the traditional internal combustion engine (ICE) sector, suggesting this market will remain viable for a few more years from what was originally anticipated. Furthermore, there is a noticeable trend of clients diversifying their supply chains away from China, and our company is well-positioned to capitalize on this shift by offering superior investment casting solutions at competitive prices.

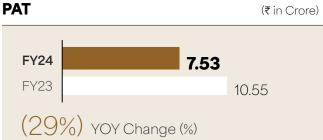
#### **Financial Highlights**

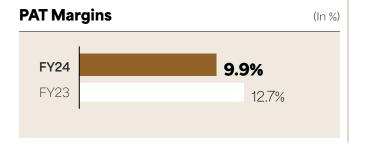
Some of the key financial metrics for the year ended March 31st 2024 are graphically displayed below:











#### **Financial Ratios**

Ratios	FY23	FY24	% Change	Remarks
Current Ratio (In times)	7.92	27.00		Increase in current assets
Debts-Equity Ratio (In times)	-	-		
Debt Service Coverage Ratio (In times)	-	-		
Return on Equity Ratio (%)	10.98	8.43	(23.23)	Increase in Profit
Inventory Turnover Ratio (No. of days)	-	-		
Trade Receivables Turnover Ratio (No. of days)	-	-		
Trade Payables Turnover Ratio (No. of days)	21.46	18.48	(13.90)	
Net Capital Turnover Ratio (In times)	0.12	0.04	(70.54)	Increase in working capital
Net Profit Ratio (%)	60.08	50.96	(15.17)	
Return on Capital Employed (%)	12.35	9.61	(22.18)	
Return on Investments	65.75	43.83	(33.33)	Decrease in dividend receipt

#### Continued Thrust on Sustainability Initiatives

Tamboli Industries has made significant strides in its sustainability efforts with the successful implementation of a 1 MW solar power plant. This facility will not only help in our backward integration through captive power consumption but also mark a pivotal moment in the Company's commitment to environmental stewardship.

By embracing renewable energy, Tamboli Industries is aligning itself with broader national sustainability goals, demonstrating its dedication to India's green energy transition. This initiative reinforces Tamboli's position as a forward-thinking leader in sustainable manufacturing practices.

# Internal Control System and Their Adequacy

The Company has a system of Internal Control which is reviewed by the Management. The Management evaluates the functioning and quality of the internal controls and provides assurance through periodical reporting. The Management reviews the Internal Audit Reports and the adequacy of internal control on a regular basis which is also minimizing any possible risk in the operations of the Company.

#### **Human Resources**

Tamboli Industries recognizes that its workforce is its most valuable asset, playing a crucial role in ensuring business sustainability and driving growth. To attract and retain top talent, the Company has implemented a variety of initiatives designed to enhance its visibility and strengthen its brand in the job market.

These initiatives cover a broad spectrum, from basic employee benefits to advanced training & management programs


for middle and senior leadership. For instance, one fundamental employee benefit includes all 400+ employees at our facility receiving complimentary lunch meals, that underscores our commitment to employee well-being. For our middle and senior-level managers, we offer specialized programs focused on professional growth and leadership development. One such initiative includes learning and development programs and managerial training conducted by professional business coaches.

Through these strategic initiatives, we aim to create a workplace that not only attracts top talent but also nurtures their growth and long-term commitment to our Company's vision and success.

#### **Cautionary Statement**

Statements in the Management Discussion and Analysis describing the Company's objectives, projections, estimates, expectations may be "forward looking statements" within the meaning of applicable securities laws and regulations. Actual results could differ materially from those expressed or implied. Important factors that could make a difference to the Company's operations include, among others, economic conditions affecting demand/supply and price conditions in the domestic and overseas markets, change in the Government regulations, Tax Laws and other statutes and incidental factors.





# Statutory Reports

Corporate Information	25
Notice	26
Directors' Report	37
Secretarial Audit Report	5
CEO/CEO Certification	54



### **Corporate Information**

#### **Board of Directors**

Mr. Vaibhav B. Tamboli : Chairman, CEO & Managing Director

Mr. Anand B. Shah : Independent Director

: Non-Executive Non-Independent Promoter Director Mrs. Nikita V. Tamboli

Mrs. Neha R. Gada : Independent Director Mr. Suketu N. Shah : Independent Director

Mr. Vipul H. Pathak : Whole-Time Director and CFO

#### Company Secretary

Ms. Priyanka D. Jasani

#### **Registered Office**

Mahavir Palace, 8-A, Kalubha Road, Bhavnagar, Gujarat-364 002 Phone: (91) 886 6541222

E-mail: <u>direct1@tamboliindustries.com</u> Website: www.tamboliindustries.com

#### **Company Identification Number**

L65993GJ2008PLC053613

#### **Stock Exchange Listing Details**

BSE Scrip Code: 533170

#### **Statutory Auditors**

PARK&Company

Chartered Accountants Bhavnagar, Gujarat

#### **Bankers**

State Bank of India Nilambag Branch Bhavnagar, Gujarat

#### Registrar and Share Transfer Agents (RTA)

MCS Share Transfer Agent Ltd. 201, 2<sup>nd</sup> Floor, Shatdal Complex, Opp. Bata Show Room, Ashram Road Ahmedabad-380 009

#### **Notice**

NOTICE IS HEREBY GIVEN THAT THE 16TH ANNUAL GENERAL MEETING OF TAMBOLI INDUSTRIES LIMITED (formerly known as TAMBOLI CAPITAL LIMITED) WILL BE HELD ON TUESDAY 10<sup>TH</sup> DAY OF SEPTEMBER, 2024 at 3.00 P.M. through Video Conferencing ("VC")/Other Audio Visual Means ("OAVM") to transact the following business:

#### **ORDINARY BUSINESS:**

- To receive, consider, approve and adopt the standalone financial statements and consolidated financial statements of the Company for the financial year ended on March 31, 2024, together with the Directors' and Auditors' Reports thereon.
- 2. To declare dividend for the Financial Year 2023-2024.
- 3. To appoint a Director in place of Mr. Vipul H. Pathak (DIN: 09391337), who retires by rotation in terms of Section 152(6) of the Companies Act, 2013 and being eligible, offers himself for re-appointment.

#### **SPECIAL BUSINESS:**

 Appointment of Mrs. Nikita Vaibhav Tamboli (DIN: 06870441) as a Director of the Company:

To consider and if thought fit, to pass with or without modification, the following resolution as an ORDINARY RESOLUTION:

"RESOLVED THAT pursuant to provisions of sections 149, 152 and any other applicable provisions of the Companies Act, 2013 ('the Act'), including the Rules made thereunder and other applicable provisions if any of Securities and Exchange Board of India (Listing Obligations and Disclosures Requirements) Regulations, 2015 Mrs. Nikita Vaibhav Tamboli (DIN: 06870441) was appointed by the Board of Directors as an Additional Director of the Company effective from 28.05.2024 who holds office upto the date of this Annual General Meeting of the Company under Section 161(1) of the Companies Act, 2013 ("the act") who being eligible offer herself for reappointment as a Director and in respect of whom Company has received recommendation from Nomination and Remuneration Committee and a notice in writing under Section 160(1) of the Companies Act, 2013 from a member of the Company has been received in a prescribed manner, be and is hereby appointed as Director of the Company, liable to retire by rotation."

**Registered Office:** 

Mahavir Palace, 8-A, Kalubha Road, Bhavnagar, Gujarat - 364002.

Dated: May 28, 2024 Place: Bhavnagar BY ORDER OF THE BOARD OF DIRECTORS

Vaibhav B. Tamboli Chairman, CEO & Managing Director DIN: 00146081

#### **Notes:**

- An explanatory statement pursuant to Section 102 of the Companies Act, 2013, relating to the Special Business to be transacted at the meeting is annexed hereto.
- Pursuant to the General Circular No. 14/2020 dated April 8, 2020, General Circular No. 17/2020 dated April 13, 2020, General Circular No. 20/2020 dated May 5, 2020, General Circular No. 22/2020 dated June 15, 2020, General Circular No. 33/2020 dated September 28, 2020, General Circular No. 39/2020 dated December 31, 2020, General Circular No. 2/2021 dated January 13, 2021, General Circular No. 10/2021 dated June 23, 2021, General Circular no. 21/2021 dated December 14, 2021, General Circular no. 02/2022 dated May 05, 2022, General Circular no. 11/2022 dated December 28, 2022 and General Circular no. 09/2023 dated September 25, 2023 issued by the Ministry of Corporate Affairs ('MCA') and Circular No. SEBI/ HO/CFD/CMD1/CIRP/2020/79 dated May 12, 2020 and Circular No. SEBI/HO/CFD/CMD2/ CIR/P/2021/11 dated January 15, 2021, Circular No. SEBI/HO/CFD/CMD2/CIR/P/2022/62 dated May 13, 2022, Circular No. SEBI/HO/CFD/PoD-2/P/ CIR/2023/4 dated January 5, 2023 and Circular No. SEBI/HO/CFD/CFD-PoD-2/P/CIR/2023/167 dated October 07, 2023 issued by the Securities Exchange Board of India ('SEBI Circulars') has permitted the Companies to conduct the Annual General Meeting ('AGM') through Video Conferencing (VC) or Other Audio Visual Means (OAVM) till September 30, 2024, Hence, Members can attend and participate in the ensuing AGM through VC/OAVM. The detailed procedure for participating through VC/OAVM is annexed herewith and available at the Company's website.
- The Members can join the AGM through the VC/ OAVM mode 15 minutes before and after the scheduled time of the commencement of the Meeting by following the procedure mentioned in the Notice. The facility of participation at the AGM through VC/OAVM will be made available for 1000 members on first come first served basis. This will not include large Shareholders (Shareholders holding 2% or more shareholding), Promoters, Institutional Investors, Directors, Key Managerial Personnel, the Chairpersons of the Audit Committee, Nomination and Remuneration and Stakeholders Relationship Committee, Auditors etc. who are allowed to attend the AGM without restriction on account of first come first served basis.
- 4. Members can raise questions in advance at direct1@tamboliindustries.com.

- 5. In terms of Section 152 of the Companies Act, 2013, Mr. Vipul H. Pathak (DIN: 09391337), Director retires by rotation at the ensuing Annual General Meeting and being eligible, offers himself for re-appointment. The details of Director seeking appointment/re-appointment as required by Regulation 36(3) of SEBI (Listing Obligations and Disclosure Requirements) Regulations, 2015 and Secretarial Standard-2 issued by the Institute of Company Secretaries of India and notified by the Central Government is annexed hereto.
- 6. Pursuant to the Circular No. 14/2020 dated April 08, 2020, issued by the Ministry of Corporate Affairs, the facility to appoint proxy to attend and cast vote for the members is not available for this AGM. However, the Body Corporates are entitled to appoint authorised representatives to attend the AGM through VC/OAVM and participate there at and cast their votes through e-Voting.
- 7. Institutional/Corporate Members (i.e. other than individuals/HUF, NRI, etc.) are required to send a scan copy (PDF/JPG format) relevant Board Resolution/Authorization etc. authorizing its representative to attend the AGM through VC/OAVM on its behalf and to vote through remote e-Voting. The said Resolution/ Authorization shall be sent to the Scrutinizer by email at its Registered e-mail address: <a href="mailto:ashish@ravics.com">ashish@ravics.com</a>.
- 8. In case of joint holders attending the Meeting, only such joint holder who is higher in the order of names will be entitled to vote at the Meeting.
- 9. Pursuant to the provisions of Section 91 of the Companies Act, 2013, the Register of Members and Share Transfer Books of the Company will remain closed from **04.09.2024 (Wednesday) to 09.09.2024 (Monday)** (both days inclusive).
- 10. The Register of Directors' and Key Managerial Personnel and their shareholding maintained under Section 170 of the Companies Act, 2013, the Register of contracts or arrangements in which the Directors are interested under Section 189 of the Companies Act, 2013 and all other documents referred to in the Notice will be available for inspection in electronic mode.
- 11. Pursuant to Section 101 of the Companies Act, 2013 and Rules made thereunder, the companies are allowed to send communication to the Members electronically. We, thus, request you to kindly register/update your email ids with your respective depository participant and Company's Registrar and Share Transfer Agent (in case of physical shares) and make this initiative a success.

- 12. Members holding shares in physical form are requested to promptly notify in writing any changes in their address/bank account details RTA or to the Company. Members holding shares in electronic form are requested to notify the changes in the above particulars, if any, directly to their Depository Participants (DP).
- 13. As per the provision of Regulation 40(1) of SEBI (Listing Obligations and Disclosure Requirements) Regulations, 2015, effective from April 1, 2019, transfer of shares of the Company shall not be processed unless the shares are held in the dematerialized form with a depository. Accordingly, shareholders holding equity shares in physical form are urged to have their shares dematerialized so as to able to freely transfer them and participate in various corporate actions, if any.
- 14. Securities & Exchange Board of India (SEBI) vide its circular SEBI/HO/MIRSD/MIRSD\_RTAMB/P/ CIR/2021/655 dated Nov 03, 2021 has notified simplified norms for processing investors service request by RTA and mandatory furnishing of PAN, KYC details and Nomination by holders of physical securities. Kindly note that it has been made

mandatory for shareholders holding physical shares to furnish PAN, KYC details and Nomination details to the Company or its RTA. In the event the above details are not received by 31st October, 2023, concerned shares shall be frozen by RTA.

In view of the above, all shareholders holding shares in physical form are requested to furnish/update their valid PAN (PAN linked to Aadhar) with the RTA at the earliest. Further, shareholders holding shares in Demat form are also requested to furnish/update their KYC details, Nomination details, Bank account particulars, specimen signature and contact details to/with their respective DP in case the same is not done yet.

The prescribed forms to be furnished by the members are available on the website of the Company at <a href="https://www.tamboliindustries.com">www.tamboliindustries.com</a>.

- 15. Members desiring any information pursuant to any item on the Agenda are requested to write sufficiently early so as to reach the Company at least 7 days prior to the AGM, through e-mail on: <a href="mailto:direct1@tamboliindustries.com">direct1@tamboliindustries.com</a>. The same will be replied by the Company suitably.
- 16. Pursuant to Section 124 & 125 of the Companies Act, 2013 (Corresponding Section 205A(5) and 205C of the Companies Act, 1956), the amount of dividend not enchased or claimed within 7 (seven) years from the date of its transfer to unpaid dividend account, will be transferred to Investor Education and Protection Fund (IEPF). established by the Government. Accordingly, the Company has transferred unpaid/unclaimed dividend upto F.Y. 2014-2015 to the IEPF fund during the year.

Following are the information related to financial year wise unpaid/unclaimed dividends:

Financial Year	Date of declaration of dividend	Last date of claiming unpaid dividend	Due date for transfer to IEPF fund
2016-2017	08.08.2017	21.09.2024	20.10.2024
2017-2018	13.08.2018	26.09.2025	25.10.2025
2018-2019	08.08.2019	23.09.2026	22.10.2026
2019-2020	24.09.2020	07.11.2027	06.12.2027
2020-2021	20.09.2021	02.11.2028	01.12.2028
2021-2022	08.09.2022	12.10.2029	11.11.2029
2022-2023	28.08.2023	02.10.2030	01.11.2030

Adhering to the requirements of Investor Education and Protection Fund (Accounting, Audit, Transfer and Refund) Rules, 2016, as amended, the Company has, during the F.Y. 2023-2024, transferred shares in respect to which dividend remained unpaid/unclaimed for 7(seven) years to IEPF Authority. Details of shares transferred to IEPF authority are available on website of the Company. The same is also been uploaded on IEPF Authority website: <a href="https://www.iepf.gov.in">www.iepf.gov.in</a>.

The members, whose dividend and/or have been transferred to IEPF, may claim the same by making an application to IEPF Authority in Form IEPF-5, the form is available on the website <a href="www.iepf.gov.in">www.iepf.gov.in</a>. Members to send Form IEPF-5 to the Company in physical along with the requisite documents enumerated in the form. Members can file only one consolidated claim in a financial year as per the IEPF rules.

- 17. Dividend, if declared at the Annual General meeting, will be subject to deduction of tax at source and payable to the members whose names appear on the Company's Register of Members as on the close of the day before start of the Book Closure date and to those members who hold the shares in demat form as per the record of Depositories, National Securities Depository Ltd. (NSDL) and Central Depository Services (India) Ltd. (CDSL), as on the close of the day before start of Book Closure date from 04.09.2024 (Wednesday) to 09.09.2024 (Monday) both days inclusive.
- 18. As per the SEBI (Listing Obligations and Disclosure Requirements) Regulations, 2015, the Company shall use any electronic mode of payment approved by Reserve Bank of India for making payments to members. Accordingly, dividend, if declared, will be paid through electronic mode, where the bank account details of the members required for this purpose are available. Where dividend payment is made through electronic mode, intimation regarding such remittance would be sent separately to the members. In case where the dividend cannot be paid through electronic mode, the same will be paid by warrants/demand drafts. Members holding shares in physical form may send their ECS mandate form duly filled in to the Company or its R&TA to receive dividend in ECS. ECS mandate form is enclosed as (Annexure-A) for immediate use of members.
- 19. Pursuant to Finance Act 2020, dividend income will be taxable in the hands of shareholders w.e.f. April 1, 2020 and the Company is required to deduct tax at source from dividend paid to shareholders at the prescribed rates, for prescribed rates for various categories, the shareholders are requested to refer to the Finance Act, 2020 and amendments thereof. The shareholders are requested to update their PAN with the Company (TIL) (in case of shares held in physical mode) and depositories (in case shares held in electronic mode)

A Resident individual shareholder with PAN and who is not liable to pay income tax can submit a yearly declaration in Form No. 15G/15H, to avail the benefit of non-deduction at source by email to: <a href="direct1@tamboliindustries.com">direct1@tamboliindustries.com</a> on or before 01.09.2024. Shareholders are requested to note that in case their PAN is not registered, the tax will be deducted at a higher rate of 20%.

Non-resident shareholder can avail beneficial rates under tax treaty between India and their country of residence, subject to providing necessary documents i.e. No Permanent Establishment and Beneficial Ownership Declaration, Tax Registry Certificate, Form 10F, any other document which may be required to avail the tax treaty benefits be sending an e-mail to: <a href="mailto:direct1@tamboliindustries.com">direct1@tamboliindustries.com</a>. The aforesaid declarations and documents needs to be submitted by the shareholders on or before 01.09.2024.

- 20. The Securities and Exchange Board of India (SEBI) has mandated the submission of Permanent Account Number (PAN) by every participant in the securities market. Members holding shares in electronic form are requested to submit their PAN details to their Depository Participant. Members holding shares in physical form are requested to submit their PAN details to the Company or Registrar & Transfer Agent, M/s MCS Share Transfer Agent Limited.
- 21. Since the AGM will be held through VC/OVAM, the Route Map is not annexed in this notice.
- 22. In line with the Ministry of Corporate Affairs (MCA) Circular No. 17/2020 dated April 13, 2020, the Notice calling the AGM has been uploaded on the website of the Companyat www.tamboliindustries. com. The Notice can also be accessed from the websites of the Stock Exchanges i.e. BSE Limited at www.bseindia.com and the AGM Notice is also available on the website of NSDL (agency for providing the Remote e-Voting facility) i.e. www.evoting.nsdl.com.
- 23. The attendance of the Members attending the AGM through VC/OAVM will be counted for the purpose of reckoning the quorum under Section 103 of the Companies Act, 2013.
- 24. AGM has been convened through VC/OAVM in compliance with applicable provisions of the Companies Act, 2013 read with MCA Circular No. 14/2020 dated April 08, 2020 and MCA Circular No. 17/2020 dated April 13, 2020, MCA Circular No. 20/2020 dated May 05, 2020, Circular No. 22/2020 dated June 15, 2020, Circular No. 33/2020 dated September 28, 2020, Circular No. 39/2020 dated December 31, 2020, Circular No. 2/2021 dated January 13, 2021, MCA Circular No. 10/2021 dated June 23, 2021 Circular No. 20/2021 dated December 8, 2021, Circular No. 11/2022 dated December 28, 2022 and General Circular no. 09/2023 dated September 25, 2023.

# THE INSTRUCTIONS FOR MEMBERS FOR REMOTE E-VOTING AND JOINING GENERAL MEETING ARE AS UNDER:

In compliance with provisions of Section 108 of the Companies Act, 2013 and Rule 20 of the Companies (Management and Administration) Rules 2014, and Regulation 44 of SEBI (Listing Obligations and Disclosure Requirements) Regulations, 2015, and the Circulars issued by the Ministry of Corporate Affairs dated April 08, 2020, April 13, 2020 and May 05, 2020 the Company is providing facility of remote e-Voting to its Members in respect of the business to be transacted at the Annual General Meeting. For this purpose, the Company has entered into an agreement with National Securities Depository Limited (NSDL) for facilitating voting through electronic means, as the authorized agency. The facility of casting votes by a member using remote e-Voting system as well as

venue voting on the date of the AGM will be provided by NSDL.

The remote e-Voting period begins on Saturday 07.09.2024 at 09.00 a.m. and ends on Monday 09.09.2024 at 5.00 p.m. The remote e-Voting module shall be disabled by NSDL for voting thereafter. The Members, whose names appear in the Register of Members/Beneficial Owners as on the record date (cut-off date) i.e. Tuesday, 03.09.2024, may cast their vote electronically. The voting right of shareholders shall be in proportion to their share in the paid-up

equity share capital of the Company as on the cut-off date, being Tuesday, 03.09.2024.

Once the vote on a resolution is cast by the member, he/she shall not be allowed to change it subsequently or cast the vote again.

The Company has appointed CS Ashish Shah, Practising Company Secretary (Membership No. FCS: 5974; CP No: 4178), to act as the Scrutinizer for conducting the remote e-Voting process as well as the e-Voting on the date of the AGM, in a fair and transparent manner.

#### How do I vote electronically using NSDL e-Voting system?

The way to vote electronically on NSDL e-Voting system consists of "Two Steps" which are mentioned below:

#### Step 1: Access to NSDL e-Voting system at

#### A) Login method for e-Voting and joining virtual meeting for Individual shareholders holding securities in demat mode

The Individual shareholders holding securities in demat mode are allowed to vote through their demat account maintained with Depositories and Depository Participants. Shareholders are advised to update their mobile number and email Id in their demat accounts in order to access e-Voting facility.

#### Type of shareholders Login method

Individual Shareholders holding securities in demat mode with NSDL.

- If you are already registered for **NSDL IDeAS facility**, please visit the e-Services website of NSDL. Open web browser by typing the following URL: <a href="https://eservices.nsdl.com/">https://eservices.nsdl.com/</a> either on a Personal Computer or on a mobile. Once the home page of e-Services is launched, click on the **"Beneficial Owner"** icon under "Login" which is available under **"IDeAS"** section. A new screen will open. You will have to enter your User ID and Password. After successful authentication, you will be able to see e-Voting services. Click on "Access to e-Voting" under e-Voting services and you will be able to see e-Voting page. Click on options available against Company name or **e-Voting service provider NSDL** and you will be re-directed to NSDL e-Voting website for casting your vote during the remote e-Voting period or joining virtual meeting & voting during the meeting.
- 2. If the user is not registered for IDeAS e-Services, option to register is available at <a href="https://eservices.nsdl.com">https://eservices.nsdl.com</a>. Select "Register Online for IDeAS" Portal or click at <a href="https://eservices.nsdl.com/SecureWeb/IdeasDirectReg.jsp">https://eservices.nsdl.com/SecureWeb/IdeasDirectReg.jsp</a>
- 3. Visit the e-Voting website of NSDL. Open web browser by typing the following URL: <a href="https://www.evoting.nsdl.com/">https://www.evoting.nsdl.com/</a> either on a Personal Computer or on a mobile. Once the home page of e-Voting system is launched, click on the icon "Login" which is available under 'Shareholder/Member' section. A new screen will open. You will have to enter your User ID (i.e. your sixteen digit demat account number held with NSDL), Password/OTP and a Verification Code as shown on the screen. After successful authentication, you will be redirected to NSDL Depository site wherein you can see e-Voting page. Click on options available against Company name or e-Voting service provider NSDL and you will be redirected to e-Voting website of NSDL for casting your vote during the remote e-Voting period or joining virtual meeting & voting during the meeting.

Individual Shareholders holding securities in demat mode with CDSL

- 1. Existing users who have opted for Easi/Easiest, they can login through their user id and password. Option will be made available to reach e-Voting page without any further authentication. The URL for users to login to Easi/Easiest are <a href="https://web.cdslindia.com/myeasi/home/login">https://web.cdslindia.com/myeasi/home/login</a> or <a href="https://www.cdslindia.com">www.cdslindia.com</a> and click on New System Myeasi.
- 2. After successful login of Easi/Easiest the user will be also able to see the e-Voting Menu. The Menu will have links of **e-Voting service provider i.e. NSDL**. Click on **NSDL** to cast your vote.
- 3. If the user is not registered for Easi/Easiest, option to register is available at <a href="https://web.cdslindia.com/myeasi/Registration/EasiRegistration">https://web.cdslindia.com/myeasi/Registration/EasiRegistration</a>

during the meeting.

#### Type of shareholders Login method 4. Alternatively, the user can directly access e-Voting page by providing demat Account Number and PAN No. from a link in www.cdslindia.com home page. The system will authenticate the user by sending OTP on registered Mobile & Email as recorded in the demat Account. After successful authentication, user will be provided links for the respective ESP i.e. NSDL where the e-Voting is in progress. Individual You can also login using the login credentials of your demat account through your Shareholders Depository Participant registered with NSDL/CDSL for e-Voting facility. Once login, (holding securities you will be able to see e-Voting option. Once you click on e-Voting option, you will be in demat mode) redirected to NSDL/CDSL Depository site after successful authentication, wherein you login through can see e-Voting feature. Click on options available against Company name or e-Voting their depository service provider-NSDL and you will be redirected to e-Voting website of NSDL for participants casting your vote during the remote e-Voting period or joining virtual meeting & voting

**Important note:** Members who are unable to retrieve User ID/Password are advised to use Forget User ID and Forget Password option available at abovementioned website.

Helpdesk for Individual Shareholders holding securities in demat mode for any technical issues related to login through Depository i.e. NSDL and CDSL.

Login type	Helpdesk details
Individual Shareholders holding securities in demat mode with NSDL	Members facing any technical issue in login can contact NSDL helpdesk by sending a request at <a href="mailto:evoting@nsdl.co.in">evoting@nsdl.co.in</a> or call at toll free no.: 1800 1020 990 and 1800 22 44 30
Individual Shareholders holding securities in demat mode with CDSL	Members facing any technical issue in login can contact CDSL helpdesk by sending a request at <a href="https://helpdesk.evoting@cdslindia.com">helpdesk.evoting@cdslindia.com</a> or contact at 022- 23058738 or 022-23058542-43

#### B) Login Method for shareholders other than Individual shareholders holding securities in demat mode and shareholders holding securities in physical mode

How to Log-in to NSDL e-Voting website?

- 1. Visit the e-Voting website of NSDL. Open web browser by typing the following URL: <a href="https://www.evoting.nsdl.com/">https://www.evoting.nsdl.com/</a> either on a Personal Computer or on a mobile.
- 2. Once the home page of e-Voting system is launched, click on the icon "Login" which is available under 'Shareholder/Member' section.
- 3. A new screen will open. You will have to enter your User ID, your Password/OTP and a Verification Code as shown on the screen.

Alternatively, if you are registered for NSDL eservices i.e. IDEAS, you can log-in at <a href="https://eservices.nsdl.com/">https://eservices.nsdl.com/</a> with your existing IDEAS login. Once you log-in to NSDL eservices after using your log-in credentials, click on e-Voting and you can proceed to Step 2 i.e. Cast your vote electronically.

4. Your User ID details are given below:

	nner of holding shares i.e. mat (NSDL or CDSL) or Physical	Your User ID is:
a)	For Members who hold shares in demat account with NSDL.	8 Character DP ID followed by 8 Digit Client ID For example if your DP ID is IN300*** and Client ID is 12***** then your user ID is IN300***12******.
b)	For Members who hold shares in demat account with CDSL.	16 Digit Beneficiary ID  For example if your Beneficiary ID is 12******* then your user ID is 12************************************
c)	For Members holding shares in Physical Form.	EVEN Number followed by Folio Number registered with the Company For example if folio number is 001*** and EVEN is 101456 then user ID is 101456001***.

- 0
- 5. Password details for shareholders other than Individual shareholders are given below:
  - a If you are already registered for e-Voting, then you can user your existing password to login and cast your vote.
  - b If you are using NSDL e-Voting system for the first time, you will need to retrieve the 'initial password' which was communicated to you. Once you retrieve your 'initial password', you need to enter the 'initial password' and the system will force you to change your password.
  - c How to retrieve your 'initial password'?
    - (i) If your email ID is registered in your demat account or with the Company, your 'initial password' is communicated to you on your email ID. Trace the email sent to you from NSDL from your mailbox. Open the email and open the attachment i.e. a .pdf file. Open the .pdf file. The password to open the pdf. file is your 8 digit client ID for NSDL account, last 8 digits of client ID for CDSL account or folio number for shares held in physical form. The .pdf file contains your 'User ID' and your 'initial password'.
    - (ii) If your email ID is not registered, please follow steps mentioned below in process for those shareholders whose email ids are not registered.
- If you are unable to retrieve or have not received the "Initial password" or have forgotten your password:
  - a Click on "Forgot User Details/Password"(If you are holding shares in your demat account with NSDL or CDSL) option available on <a href="https://www.evoting.nsdl.com">www.evoting.nsdl.com</a>.
  - b Physical User Reset Password" (If you are holding shares in physical mode) option available on <a href="https://www.evoting.nsdl.com">www.evoting.nsdl.com</a>.
  - c If you are still unable to get the password by aforesaid two options, you can send a request at <a href="evoting@nsdl.co.in">evoting@nsdl.co.in</a> mentioning your demat account number/folio number, your PAN, your name and your registered address etc.
  - d Members can also use the OTP (One Time Password) based login for casting the votes on the e-Voting system of NSDL.
- After entering your password, tick on Agree to "Terms and Conditions" by selecting on the check box.

- 8. Now, you will have to click on "Login" button.
- 9. After you click on the "Login" button, Home page of e-Voting will open.

#### Step 2: Cast your vote electronically and join General Meeting on NSDL e-Voting system.

#### How to cast your vote electronically and join General Meeting on NSDL e-Voting system?

- 1. After successful login at Step 1, you will be able to see all the companies "EVEN" in which you are holding shares and whose voting cycle and General Meeting is in active status.
- 2. Select "EVEN" of Company for which you wish to cast your vote during the remote e-Voting period and casting your vote during the General Meeting. For joining virtual meeting, you need to click on "VC/OAVM" link placed under "Join General Meeting".
- 3. Now you are ready for e-Voting as the Voting page opens.
- 4. Cast your vote by selecting appropriate options i.e. assent or dissent, verify/modify the number of shares for which you wish to cast your vote and click on "Submit" and also "Confirm" when prompted.
- 5. Upon confirmation, the message "Vote cast successfully" will be displayed.
- 6. You can also take the printout of the votes cast by you by clicking on the print option on the confirmation page.
- 7. Once you confirm your vote on the resolution, you will not be allowed to modify your vote.

#### **GENERAL GUIDELINES FOR SHAREHOLDERS:**

- 1. Institutional shareholders (i.e. other than individuals, HUF, NRI etc.) are required to send scanned copy (PDF/JPG Format) of the relevant Board Resolution/Authority letter etc. with attested specimen signature of the duly authorized signatory(ies) who are authorized to vote, to the Scrutinizer by e-mail to ashish@ravics.com with a copy marked to evoting@nsdl.co.in.
- 2. It is strongly recommended not to share your password with any other person and take utmost care to keep your password confidential. Login to the e-Voting website will be disabled upon five unsuccessful attempts to key in the correct password. In such an event, you will need to go through the "Forgot User Details/Password" or "Physical User Reset Password" option available on www.evoting.nsdl.com to reset the password.

3. In case of any queries, you may refer the Frequently Asked Questions (FAQs) for Shareholders and e-Voting user manual for Shareholders available at the download section of <a href="www.evoting.nsdl.com">www.evoting.nsdl.com</a> or call on toll free no.: 1800 1020 990 and 1800 22 44 30 or send a request to at <a href="evoting@nsdl.co.in">evoting@nsdl.co.in</a>

Process for those shareholders whose email ids are not registered with the depositories for procuring user id and password and registration of e mail ids for e-Voting for the resolutions set out in this notice:

- In case shares are held in physical mode please provide Folio No., Name of shareholder, scanned copy of the share certificate (front and back), PAN (self attested scanned copy of PAN card), AADHAR (self-attested scanned copy of Aadhar Card) by email to <u>direct1@tambolindustries.com</u>.
- 2. In case shares are held in demat mode, please provide DPID-CLID (16 digit DPID + CLID or 16 digit beneficiary ID), Name, client master or copy of Consolidated Account statement, PAN (self attested scanned copy of PAN card), AADHAR (self-attested scanned copy of Aadhar Card) to direct1@tambolindustries.com If you are an Individual shareholders holding securities in demat mode, you are requested to refer to the login method explained at step 1 (A) i.e. Login method for e-Voting and joining virtual meeting for Individual shareholders holding securities in demat mode.
- Alternatively shareholder/members may send a request to <u>evoting@nsdl.co.in</u> for procuring user id and password for e-Voting by providing above mentioned documents.
- 4. The Individual shareholders holding securities in demat mode are allowed to vote through their demat account maintained with Depositories and Depository Participants. Shareholders are required to update their mobile number and email ID correctly in their demat account in order to access e-Voting facility.

# THE INSTRUCTIONS FOR MEMBERS FOR E-VOTING ON THE DAY OF THE AGM ARE AS UNDER:

- The procedure for e-Voting on the day of the AGM is same as the instructions mentioned above for remote e-Voting.
- 2. Only those Members/shareholders, who will be present in the AGM through VC/OAVM facility and have not casted their vote on the Resolutions through remote e-Voting and are otherwise not barred from doing so, shall be eligible to vote through e-Voting system in the AGM.

- 3. Members who have voted through Remote e-Voting will be eligible to attend the AGM. However, they will not be eligible to vote at the AGM.
- 4. The details of the person who may be contacted for any grievances connected with the facility for e-Voting on the day of the AGM shall be the same person mentioned for Remote e-Voting.

# INSTRUCTIONS FOR MEMBERS FOR ATTENDING THE AGM THROUGH VC/OAVM ARE AS UNDER:

- Member will be provided with a facility to attend the AGM through VC/OAVM through the NSDL e-Voting system. Members may access by following the steps mentioned above for Access to NSDL e-Voting system. After successful login, you can see link of "VC/OAVM link" placed under "Join General meeting" menu against Company name. You are requested to click on VC/OAVM link placed under Join General Meeting menu. The link for VC/OAVM will be available in Shareholder/ Member login where the EVEN of Company will be displayed. Please note that the members who do not have the User ID and Password for e-Voting or have forgotten the User ID and Password may retrieve the same by following the remote e-Voting instructions mentioned in the notice to avoid last minute rush.
- 2. Members are encouraged to join the Meeting through Laptops for better experience.
- 3. Further Members will be required to allow Camera and use Internet with a good speed to avoid any disturbance during the meeting.
- 4. Please note that Participants Connecting from Mobile Devices or Tablets or through Laptop connecting via Mobile Hotspot may experience Audio/Video loss due to Fluctuation in their respective network. It is therefore recommended to use Stable Wi-Fi or LAN Connection to mitigate any kind of aforesaid glitches.
- 5. Shareholders seeking any information with regard to accounts are requested to write to the Company at least 10 days before the meeting so as to enable the management to keep the information ready.
- 6. For ease of conduct, members who would like to ask questions may send their questions in advance at least (7) days before AGM mentioning their name, demat account number/folio number, email id, mobile number at <a href="mailto:direct1@tambolindustries.com">direct1@tambolindustries.com</a> and register themselves as a speaker. Those Members who have registered themselves as a speaker will only be allowed to express their views/ask questions during the AGM.

- 7. Since the AGM will be held through VC/OAVM, the Route Map is not annexed in this Notice.
- 8. The results declared along with the Scrutinizer's Report shall be placed on the website of stock exchange <a href="www.bseindia.com">www.bseindia.com</a> as well as on Company's website <a href="www.tamboliindustries.com">www.tamboliindustries.com</a> within two working days of the passing of the Resolutions at the 16th Annual General Meeting of the Company.

9. Contact details:

Company	(91) 8866541222
Registrar and Transfer Agent	079-26580461
e-Voting Agency	1800 1020 990
Scrutiniser	079-26420336
	•

**Registered Office:** 

Mahavir Palace, 8-A, Kalubha Road, Bhavnagar,

Gujarat - 364002. **Dated:** May 28, 2024 **Place:** Bhavnagar BY ORDER OF THE BOARD OF DIRECTORS

**Vaibhav B. Tamboli** Chairman, CEO & Managing Director DIN: 00146081

Financial Statements

Strategic Review

Explanatory Statement pursuant to Section 102 of the Company Act, 2013 relating to the special business set out in the accompanying notice.

#### ITEM NO. 4

Members be informed that as per the provisions of Section 161 of the Companies Act, 2013, the Board has accorded its approval for the appointment of Mrs. Nikita Vaibhav Tamboli effective from May 28, 2024 pursuant to recommendation of Nomination and Remuneration Committee. She holds office upto the conclusion of the date of this Annual General Meeting.

Mrs. Nikita Vaibhav Tamboli is the promoter and Whole-Time Director of Tamboli Enterprise Limited, an associate Company of group, which primarily focuses on manufacturing & sale of silver figurines. Mrs. Nikita Vaibhav Tamboli's professional journey spans over 6 years with effective business and operational acumen, as a commerce graduate and a women entrepreneur and has been involved in philanthropic activities of the group, considering her expertise and experience her appointment would be beneficial to the Company.

She was not disqualified from being appointed as Director in terms of Section 164 of the Companies Act. As on March 31, 2024 she holds 48,000 Equity Shares of face value of ₹ 10/- each in the Company

None of the Directors, Key Managerial Personnel, or their relative, except Mrs. Nikita Vaibhav Tamboli herself and her spouse Mr. Vaibhav B, Tamboli F. Tamboli are directly/indirectly concerned or interested in the aforesaid resolution

The Board of Directors recommends the resolution as an ordinary resolution for your approval.

Pursuant to Regulation 36(3) of the SEBI (Listing Obligations and Disclosure Requirements) Regulations, 2015 and in terms of the Secretarial Standard on General Meetings issued by the Institute of Company Secretaries of India requires certain additional disclosures with respect to Directors seeking appointment/re-appointment at the ensuing Annual General Meeting which is mentioned below:

	_	
Name of Director	Mr. Vipul H. Pathak	Mrs. Nikita Vaibhav Tamboli
DIN	09391337	06870441
Date of Birth	10/07/1971	12/03/1977
Age of Director	53 Years	47 Years
Date of Appointment/ Re-appointment	12.11.2021	28.05.2024
Qualification	Commerce Graduate	Commerce Graduate
Experience	27 Years	06 Years
Profile of Director	He is a Commerce Graduate having 26 years of experience in Finance, Accounting, Statutory and Commercial matters. He worked with Investment & Precision Castings Limited from year 1993 to 2009 in accounts department, later he joined the Company in 2009, he was appointed as Chief Financial Officer (CFO) and Key Managerial Personnel (KMP) in 2015, since then he has been heading the finance department of the Company and since last two years he is also overseeing the accounts and finance department of Company's subsidiaries.	
Terms and Conditions of Appointment	Whole-Time Director, liable to retire by rotation.	Non-Executive, Non-Independent, Promoter Director, liable to retire by rotation.
Remuneration Paid	₹13,20,000/- P.A.	Nil
Designation	Whole-Time Director and CFO	Director

Expertise in Specific	1. Finance	1. General Management
Functional Areas	2. Accounting	2. Operations
	3. Statutory	3. Finance
	4. Commercial	
Remuneration proposed to be paid	₹13,20,000/- P.A.	-
Disclosure of relationships between directors inter-se	-	Spouse of Mr. Vaibhav B. Tamboli
Disclosure of relationship of Directors with Manager and KMP of the Company	-	-
Names of other listed entities in which person holds Directorship	Nil	Nil
Name of other Companies		1. Tamboli Enterprise Limited
in which he/she holds Directorship	(Formerly Tamboli Osborn Metaltech Pvt. Ltd.)	2. Tamboli Castings Limited
,	2. Tamboli Profiles Private Limited	3. Tamboli Metaltech Private Limited (Formerly Tamboli Osborn Metaltech Pvt. Ltd.)
		4. Tamboli Profiles Private Limited
Chairman/Member of the	Member: Audit Committee	Member: Audit Committee
Committee(s) of the Board of the Company	Member: Stakeholders Relationship Committee	Member: Stakeholders Relationship Committee
		Member: Nomination & Remuneration Committee
		Member: Risk Management Committee
Chairman/Member of the Committees of the Board of other Company(ies)	Nil	Nil
Number of shares held in the Company	1,000	48,000
No. of Board Meetings attended during the year	5 (Five)	N.A.
Justification for appointment as Independent Director	N.A.	N.A.
Names of companies along with listed entities in which person has resigned in the past three years.	Nil	Nil
Skills and Capabilities required for the role and the manner in which the proposed person meets such requirements.	<del>-</del>	-

**Registered Office:** Mahavir Palace, 8-A, Kalubha Road,

Bhavnagar, Gujarat 364002 **Dated:** May 28, 2024 Place: Bhavnagar

BY ORDER OF THE BOARD OF DIRECTORS

Vaibhav B. Tamboli Chairman, CEO & Managing Director DIN: 00146081

## **Directors' Report**

To

The Members

The Directors of **Tamboli Industries Limited (formerly known as Tamboli Capital Limited)** present their 16<sup>th</sup> Report with Audited financial statements of the Company for the year ended on March 31, 2024.

#### 1. FINANCIAL RESULTS:

(₹ in Lacs)

	2023-2024		2022-2	2023
	Consolidated	Standalone	Consolidated	Standalone
Revenue from Operations	7506.15	288.58	8307.98	306.93
Profit before Interest, Depreciation and Tax	1519.52	170.93	2038.33	212.33
Finance Cost	20.03	-	106.18	0.01
Profit before Depreciation and Tax	1499.49	170.93	1932.15	212.32
Depreciation	436.84	0.95	435.29	0.17
Profit/(Loss) before Tax and Exceptional items	1062.65	169.98	1496.86	212.15
Tax Expense	300.53	20.29	440.45	28.00
Deferred Tax/(Credit)	9.49	2.62	1.19	(0.09)
Exceptional Items	-	-	-	-
Net Profit/(Loss) after Tax	752.63	147.07	1055.22	184.24
General Reserve	-	-	-	-
Balance carried forward	752.63	147.07	1055.22	184.24

## 2. OPERATIONS AND CHANGE IN NATURE OF BUSINESS:

Consolidated revenue from operations decreased from ₹ 8307.98 Lacs to ₹ 7506.15 Lacs, decrease of 9.65 % and profit before tax from ₹ 1496.86 Lacs to ₹ 1062.65 Lacs, decrease of 29% over the previous year, The standalone revenue from operations decreased from ₹ 306.93 Lacs to ₹ 288.58 Lacs and profit before tax decreased from ₹ 212.15 Lacs to ₹ 169.98 Lacs decrease of 19.88% over the previous year, this was due to receipt of lower dividend from subsidiary as compared to previous year. During the year the Company has altered it's main object by passing special resolution through postal ballot.

#### 3. DIVIDEND:

The Directors are pleased to recommend a Dividend for the period ended March 31, 2024 @ ₹ 1.00 per share i.e. 10% on 99,20,000 Equity shares for the financial year 2023-2024 amounting to ₹ 99.20 Lacs. (Previous year ₹ 99.20 Lacs) subject to approval of the members at this Annual General Meeting.

## 4. CHANGE IN FINANCIAL REPORTING STANDARDS:

The Ministry of Corporate Affairs issued "The Companies (Indian Accounting Standards) Rules, 2015 and amendment thereto "The Companies (Indian Accounting Standards) Amendment Rules, 2016 as converged version of International Financial Reporting System (IFRS). Further "General instructions for preparation of Balance Sheet and Statements of Profit and Loss of a Company", for compliance and implementation of said rules are also notified by Govt. As per MCA notification, your Company has prepared the financial statements for the year under reviewing as per the Indian accounting Standards (Ind AS) for your approval.

#### 5. RESERVES:

The Board of Directors of the Company has proposed not to transfer any amount to general reserves.

#### 6. DEPOSITS:

During the period under review Company has not accepted or renewed any deposits from the public.

# 7. MATERIAL CHANGES AND COMMITMENTS AFFECTING THE FINANCIAL POSITION OF THE COMPANY:

In terms of Section 134(3)(i) of the Companies Act, 2013, it is reported that, in this report, no material changes and commitments which could affect the Company's financial position have occurred between the ends of the financial year of the Company and date of this report.

#### 8. SIGNIFICANT AND MATERIAL ORDERS:

There are no material orders passed by Regulators, Courts or Tribunals impacting the going concern status and Company's operations in future.

## 9. DETAILS OF DIRECTORS AND KEY MANAGERIAL PERSONNEL:

Pursuant to the provisions of Section 152 (6) of the Companies Act, 2013 and other applicable provisions, if any, of the Companies Act, 2013 (including any statutory modification or re-enactment thereof for the time being in force) Mr. Vipul H. Pathak (DIN: 09391337) Whole-Time Director of the Company

is liable to retire by rotation at the ensuing AGM and being eligible offers himself for reappointment.

There are no other changes in Directorship and Key Managerial Personnel of the Company during the year under review.

However, after closure of financial year Mrs. Nikita Vaibhav Tamboli (DIN: 06870441) was appointed by the Board of Directors as an Additional Director of the Company effective from 28.05.2024 who holds office upto the date of this Annual General Meeting of the Company under Section 161(1) of the Companies Act, 2013 ("the act"). Approval of the members is sought to confirm her appointment as Director of the Company at the ensuing Annual General Meeting.

## 10. DECLARATION RECEIVED FROM INDEPENDENT DIRECTORS:

Pursuant to Section 149(6) of the Companies Act, 2013, Independent Directors of the Company have made a declaration confirming the compliance of the conditions of the Independence stipulated in the aforesaid section.

#### 11. NUMBER OF MEETINGS OF THE BOARD OF DIRECTORS:

Five (5) board meetings were held during the period under review. Board meeting dates are (1) 11.05.2023, (2) 25.05.2023, (3) 02.08.2023, (4) 08.11.2023 and (5) 08.02.2024. Details of attendance of Directors at the Board Meetings during the financial year 2023-2024 and at the last Annual General Meeting held on 28.09.2023 are given below:

Name	Position	Meetings held during the tenure of Directors	Meetings attended	Attendance at the last AGM held on 28.09.2023
Mr. Vaibhav B. Tamboli	Chairman and Managing Director	5	5	Yes
Mrs. Neha R. Gada	Non-Executive Independent Woman Director	5	4	Yes
Mr. Anand Bharatkumar Shah	Non-Executive Independent Director	5	5	Yes
Mr. Suketu Nareshbhai Shah	Non-Executive Independent Director	5	4	Yes
Mrs. Nikita Vaibhav Tamboli*	Non-Executive, Non- Independent Director, Promoter Director	N.A.	N.A.	N.A.
Mr. Vipul Harshadrai Pathak	Whole-Time Director & CFO	5	5	Yes

<sup>\*</sup>Appointed on 28.05.2024

The intervening gap between the meetings was within the period prescribed under the Companies Act, 2013.

## 12. DIRECTORS' RESPONSIBILITY STATEMENT:

As required under clause (c) of sub-section (3) of Section 134 of the Companies Act, 2013, directors, to the best of their knowledge and belief, state that:

- in the preparation of the annual accounts, the applicable accounting standards had been followed along with proper explanation relating to material departures;
- (ii) the directors had selected such accounting policies and applied them consistently and made judgments and estimates that are reasonable and prudent so as to give a true and fair view of the state of affairs of the Company at the end of the financial year and of the profit and loss of the Company for that period;
- (iii) the directors had taken proper and sufficient care for the maintenance of adequate accounting records in accordance with the provisions of this Act for safeguarding the assets of the Company and for preventing and detecting fraud and other irregularities;
- (iv) the directors had prepared the annual accounts on a going concern basis;
- (v) the directors had laid down internal financial controls to be followed by the Company and that such internal financial controls are adequate and were operating effectively; and
- (vi) the directors had devised proper systems to ensure compliance with the provisions of all applicable laws and that such systems were adequate and operating effectively.

# 13. ANNUAL EVALUATION BY THE BOARD OF ITS OWN PERFORMANCE, ITS COMMITTEES:

During the year, Nomination and Remuneration Committee has reviewed performance evaluation of the Promoter Directors and Independent Directors of the Company. Evaluation was made on the basis of following assessment criteria:

- (i) Attendance in Board meeting and committee meetings, active participation in the meetings and giving inputs on time in the minutes;
- (ii) Stick to ethical standards and code of conduct of the Company and timely submission of disclosure of interest;
- (iii) Interpersonal relationship with other directors and management;
- (iv) Active contribution in growth of the Company;
- (v) Compliances with policies. Immediately reporting fraud, violation, statutory matters etc.

Based on the evaluation of Nomination and Remuneration Committee, the board is collectively of the opinion that the overall performance of the Board, committees thereof and the individual Directors are satisfactory and conducive to the growth and progress of the Company and meets the requirements.

## 14. CORPORATE SOCIAL RESPONSIBILITY (CSR):

Based on criteria determined in Section 135 of the Companies Act, 2013 concerning applicability of Corporate Social Responsibility, this provision is not applicable to the Company at present.

#### 15. INTERNAL CONTROL SYSTEMS:

The Company has an adequate system of internal financial control procedures which is commensurate with the size and nature of business. Detailed procedural manuals are in place to ensure that all the assets are safeguarded, protected against loss and all transactions are authorised, recorded and reported correctly. The internal control systems of the Company are monitored and evaluated by internal auditors and their audit reports are periodically reviewed by the Audit Committee of the Board of Directors.

#### 16. LISTING:

The Equity shares of the Company are listed on BSE Ltd. under Scrip Code: 533170.

## 17. SUBSIDIARIES, JOINT VENTURES AND ASSOCIATE COMPANIES:

**17.1** The Company has one wholly owned subsidiary, details of which are as under:

Sr. No.	Name of entity	CIN/LLPIN
1	Tamboli Castings Limited	U27320GJ2004PLC044926

**17.2** The Company's wholly owned subsidiary, Tamboli Castings Limited has two wholly owned subsidiaries, details of which are as under. These companies are tier 2 subsidiary of Company:

Sr. No.	Name of entity	CIN/LLPIN
1	Tamboli Metaltech Private Limited (Formerly Tamboli Osborn Metaltech Private Limited)	U27109GJ2011PTC065284
2	Tamboli Profiles Private Limited	U27109GJ2011PTC067033

Company does not have any associate Company within the meaning of Section 2(6) of the Companies Act, 2013.

The salient features of the financial statement of subsidiary companies are given in Form AOC-1, annexed herewith as **Annexure-I** and forms part of this report.

#### 18. ANNUAL RETURN:

Pursuant to Section 92(3) read with Section 134(3)(a) of the Companies Act, 2013, the Annual Return as on 31st March, 2024 is available on the Company's website at <a href="https://tamboliindustries.com/investors/2024/07/MGT7024.pdf">https://tamboliindustries.com/investors/2024/07/MGT7024.pdf</a>

#### 19. AUDIT COMMITTEE:

The Company has formed an Audit Committee as required under the provisions of Section 177 of the Companies Act, 2013 and under Regulation 18 of SEBI (Listing Obligations and Disclosure Requirements) Regulations, 2015. The Composition of Audit Committee comprised of following directors:

1.	Mrs. Neha R. Gada	Independent Director - Chairperson
2.	Mr. Anand B. Shah	Independent Director - Member
3.	Mr. Suketu N. Shah	Independent Director - Member
4.	Mr. Vaibhav B. Tamboli	Chairman and Managing Director - Member
5.	Mrs. Nikita V. Tamboli	Non-Executive, Non-Independent, Promoter Director - Member
6.	Mr. Vipul H. Pathak	Whole-Time Director & CFO - Member

The Audit Committee met 5 (five) times during the year 2023-24 and the dates of the meeting are as follows: (1) 11.05.2023, (2) 02.08.2023, (3) 29.08.2023, (4) 08.11.2023 and (5) 08.02.2024

The scope of audit committee is defined as under:

- To approve financial results and to recommend it to Board for their approval with or without modification.
- (ii) To take note of compliance of legal requirements applicable to Company.
- (iii) To review changes in accounting policies and practices, if any.
- (iv) To take note of irregularities or fraud in the business activity of the Company, if any.
- (v) To take note of payment of statutory dues of the Company.

- (vi) To review internal audit findings and to take note of qualification in the internal audit report, if any.
- (vii) To approve related party transactions and to recommend it to Board for their approval with or without modification.

## 20. NOMINATION AND REMUNERATION POLICY:

The Board of Directors of the Company has already constituted "Nomination and Remuneration Committee" consisting of three (3) members/directors and all members are Independent directors. The Nomination and Remuneration Committee and Policy are in compliance with Section 178 of the Companies Act, 2013 read along with the applicable rules thereto and Regulation 19 of SEBI (Listing Obligations and Disclosure Requirements) Regulations, 2015. All appointment(s) of Director(s), Whole-Time Director(s), Key Managerial Person(s) are being made on recommendations of Nomination and Remuneration Committee. A Nomination and Remuneration Policy has been formulated pursuant to the provisions of Section 178 and other applicable provisions of the Companies Act, 2013 and Rules thereto stating therein the Company's policy on appointment and remuneration of Directors and Key Managerial Personnel which was approved and adopted by the Board of Directors. The Nomination and Remuneration Policy is attached with the report as Annexure-II.

The Composition of Nomination and Remuneration Committee is mentioned below:

Mrs. Neha R. Gada - Chairperson Mr. Anand B. Shah - Member Mr. Suketu N. Shah - Member Mrs. Nikita V. Tamboli - Member

The Nomination and Remuneration Committee met (1) One time on 08.02.2024 during the year 2023-24.

#### 21. WHISTLE BLOWER POLICY:

The Company has formulated a Whistle Blower Policy to establish a vigil mechanism for Directors, Employees and other Stakeholders of the Company to report concerns about illegal and unethical practices, unethical behavior, actual or suspected fraud or violation of the Company's Code of Conduct or Ethics Policy which is available on the Company's website www.tamboliindustries.com.

#### 22. RISK MANAGEMENT POLICY:

During the year, the Management of the Company had evaluated the existing Risk Management Policy of the Company. The Risk Management policy has been reviewed and found adequate and sufficient to the requirement of the Company. The Management has evaluated various risks and that there is no element of risk identified that may threaten the existence of the Company.

#### 23. CODE OF CONDUCT FOR PREVENTION OF INSIDER TRADING:

The Company has adopted amended "Code of Conduct for Prevention of Insider Trading and Fair Disclosure of Unpublished Price Sensitive Information" in View of SEBI (Prohibition of Insider Trading) [Amendment] Regulation, 2018 and subsequent amendment to SEBI (PIT) Regulation and interalia defines policy to determine "Legitimate Purpose". The necessary preventive actions, including closure of trading window on any price sensitive events information are taken care. All covered person have given declarations affirming compliance with the said code. The detailed amended policy is uploaded on Company's website.

#### 24. PARTICULARS OF LOANS, GUARANTEES OR INVESTMENTS:

(i) The Company has given loans as per the following details:

Name of the Company	Balance Transactions during the outstanding as year 2023-2024		Transactions during the year 2023-2024	
	on 1.4.2023 <sup></sup>	Paid	Repayment received	as on 31.3.2024
Tamboli Chemico (India) Pvt. Ltd.	9,00,000	-	9,00,000	-

(ii) The Company has made investments as per the following details:

Name of the Company	Balance outstanding as	Transactions during the year 2023-2024		Balance outstanding
	on 1.4.2023	Purchase	Sales	as on 31.3.2024
Tamboli Castings Ltd. 2900000 equity shares of ₹ 10.00 each	2,90,00,000	-	-	2,90,00,000
Tamboli Chemico (India) Pvt. Ltd. 11000 equity shares of ₹ 10.00 each	1,10,000	-	-	1,10,000

(iii) The Company has not given any guarantee for self and also not for its subsidiary or associate companies

# 25. PARTICULARS OF CONTRACTS OR ARRANGEMENTS WITH RELATED PARTIES:

The particulars of every contract or arrangements entered into by the Company with related parties referred to in sub-section (1) of Section 188 of the Companies Act, 2013 including arms length transactions under third proviso thereto is annexed in **Annexure-III**.

#### 26. CONSERVATION OF ENERGY, TECHNOLOGY ABSORPTION AND FOREIGN EXCHANGE EARNINGS AND OUTGO:

#### A. Conservation of Energy:

- the steps taken or impact on conservation of energy: N.A.
- (ii) the steps taken by the Company for utilizing alternate sources of energy: N.A.
- (iii) the capital investment on energy conservation equipments: N.A.

#### B. Technology Absorption:

- (i) the efforts made towards technology absorption: N.A.
- (ii) the benefits derived like product improvement, cost reduction, product development or import substitution; N.A.
- (iii) in case of imported technology (imported during the last three years reckoned from the beginning of the financial year): N.A.
  - (a) the details of technology imported: N.A.
  - (b) the year of import: N.A.
  - (c) whether the technology been fully absorbed: N.A.
  - (d) if not fully absorbed, areas where absorption has not taken place, and the reasons thereof: N.A.
- (iv) the expenditure incurred on Research and Development: N.A.



The Details of foreign exchange earnings and outgo are as follows:

- (i) Foreign Exchange Earning: ₹ Nil
- (ii) Foreign Exchange Outgo: ₹ Nil

Note: Since the Company does not have any manufacturing operations during the year under review, details of Conservation of Energy, Technology Absorption are not applicable to the Company.

#### 27. CORPORATE GOVERNANCE:

As per amended provisions of Regulation 15(2) of SEBI (Listing Obligations and Disclosure Requirements) Regulations, 2015, provisions of corporate governance are not applicable to listed Companies having paid up capital not exceeding ₹ 10 cr. and net worth not exceeding ₹ 25 cr. as on the last date of the previous year. Paid up capital and net worth of the Company not exceeding the prescribed limit in previous year, hence, provisions of Corporate Governance are not applicable to the Company.

## 28. MANAGEMENT DISCUSSION AND ANALYSIS:

As per Regulation 34 of SEBI (Listing Obligations and Disclosure Requirements) Regulations, 2015 Management Discussion and Analysis Report is enclosed.

#### 29. MANAGERIAL REMUNERATION:

- a. The Statement of particulars of employees under Section 197(12) read with Rule 5(2) and 5(3) of the Companies (Appointment and Remuneration of Managerial Personnel), Rules, 2014 is not provided herewith as during the financial year under review, no employee of the Company including Whole-Time Director and CFO & Chairman and Managing Director was in receipt of remuneration in excess of the limits set out in the said rules.
- b. The information relating to remuneration of the Directors as required under the provisions of Section 197(12) of the Act is given in Note-30 below.

#### 30. PARTICULARS OF EMPLOYEES:

The information required under Section 197 of the Companies Act, 2013 read with rule 5(1) of the Companies (Appointment and Remuneration of Managerial Personnel) Rules, 2014 are given below:

a. The ratio of the remuneration of each director to the median remuneration of the employees of the Company for the financial year: Remuneration paid to Whole-Time Director and Chief Financial Officer of the Company is increased by 18.02% over previous year. Ratio to be median remuneration to the employees is 1: 4.00.

- b. The percentage increase in remuneration of each director, Chief Executive Officer, Chief Financial Officer, Company Secretary in the financial year: As mentioned above, an increase of 18.02% in remuneration paid to Whole-Time Director and CFO and an increase of 11.82% in remuneration paid to Company Secretary over the previous year.
- c. The percentage increase in the median salaries of employees in the financial year: 11.82%.
- d. The number of permanent employees on the rolls of the Company: There are 4 (four) permanent employees on the roll of the Company.
- e. Average percentile increase already made in the salaries of the employee other than the managerial personnel in the last financial year and its comparison with the percentile increase in the managerial remuneration and justification thereof and point out if there are any exceptional circumstances for increase in the managerial remuneration: The average annual increase was around 14%.
- f. The Company affirms remuneration is as per the remuneration policy of the Company.

There is no employee covered under Section 197(12) of the Companies Act, 2013 read with Rule 5(2) of the Companies (Appointment and Remuneration of Managerial Personnel) Rules, 2014. However, statement containing the names of top ten employees will be made available on request sent to the Company on email ID: direct1@tamboliindustries.com.

#### 31. SECRETARIAL AUDIT REPORT:

Pursuant to the provisions of Section 204 of the Companies Act, 2013 read with Rule 9 of the Companies (Appointment and Remuneration of Managerial Personnel) Rules, 2014, the Board on the recommendations of the Audit Committee, has appointed Mr. Ashish Shah, Practicing Company Secretary, to conduct the Secretarial Audit of the Company for the financial year ended 31st March, 2024. The Secretarial Audit Report issued by Mr. Ashish Shah, Practicing Company Secretary, in form MR-3 is enclosed and forms a part of this report.

#### **Comment of Secretarial Audit Report:**

There is no adverse comment in the Secretarial Auditors' report which requires any further explanation under Section 134 of the Companies Act, 2013.

#### 32. CASH FLOW STATEMENT:

As required under Regulation 34 of SEBI (Listing Obligations and Disclosure Requirements), Regulations 2015 with the Stock Exchanges, the Cash Flow Statement is attached to the Balance Sheet.

#### 33. AUDITORS:

At the 14<sup>th</sup> Annual General Meeting (AGM), the members appointed M/s P A R K & Co., Chartered Accountants, as Statutory Auditors of the Company, for a period of 5 years till the conclusion of 19<sup>th</sup> AGM. M/s P A R K & Co., Chartered Accountants, will continue to act as auditors of the Company till financial year 2026-27.

#### Comment on Auditors' Report:

There is no adverse comment in the Auditors' Report which requires any further explanation under Section 134 of the Companies Act, 2013.

#### 34. MAINTENANCE OF COST RECORDS AS SPECIFIED BY THE CENTRAL GOVERNMENT UNDER SUB-SECTION (1) OF SECTION 148 OF THE COMPANIES ACT, 2013 AND STATUS OF THE SAME:

The provisions regarding maintenance of cost records as specified by the Central Government under sub-section (1) of Section 148 of the Companies Act, 2013 are not applicable to the Company.

## 35. PREVENTION OF SEXUAL HARASSMENT AT WORKPLACE:

The Company has zero tolerance towards sexual harassment at the workplace and has adopted a policy on prevention, prohibition and redressal of sexual harassment at workplace in line with the provisions of the Sexual Harassment of Women at Workplace (Prevention, Prohibition and Redressal) Act, 2013 and the Rules thereunder. As required under law, an Internal Complaints Committee (ICC) has been constituted for reporting and conducting inquiry into the complaints made by the victim on the harassment at the work place. During the year under review, there were no complaints pertaining to sexual harassment.

The policy on Sexual Harassment at Workplace is placed on the Company's website.

# 36. DETAILS IN RESPECT OF FRAUDS REPORTED BY AUDITORS UNDER SUBSECTION (12) OF SECTION 143 OTHER THAN THOSE WHICH ARE REPORTABLE TO THE CENTRAL GOVERNMENT:

No frauds have been noticed or reported during the year under audit report which is reportable to the Central Government.

#### Registered Office:

Mahavir Palace, 8-A, Kalubha Road, Bhavnagar, Gujarat 364002

**Dated:** May 28, 2024 **Place:** Bhavnagar

# 37. THE DETAILS OF APPLICATION MADE OR ANY PROCEEDING PENDING UNDER THE INSOLVENCY AND BANKRUPTCY CODE, 2016 (31 OF 2016) DURING THE FINANCIAL YEAR:

During the year under review, the Company has not made any application before the National Company Law Tribunal under Insolvency and Bankruptcy Code, 2016 for recovery of outstanding loans against customer and there is no pending proceeding against the Company under Insolvency and Bankruptcy Code, 2016.

# 38. THE DETAILS OF DIFFERENCE BETWEEN AMOUNT OF THE VALUATION DONE AT THE TIME OF ONE TIME SETTLEMENT AND THE VALUATION DONE WHILE TAKING LOAN FROM THE BANKS OR FINANCIAL INSTITUTIONS ALONG WITH THE REASONS THEREOF DURING THE FINANCIAL YEAR:

It is not applicable to the Company during the financial year.

## 39. COMPLIANCE WITH SECRETARIAL STANDARDS:

The Company has devised proper systems to ensure compliance with the provisions of all applicable Secretarial Standards issued by the Institute of Company Secretaries of India and that such systems are adequate and operating effectively.

#### **40. ACKNOWLEDGEMENT:**

The Directors wish to place on record and acknowledge their appreciation and gratitude for the continued co-operation and support received from the Central Government, the State Government of Gujarat, Regulatory Bodies, participating Financial Institutions/Banks and its Clients, employees and consultants. Your Directors further thank the fraternity of Members/Shareholders for their continued confidence reposed in the management of the Company.

BY ORDER OF THE BOARD OF DIRECTORS

Vaibhav B. Tamboli Chairman, CEO & Managing Director DIN: 00146081



#### **FORM AOC-1**

(Pursuant to first proviso to sub-section (3) of Section 129 read with rule 5 of Companies (Accounts) Rules, 2014)

Statement containing salient features of the financial statement of subsidiaries/associate companies/joint ventures

#### Part "A" Subsidiaries

			•
1	Sr. No.	:	1
2	Name of the Subsidiary	:	TAMBOLI CASTINGS LIMITED
3	Reporting period for the subsidiary concerned, if different from the holding Company's reporting period	:	31.03.2024
4	Reporting currency and Exchange rate as on the last date of the relevant Financial year in the case of foreign subsidiaries	:	Not Applicable
5	Share Capital	:	₹ 290.00 Lacs
6	Other Equity		₹ 9517.54 Lacs
7	Total Assets	:	₹ 11351.32 Lacs
8	Total Liabilities	:	₹ 1543.78 Lacs
9	Investments	:	₹ 3707.25 Lacs
10	Turnover	:	₹ 7511.10 Lacs
11	Profit before Taxation	:	₹ 1111.43 Lacs
12	Provision for Taxation	:	₹ 290.58 Lacs
13	Profit after Taxation	:	₹ 820.85 Lacs
14	Proposed Dividend	:	₹ 127.60 Lacs
15	% of shareholding	:	100%

#### Notes:

- 1 Names of subsidiaries which are yet to commence operation: NIL
- 2 Names of subsidiaries which have been liquidated or sold during the year: NIL

#### Part "B" Associates and Joint Ventures

The Company does not have any associates and joint ventures, hence information in respect of associates and joint ventures are not provided.

FOR AND ON BEHALF OF THE BOARD

Vaibhav B. TamboliAnand B. ShahDIRECTORDIRECTORDIN: 00146081DIN: 00509866

V.H. Pathak - CFO
Whole-Time Director
DIN: 09391337

P.D. Jasani - CS
PAN: ASJPJ1047M
Mem. No. 39137

#### **FORM AOC-1**

(Pursuant to first proviso to sub-section (3) of Section 129 read with rule 5 of Companies (Accounts) Rules, 2014)

Strategic Review

Statement containing salient features of the financial statement of subsidiaries/associate companies/joint ventures

#### Part "A" Step-down Subsidiaries

1	Sr. No.	:	1
2	Name of the Subsidiary	:	TAMBOLI METALTECH PRIVATE LIMITED (formerly TAMBOLI OSBORN METALTECH PRIVATE LIMITED)
3	Reporting period for the subsidiary concerned, if different from the holding Company's reporting period	:	31.03.2024
4	Reporting currency and Exchange rate as on the last date of the relevant Financial year in the case of foreign subsidiaries	:	Not Applicable
5	Share Capital	:	₹ 995.00 Lacs
6	Other Equity	:	₹ (417.09) Lacs
7	Total Assets	:	₹ 578.27 Lacs
8	Total Liabilities	:	₹ 0.42 Lacs
9	Investments	:	-
10	Turnover	:	₹ 0.65 Lacs
11	Profit before Taxation	:	₹ (82.30) Lacs
12	Provision for Taxation	:	-
13	Profit after Taxation	:	-
14	Proposed Dividend	:	-
15	% of shareholding	:	100%

#### Notes:

- 1 Names of subsidiaries which are yet to commence operation: NIL
- 2 Names of subsidiaries which have been liquidated or sold during the year: NIL

#### Part "B" Associates and Joint Ventures

The Company does not have any associates and joint ventures, hence information in respect of associates and joint ventures are not provided.

FOR AND ON BEHALF OF THE BOARD

Vaibhav B. TamboliAnand B. ShahDIRECTORDIRECTORDIN: 00146081DIN: 00509866

V.H. Pathak - CFO
Whole-Time Director
DIN: 09391337

P.D. Jasani - CS
PAN: ASJPJ1047M
Mem. No. 39137



(Pursuant to first proviso to sub-section (3) of Section 129 read with rule 5 of Companies (Accounts) Rules, 2014)

Statement containing salient features of the financial statement of subsidiaries/associate companies/joint ventures

#### Part "A" Step-down Subsidiaries

1	Sr. No.	:	1
2	Name of the Subsidiary	:	TAMBOLI PROFILES PRIVATE LIMITED
3	Reporting period for the subsidiary concerned, if different from the holding Company's reporting period	:	31.03.2024
4	Reporting currency and Exchange rate as on the last date of the relevant Financial year in the case of foreign subsidiaries	:	Not Applicable
5	Share Capital	:	₹ 356.00 Lacs
6	Other Equity		₹ (167.61) Lacs
7	Total Assets		₹ 188.77 Lacs
8	Total Liabilities	:	₹ 0.34 Lacs
9	Investments	:	-
10	Turnover	:	₹1.40 Lacs
11	Profit before Taxation	:	₹ (7.98) Lacs
12	Provision for Taxation	:	-
13	Profit after Taxation	:	-
14	Proposed Dividend	:	-
15	% of shareholding	:	100%

#### Notes:

- 1 Names of subsidiaries which are yet to commence operation: NIL
- 2 Names of subsidiaries which have been liquidated or sold during the year: NIL

#### Part "B" Associates and Joint Ventures

The Company does not have any associates and joint ventures, hence information in respect of associates and joint ventures are not provided.

FOR AND ON BEHALF OF THE BOARD

Vaibhav B. TamboliAnand B. ShahDIRECTORDIRECTORDIN: 00146081DIN: 00509866

V.H. Pathak - CFO
Whole-Time Director
DIN: 09391337

V.H. Pathak - CFO
P.D. Jasani - CS
PAN: ASJPJ1047M
Mem. No. 39137

## Annexure-II

#### NOMINATION AND REMUNERATION POLICY

#### I. Preamble

This Nomination and Remuneration Policy is being formulated in compliance with Section 178 of the Companies Act, 2013 read along with the applicable rules thereto and SEBI (Listing Obligations and Disclosure Requirements) Regulations, 2015, as amended from time to time. This policy on nomination and remuneration of Directors, Key Managerial Personnel and Senior Management has been formulated by the Nomination and Remuneration Committee (NRC or the Committee) and has been approved by the Board of Directors.

#### II. Objective

The objective of the policy is to ensure that;

- the level and composition of remuneration is reasonable and sufficient to attract, retain and motivate directors of the quality required to run the Company successfully;
- relationship of remuneration to performance is clear and meets appropriate performance benchmarks; and
- remuneration to directors, key managerial personnel and senior management involves a balance between fixed and incentive pay reflecting short and long-term performance objectives appropriate to the working of the Company and its goals.

#### **III. Definitions**

- (a) "Board" means Board of Directors of the Company.
- (b) "Company" means "Tamboli Industries Limited" (formerly Tamboli Capital Limited).
- (c) "Independent Director" means a director referred to in Section 149 (6) of the Companies Act, 2013.
- (d) "Key Managerial Personnel" (KMP) means:
  - (i) Chief Executive Officer or the Managing Director or the Manager or Director;
  - (ii) Company Secretary;
  - (iii) Whole-Time Director;
  - (iv) Chief Financial Officer; and
  - (v) Such other officer as may be prescribed.
- (e) "Nomination and Remuneration Committee" shall mean a Committee of Board of Directors of the Company, constituted in accordance with the provisions of Section 178 of the

- Companies Act, 2013 and SEBI (Listing Obligations and Disclosure Requirements) Regulations, 2015,
- (f) "Policy or This Policy" means, "Nomination and Remuneration Policy."
- (g) "Remuneration" means any money or its equivalent given or passed to any person for services rendered by him and includes perquisites as defined under the Income-tax Act, 1961.
- (h) "Senior Management" means personnel of the Company who are members of its core management team excluding Board of Directors. This would include all members of management one level below the Executive Directors, including all the functional heads.

#### IV. Interpretation

Terms that have not been defined in this Policy shall have the same meaning assigned to them in the Companies Act, 2013, and any other SEBI Regulation(s) as amended from time to time.

#### V. Role of the Committee

- (a) To formulate criteria for determining qualifications, positive attributes and independence of a Director.
- (b) To formulate criteria for evaluation of Independent Directors and the Board.
- (c) To identify persons who are qualified to become Directors and who may be appointed in Senior Management in accordance with the criteria laid down in this policy.
- (d) To carry out evaluation of Director's performance.
- (e) To recommend to the Board the appointment and removal of Directors and Senior Management.
- (f) To recommend to the Board policy relating to remuneration for Directors, Key Managerial Personnel and Senior Management.
- (g) To devise a policy on Board diversity, composition, size.
- (h) To ensure that level and composition of remuneration is reasonable and sufficient, relationship of remuneration to performance is clear and meets appropriate performance benchmarks.
- (i) To carry out any other function as is mandated by the Board from time to time and/or enforced by any statutory notification, amendment or modification, as may be applicable.

(j) To perform such other functions as may be necessary or appropriate for the performance of its duties.

## VI. Constitution, Chairmanship, Quorum and Meeting

- (a) The Committee shall comprise of three (3) or more Non-Executive Directors out of which not less than one half shall be Independent.
- (b) The Board shall reconstitute the Committee as and when required to comply with the provisions of the Companies Act, 2013 and other applicable statutory requirements.
- (c) Term of the Committee shall be continued unless terminated by the Board of Directors.
- (d) Minimum two (2) members shall constitute a quorum for the Committee meeting.
- (e) The Chairperson of the Company (whether Executive or Non-Executive) may be appointed as a member of the Committee but shall not Chair the Committee.
- (f) In the absence of the Chairman, the members of the Committee present at the meeting shall choose one amongst them to act as Chairman.
- (g) The Chairman of the Nomination and Remuneration Committee should be present at the Annual General Meeting or may nominate some other member to answer the shareholders' queries.
- (h) The meeting of the Committee shall be held at such regular intervals as may be required.
- (i) The Committee may invite such executives, as it considers appropriate, to be present at the meetings of the Committee.
- (j) Matters arising for determination at Committee meetings shall be decided by a majority of votes of Members present and voting and any such decision shall for all purposes be deemed a decision of the Committee.
- (k) In the case of equality of votes, the Chairman of the meeting will have a casting vote.

## VII. Appointment and Removal of Director, KMP and Senior Management

#### 1. Appointment criteria and qualifications:

- (a) The Committee shall identify and ascertain the integrity, qualification, expertise and experience of the person for appointment as Director, KMP or at Senior Management level and recommend to the Board his/her appointment.
- (b) A person should possess adequate qualification, expertise and experience for the position he/she is considered for appointment. The Committee

- has discretion to decide whether qualification, expertise and experience possessed by a person are sufficient/satisfactory for the concerned position.
- (c) The Company shall not appoint or continue the employment of any person as Managing Director/ Whole-Time Director/Manager who has attained the age of seventy years. Provided that the term of the person holding this position may be extended beyond the age of seventy years with the approval of shareholders by passing a special resolution.

#### 2. Term/Tenure:

#### (a) Managing Director/Whole-Time Director/ Manager (Managerial Person):

The Company shall appoint or re-appoint any person as its Managerial Person for a term not exceeding five years at a time. No re-appointment shall be made earlier than one year before the expiry of such term.

#### (b) Independent Director:

- (i) An Independent Director shall hold office for a term up to five consecutive years on the Board of the Company and will be eligible for reappointment on passing of a special resolution by the Company and disclosure of such appointment in the Board's report.
- (ii) No Independent Director shall hold office for more than two consecutive terms, but such Independent Director shall be eligible for appointment after expiry of three years of ceasing to become an Independent Director. Provided that an Independent Director shall not, during the said period of three years, be appointed in or be associated with the Company in any other capacity, either directly or indirectly.
- (iii) At the time of appointment of Independent Director it should be ensured that number of Boards on which such Independent Director serves is restricted to seven listed companies as an Independent Director and three listed companies as an Independent Director in case such person is serving as a Whole-Time Director of a listed Company or such other number as may be prescribed under the Act.

#### 3. Evaluation:

The Committee shall carry out evaluation of performance of Director, KMP and Senior Management Personnel yearly or at such intervals as may be considered necessary.

#### 4. Removal:

The Committee may recommend, to the Board with reasons recorded in writing, removal of a Director, KMP or Senior Management Personnel subject to the provisions and compliance of the Companies Act, 2013, rules and regulations and the policy of the Company.

#### 5. Retirement:

The Director, KMP and Senior Management shall retire as per the applicable provisions of the Companies Act, 2013 and the prevailing policy of the Company. The Board will have the discretion to retain the Director, KMP, Senior Management in the same position/remuneration or otherwise even after attaining the retirement age, for the benefit of the Company.

## VIII. Provisions Relating to Remuneration of Managerial Person, KMP and Senior Management

#### 1. Remuneration to Managing Director/Whole-Time Director:

- (a) The Remuneration/Commission etc. to be paid to Managing Director/Whole-Time Director, etc. shall be governed as per provisions of the Companies Act, 2013 and rules made there under or any other enactment for the time being in force and the approvals obtained from the Members of the Company
- (b) The Nomination and Remuneration Committee shall make such recommendations to the Board of Directors, as it may consider appropriate with regard to remuneration to Managing Director/ Whole-Time Director.

## 2. Remuneration to Non-Executive/Independent Directors:

- (a) The Non-Executive/Independent Directors may receive sitting fees and such other remuneration as permissible under the provisions of Companies Act, 2013. The amount of sitting fees shall be such as may be recommended by the Nomination and Remuneration Committee and approved by the Board of Directors.
- (b) All the remuneration of the Non-Executive/ Independent Directors (excluding remuneration for attending meetings as prescribed under Section 197 (5) of the Companies Act, 2013) shall be subject to ceiling/limits as provided under Companies Act, 2013 and rules made there under or any other enactment for the time being in force. The amount of such remuneration shall be such as may be recommended by the Nomination and Remuneration Committee and approved by the Board of Directors or shareholders, as the case may be.
- (c) An Independent Director shall not be entitled to any Stock Options of the Company.
- (d) Any remuneration paid to Non-Executive/ Independent Directors for services rendered which are professional in nature shall not be considered as part of the remuneration for the

purposes of clause (b) above if the following conditions are satisfied:

- (i) The Services are rendered by such Director in his capacity as the professional; and
- ii) In the opinion of the Board/Committee, the director possesses the requisite qualification for the practice of that profession.

## 3. Remuneration to Key Managerial Personnel and Senior Management:

- (a) The remuneration to Key Managerial Personnel and Senior Management shall consist of fixed pay and incentive pay, in compliance with the provisions of the Companies Act, 2013 and in accordance with the Company's Policy.
- (b) The Fixed pay shall include monthly remuneration, employer's contribution to Provident Fund, contribution to pension fund, pension schemes, etc. as decided from to time.
- (c) The Incentive pay shall be decided based on the balance between performance of the Company and performance of the Key Managerial Personnel and Senior Management, to be decided annually or at such intervals as may be considered appropriate.

#### IX. Implementation

- (a) The Committee may issue guidelines, procedures, formats, reporting mechanism and manuals in supplement and for better implementation of this policy as considered appropriate.
- (b) The Committee may delegate any of its powers to one or more of its members as deem fit.

#### X. Deviations from this Policy

Deviations on elements of this policy in extraordinary circumstances, when deemed necessary in the interests of the Company, will be made if there are specific reasons to do so and the Board shall have such authority to approve such deviations.

#### XI. Amendments to the Policy

The Board of Directors on its own and/or as per the recommendations of Nomination and Remuneration Committee can amend this Policy, as and when deemed fit. In case of any amendment(s), clarification(s), circular(s) etc. issued by the relevant authorities, not being consistent with the provisions laid down under this Policy, then such amendment(s), clarification(s), circular(s) etc. shall prevail upon the provisions hereunder and this Policy shall stand amended accordingly from the effective date as laid down under such amendment(s), clarification(s), circular(s) etc.



#### **FORM AOC-2**

Pursuant to clause (h) of sub-section (3) of Section 134 of the Act and Rule 8(2) of the Companies (Accounts) Rules, 2014

Form for disclosure of particulars of contracts/arrangements entered into by the Company with related parties referred to in sub-section (1) of Section 188 of the Companies Act, 2013 including certain arm's length transactions under third proviso thereto:

#### 1. Details of contracts of arrangements or transactions not at arm's length basis:

Name of Related Party	Nature of Relationship	Nature of Contracts/ Agreements/ Transactions	Duration of Contracts/ Agreements/ Transactions	Salient terms of Contracts/ Agreements/ Transactions	Justification of entering	Date of Approval by Board	Amount paid in advance	Date of which Special Resolution was passed in general meeting u/s 188
-----------------------------	---------------------------	--	--	---	------------------------------	---------------------------------	------------------------------	--

**NOT APPLICABLE** 

#### 2. Details of material contracts or arrangement or transactions at arm's length basis:

Name of Related Party	Nature of Relationship	Nature of Contracts/ Agreements/ Transactions	Duration of Contracts/ Agreements/ Transactions	Salient terms of Contracts/ Agreements/ Transactions	Transaction Value	Date of Approval by Board	Amount paid in advance
Tamboli Castings Ltd.	Subsidiary Company	Business Support Services provided	April 2023 to March 2024	At market rate	43,00,000	Not Applicable	Not Applicable
Tamboli Travels and Tours (a division of Mebhav Investment Pvt. Ltd.)	Company in which common Director	Purchase of Air ticket/Rail ticket/ Hotel charges etc.	April 2023 to March 2024	At market rate	14,72	07.02.2023	Nil
Bipin F. Tamboli	Relative of Director	Mentor Fees	April 2023 to March 2024	At market rate	18,00,000		Nil
Vaibhav B. Tamboli	Chairman, CEO and Managing Director	Reimbursement of Expenses	April 2023 to March 2024	At market rate	20,29,600	Not Applicable	Nil

Registered Office:

Mahavir Palace, 8-A, Kalubha Road, Bhavnagar, Gujarat - 364002

Dated: May 28, 2024 Place: Bhavnagar BY ORDER OF THE BOARD OF DIRECTORS

Vaibhav B. Tamboli Chairman, CEO & Managing Director DIN: 00146081

## Secretarial Audit Report

#### FORM MR-3

#### For the financial year ended 31st March, 2024

[Pursuant to Section 204(1) of the Companies Act, 2013 and rule no. 9 of the Companies (Appointment and Remuneration of Managerial Personnel) Rules, 2014]

To, The Members.

#### Tamboli Industries Limited

(formerly known as Tamboli Capital Limited)

We have conducted the secretarial audit of the compliance of applicable statutory provisions and the adherence to good corporate practices by Tamboli Industries Limited (formerly known as Tamboli Capital Limited) (hereinafter called the "Company"). Secretarial Audit was conducted in a manner that provided us a reasonable basis for evaluating the corporate conducts/statutory compliances and expressing my opinion thereon.

Based on our verification of the books, papers, minute books, forms and returns filed and other records maintained by the Company and also the information provided by the Company, its officers, agents and authorized representatives during the conduct of secretarial audit, we hereby report that in our opinion, the Company, during the audit period covering the financial year ended on 31st March, 2024 complied with the statutory provisions listed hereunder and also that the Company has proper Board-processes and compliance-mechanism in place to the extent, in the manner and subject to the reporting made hereinafter:

We have examined the books, papers, minute books, forms and returns filed and other records maintained by the Company for the financial year ended on 31st March, 2024 and verified the provisions of the following acts and regulations and also their applicability as far as the Company is concerned during the period under audit:

- (i) The Companies Act, 2013 (the Act) and the rules made thereunder;
- (ii) The Securities Contracts (Regulation) Act, 1956 ("SCRA") and the rules made thereunder;
- (iii) The Depositories Act, 1996 and the Regulations and Bye-laws framed thereunder;
- (iv) The Foreign Exchange Management Act, 1999 and the rules and regulations made thereunder to the extent of Foreign Direct Investment, Overseas Direct Investment and External Commercial Borrowings to the extent of their applicability to the Company;

- (v) The following Regulations and Guidelines prescribed under the Securities and Exchange Board of India Act, 1992 ('SEBI Act'):
  - (a) The Securities and Exchange Board of India (Substantial Acquisition of Shares and Takeovers) Regulations, 2011;
  - (b) The Securities and Exchange Board of India (Prohibition of Insider Trading) Regulation, 2015;
  - (c) The Securities and Exchange Board of India (Issue of Capital and Disclosure Requirements) Regulations, 2018;
  - (d) The Securities and Exchange Board of India (Registrar to an Issue and Share Transfer Agents) Regulations, 1993 regarding the Companies Act and dealing with clients.

We have also examined compliance with applicable clauses of the following:

- Secretarial Standards issued by the Institute of Company Secretaries of India;
- 2. Provisions of SEBI (Listing Obligations and Disclosure Requirements) Regulations, 2015.

During the period under review the Company has complied with the provisions of the Act, Rules, Regulations, Guidelines, Standards, etc. mentioned above.

#### We further report that

- The Board of Directors of the Company is duly constituted with proper balance of Executive Director, Non-Executive Directors and Independent Directors. No changes in the composition of the Board of Director took place during the period under review.
- II) Adequate notice is given to all directors to schedule the Board Meetings, agenda and detailed notes on agenda were sent at least seven days in advance, and a system exists for seeking and obtaining further information and clarifications on the agenda items before the meeting and for meaningful participation at the meeting.

III) All decisions at Board Meetings & Committee Meetings are carried out unanimously as recorded in the minutes of the meetings of the Board of Directors or the Committees of the Board, as the case may be.

We further report that there are adequate systems and processes in the Company commensurate with the size and operations of the Company to monitor and ensure compliance with applicable laws, rules, regulations and guidelines.

We further report that during the audit period there are no specific events/actions having a major bearing on the Company's affairs in pursuance of the above referred laws, rules, regulations, guidelines, standards, etc. referred to above.

For, Ashish Shah & Associates

Ashish Shah

Company Secretary in practice FCS No. 5974 C P No.: 4178

UDIN: F005974F000465334

Place: Ahmedabad Date: May 28, 2024

This report is to be read with our letter of even date which is annexed as **Annexure - A** and forms an integral part of this report.

#### **ANNEXURE-A**

To. The Members, Tamboli Industries Limited (formerly Tamboli Capital Limited)

#### Our report of even date is to be read along with this letter.

- Maintenance of Secretarial record is the responsibility of the management of the Company. Our responsibility is to express an opinion on these secretarial records based on our audit.
- We have followed the audit practices and process as were appropriate to obtain reasonable assurance about the correctness of the contents of the Secretarial records. The verification was done on test basis to ensure that correct facts are reflected in Secretarial records. We believe that the process and practices, we followed provide a reasonable basis for our opinion.
- We have not verified the correctness and appropriateness of financial records and Books of Accounts of the Company.
- Wherever required, we have obtained the Management representation about the Compliance of laws, rules and regulations and happening of events, etc.
- The Compliance of the provisions of Corporate and other applicable laws, rules, regulations, standards is the responsibility of management. Our examination was limited to the verification of procedure on test basis.
- The Secretarial Audit report is neither an assurance as to the future viability of the Company nor of the efficacy or effectiveness with which the management has conducted the affairs of the Company.

For, Ashish Shah & Associates

**Ashish Shah** 

Company Secretary in practice FCS No. 5974 C P No.: 4178 UDIN: F005974F000465334

Place: Ahmedabad Date: May 28, 2024



To The Board of Directors

- (a) We have reviewed the attached financial statements and the cash flow statement for the year ended on March 31, 2024 and to the best of our knowledge and belief, we certify that:
  - (i) these statements do not contain any materially un-true statement or omit any material fact or contain statements that might be misleading;
  - (ii) these statements together present a true and fair value of the Company's affairs and are in compliance with existing accounting standards, applicable laws and regulations.
- (b) There are, to the best of our knowledge and belief, no transactions entered into by the Company during the quarter which are fraudulent, illegal or violative of the Company's code of conduct.
- (c) We accept responsibility for establishing and maintaining internal controls over financial reporting and that we have evaluated the effectiveness of internal control systems of the Company over financial reporting and we have disclosed to the auditors and the Audit Committee, deficiencies in the design or operation of such internal controls over financial reporting, if any, of which we are aware and the steps we have taken, propose to take, to rectify these deficiencies. In our opinion, there are adequate internal controls over financial reporting.
- (d) We have indicated to the auditors and the Audit Committee that there are:
  - (i) no significant changes in internal control over financial reporting during the guarter;
  - (ii) no significant changes in accounting policies during the quarter; and
  - (iii) no instances of fraud of which we have become aware and the involvement therein, if any, of the management or an employee having a significant role in the Company's internal control systems over financial reporting.

Vaibhav B. Tamboli
Place: Bhavnagar Chairman, CEO & Managing Director
Dated: May 28, 2024 DIN: 00146081

haging Director
DIN: 00146081

V.H. Pathak - CFO
Whole-Time Director
DIN: 09391337

## Declaration regarding affirmation of Code of Conduct

In accordance with Regulation 34(3) of SEBI (Listing Obligations and Disclosure Requirements) Regulations, 2015, Code of Conduct as approved by the Board of Directors of the Company had been displayed at the Company's website www.tamboliindustries.com. All the members of the Board and management personnel affirmed compliance with the Code for the year ending March 31, 2024.

Vaibhav B. Tamboli

Chairman, CEO & Managing Director DIN: 00146081







<b>6</b> +	
<b>4 2 3 3 3 3 3 3 3 3 3 3</b>	
Independent Auditors' Report	58
Standalone Financial Statements	67
Independent Auditors' Report	86
Consolidated Financial Statements	92

## Independent Auditors' Report

The Members of

TAMBOLI INDUSTRIES LIMITED (formerly known as TAMBOLI CAPITAL LIMITED)

#### Report on the Audit of the Standalone Financial Statements

#### **OPINION**

We have audited the accompanying standalone financial statements of **Tamboli Industries Limited** ("the Company") (formerly known as "Tamboli Capital Limited") which comprise the balance sheet as at 31st March 2024, the statement of profit and loss including other comprehensive income, the statement of changes in equity and the statement of cash flows for the year then ended and notes to the financial statements, including a summary of the significant accounting policies and other explanatory information (hereinafter referred to as "the standalone financial statements").

In our opinion and to the best of our information and according to the explanations given to us, the aforesaid standalone financial statements give the information required by the Companies Act, 2013 ("the Act") in the manner so required and give a true and fair view in conformity with the Indian Accounting Standards prescribed under Section 133 of the Act read with the Companies (Indian Accounting Standards) Rules, 2015, as amended, ('Ind AS") and the other accounting principles generally accepted in India, of the state of affairs of the Company as at 31st March 2024 and of the profit including total comprehensive income, changes in equity and its cash flows for the year ended on that date.

#### **BASIS FOR OPINION**

We conducted our audit of the standalone financial statements in accordance with the Standards on Auditing (SAs) specified under Section 143(10) of the Act. Our responsibilities under those Standards are further described in the Auditor's Responsibilities for the Audit of the Standalone Financial Statements section of our report. We are independent of the Company in accordance with the Code of Ethics issued by the Institute of Chartered Accountants of India (ICAI) together with the ethical requirements that are relevant to our audit of the standalone financial statements under the provisions of the Act and the Rules made thereunder, and we have fulfilled our other ethical responsibilities in accordance with these requirements and the ICAI's Code of Ethics. We believe that the audit evidence we have obtained is sufficient and appropriate to provide a basis for our opinion on the standalone financial statements.

#### **KEY AUDIT MATTERS**

Key audit matters are those matters that, in our professional judgment were of most significance in our audit of the standalone financial statements of the current period. These matters were addressed

in the context of our audit of the standalone financial statements as a whole, and in our forming our opinion thereon, and we do not provide a separate opinion on these matters.

We have determined that there are no key audit matters to communicate in our report.

# INFORMATION OTHER THAN THE STANDALONE FINANCIAL STATEMENTS AND AUDITOR'S REPORT THEREON

The Company's Board of Directors is responsible for the preparation of the other information. The other information comprises the information included in the Board's Report including Annexures to Board's Report, Management Discussion and Analysis, Shareholder's Information, but does not include the standalone financial statements and auditor's report thereon.

Our opinion on the standalone financial statements does not cover the other information and we do not express any form of assurance conclusion thereon.

In connection with our audit of the standalone financial statements, our responsibility is to read the other information and, in doing so, consider whether the other information is materially inconsistent with the standalone financial statements or our knowledge obtained during the course of our audit or otherwise appears to be materially misstated. If, based on the work we have performed, we conclude that there is material misstatement of this other information, we are required to report that fact. We have nothing to report in this regard.

# MANAGEMENT'S RESPONSIBILITY FOR THE STANDALONE FINANCIAL STATEMENTS

The Company's Board of Directors is responsible for the matters stated in Section 134(5) of the Act with respect to the preparation of these standalone financial statements that give a true and fair view of the financial position, financial performance including other comprehensive income, changes in equity and cash flows of the Company in accordance with the Ind AS and accounting principles generally accepted in India. This responsibility also includes maintenance of adequate accounting records in accordance with the provisions of the Act for safeguarding of the assets of the Company and for preventing and detecting frauds and other irregularities; selection and application of appropriate accounting policies; making judgments and estimates that are reasonable and prudent;

and design, implementation and maintenance of adequate internal financial controls, that were operating effectively for ensuring the accuracy and completeness of the accounting records, relevant to the preparation and presentation of the standalone financial statements that give a true and fair view and are free from material misstatement, whether due to fraud or error.

In preparing the standalone financial statements, management is responsible for assessing the Company's ability to continue as a going concern, disclosing, as applicable, matters related to going concerns and using the going concern basis of accounting unless management either intends to liquidate the Company or to cease operations, or has no realistic alternative but to do so.

The Board of Directors is also responsible for overseeing the Company's financial reporting process.

# AUDITORS' RESPONSIBILITY FOR THE AUDIT OF THE STANDALONE FINANCIAL STATEMENTS

Our objectives are to obtain reasonable assurance about whether the standalone financial statements as a whole are free from material misstatement, whether due to fraud or error, and to issue an auditor's report that includes our opinion. Reasonable assurance is high level of assurance, but is not a guarantee that audit conducted in accordance with SAs will always detect a material misstatement when it exists. Misstatements can arise from fraud or error and are considered material if, individually or in the aggregate, they could reasonably be expected to influence the economic decisions of users taken on the basis of these standalone financial statements.

As part of an audit in accordance with SAs, we exercise professional judgment and maintain professional skepticism throughout the audit. We also:

- Identify and assess the risks of material misstatements of the standalone financial statements, whether due to fraud or error, design and perform audit procedures responsive to those risks, and obtain audit evidence that is sufficient and appropriate to provide a basis for our opinion. The risk of not detecting a material misstatement resulting from fraud is higher than for one resulting from error, as fraud may involve collusion, forgery, intentional omissions, misrepresentations, or the override of the internal control.
- Obtain an understanding of internal financial controls relevant to the audit in order to design audit procedures that are appropriate in the circumstances. Under Section 143(3)(i) of the Act, we are also responsible for expressing our opinion on whether the Company has adequate internal financial controls system in place and the operating effectiveness of such controls.

- Evaluate the appropriateness of accounting policies used and the reasonableness of accounting estimates and related disclosures made by management.
  - Conclude on the appropriateness management's use of the going concern basis of accounting and, based on the audit evidence obtained, whether a material uncertainty exists related to events or conditions that may cast significant doubt on the Company's ability to continue as going concern. If we conclude that a material uncertainty exists, we are required to draw attention in our auditor's report to the related disclosures in the standalone financial statements or, if such disclosures are inadequate. to modify our opinion. Our conclusions are based on the audit evidence obtained up to the date of our auditor's report. However, future events or conditions may cause the Company to cease to continue as a going concern.
- Evaluate the overall presentation, structure and content of the standalone financial statements, including the disclosure, and whether the standalone financial statements represent the underlying transactions and events in a manner that achieves fair presentation.

We communicate with those charged with governance regarding, among other matters, the planned scope and timing of the audit and significant audit findings, including any significant deficiencies in internal control that we identify during our audit.

We also provide those charged with governance with a statement that we have complied with relevant ethical requirements regarding independence, and to communicate with them all relationships and other matters that may reasonably be thought to bear on our independence, and where applicable, related safeguards.

## REPORT ON OTHER LEGAL AND REGULATORY REQUIREMENTS

- As required by the Companies (Auditor's Report) Order, 2020 ("the Order") issued by the Central Government of India terms of sub-section (11) of Section 143 of the Act, we give in the **Annexure - A**, a statement on the matters specified in clause 3 and 4 of the Order, to the extent applicable.
- 2. As required by Section 143(3) of the Act, we report that:
  - (a) We have sought and obtained all the information and explanations which to the best of our knowledge and belief were necessary for the purpose of our audit;

- (b) In our opinion, proper books of account as required by law have been kept by the Company so far as it appears from our examination of those books;
- (c) The balance sheet, the statement of profit and loss including other comprehensive income, statement of changes in equity and the cash flow statement dealt with by this Report are in agreement with the books of account;
- (d) In our opinion, the aforesaid standalone financial statements comply with the Accounting Standards specified under Section 133 of the Act, read with the Companies (Indian Accounting Standards) Rules, 2015;
- (e) On the basis of written representations received from the directors as on 31<sup>st</sup> March 2024, and taken on record by the Board of Directors, none of the directors is disqualified as on 31<sup>st</sup> March 2024, from being appointed as a director in terms Section 164(2) of the Act;
- (f) With respect to the adequacy of internal financial controls over financial reporting of the Company and operating effectiveness of such controls, our separate report in Annexure - B may be referred;
- (g) Inouropinion and to the best of our information and according to the explanations given to us, remuneration paid by the Company to its directors during the year is in accordance with the provisions of Section 197 read with schedule V of the Act;
- (h) With respect to the other matters to be included in the Auditor's Report in accordance with Rule 11 of the Companies (Audit and Auditors) Rules, 2014, in our opinion and to the best of our information and according to the explanation given to us:
  - i. The Company does not have any pending litigations which would impact its financial position;
  - ii. The Company did not have any longterm contracts including derivatives contracts for which there were any material foreseeable losses:

- iii. There has been no delay in transferring the amounts, required to be transferred, to the Investor Education and Protection Fund by the Company;
- The Management has represented iν that, to the best of its knowledge and belief, as disclosed in the note no. 29(i) to the accounts, no funds have been advanced or loaned or invested (either from borrowed funds or share premium or any other sources or kind of funds) by the Company to or in any other person or entity, including foreign entities ("Intermediaries"), with the understanding, whether recorded in writing or otherwise, that the Intermediary shall, whether, directly or indirectly lend or invest in other persons or entities identified in any manner whatsoever by or on behalf of the Company ("Ultimate Beneficiaries") or provide guarantee, security or the like on behalf of the Ultimate Beneficiaries;
  - The Management has represented, that, to the best of its knowledge and belief, as disclosed in the note no. 29(j) to the accounts, no funds have been received by the Company from any person or entity, including foreign entities ("Funding Parties"), with the understanding, whether recorded in writing or otherwise, that the Company shall, whether, directly or indirectly, lend or invest in other persons or entities identified in any manner whatsoever by or on behalf of the Funding Party ("Ultimate Beneficiaries") or provide any guarantee, security or the like on behalf of the Ultimate Beneficiaries;
  - c. Based on such audit procedures that have been considered reasonable and appropriate in the circumstances, nothing has come to our notice that has caused us to believe that the representations under sub-clause (a) and (b) above, contain any material misstatement.

The dividend declared or paid during the year by the Company is in compliance with Section 123 of the Act;

Strategic Review

Based on our examination which included compliance test and test checks, the Company has used the accounting software for maintaining books of account which has a feature of recording audit trail (edit log) facility and the same has been operated throughout the year for all transactions recorded in the software. However, the audit trail generated by the software does not give all the required information. The management of the Company is under the process of taking necessary steps to implement a complete audit trail.

#### For PARK&COMPANY

Chartered Accountants FRN: 116825W

#### **ASHISH DAVE**

Partner Membership No. 170275 UDIN: 24170275BKGFEZ2940

## Annexure-A

#### To the Independent Auditors' Report

(Referred to in paragraph 1 under 'Report on Other Legal and Regulatory Requirements' Section of our report of even date)

On the basis of such checks as we considered appropriate and in terms of information and explanations given to us, we state that:

- 1. In respect of property, plant and equipment:
  - a. The Company has maintained proper records showing full particulars including quantitative details and situation of property, plant and equipment.

The Company does not have any intangible assets.

- b. The property, plant and equipment were physically verified by the management at reasonable intervals in a phased manner in accordance with a programme of physical verification. No material discrepancies were noticed on such verification.
- c. Since the Company does not have any immovable properties as on balance sheet date, the requirement to report under clause 3(i)(c) of the Order is not applicable.
- d. The Company has not revalued any of its property, plant and equipment during the year.
- e. There are no proceedings initiated or are pending against the Company for holding any benami property under the Benami Transactions (Prohibition) Act, 1988 as amended and Rules made thereunder.
- 2. In respect of inventories:
  - a. Since no inventories are held by the Company during the year, the requirement to report under clause 3(ii)(a) of the Order is not applicable.
  - b. The Company has not been sanctioned working capital limits in excess of ₹ 5 crore, in aggregate, at any point of time during the year, from banks or financial institutions on the basis of security of current assets and hence, the requirement to report under clause 3(ii)(b) of the Order is not applicable.

- In respect of investments, guarantees or securities provided or loans or advances in the nature of loans granted by the Company:
  - The Company has not provided any loans or advances in the nature of loans or stood guarantee or provided security to any other entity during the year. Hence, the requirement to report under clause 3(iii) of the Order are not applicable.
- The Company has complied with provisions of Section 185 and 186 of the Act in respect of loans, investments, guarantees and security, to the extent applicable.
- 5. The Company has not accepted any deposits from public or amounts which are deemed to be deposits within the meaning of sections 73 to 76 of the Act and rules made thereunder, to the extent applicable. Accordingly, the requirement to report on clause 3(v) of the Order is not applicable.
- The Central Government has not prescribed maintenance of the cost records under Section 148(1) of the Act.
- 7. In respect of statutory and other dues:
  - a. The Company has generally been regular in depositing undisputed statutory dues, including provident fund, employees state insurance, income tax, custom duty, cess, goods & service tax and other statutory dues, to the extent applicable, with the appropriate authorities during the year. There are no undisputed statutory dues outstanding for a period of more than six months from the date they became payable.
  - b. There are no amounts outstanding, which have not been deposited on account of dispute.
- 8. The Company has not surrendered or disclosed any transactions, previously unrecorded in the books of account, in the tax assessments under the Income Tax Act, 1961 as income during the year.

- 9. a. The Company has not defaulted in repayment of loans or other borrowings or in the payment of interest thereon to any lender.
  - b. The Company has not been declared willful defaulter by any bank or financial institution or government or any government authority.
  - c. The Company has not taken any term loan during the year hence, the requirement to report under clause 3(ix)(c) of the Order is not applicable.
  - d. On an overall examination of the financial statements of the Company, funds raised on short-term basis have, prima facie, not been used for long-term purposes by the Company.
  - e. On an overall examination of the financial statements of the Company, the Company has not taken any funds from any entity or person on account of or to meet the obligations of its subsidiaries or associates. The Company does not have any joint venture companies.
  - f. The Company has not raised any loans during the year. Hence, the requirement to report under clause 3(ix)(f) of the Order is not applicable.
- a. The Company has not raised any money during the year by way of initial public offer or further public offer (including debt instruments).
  - b. The Company has not made any preferential allotment or private placement of shares or fully/partly convertible debentures during the year and hence, the requirement to report under clause 3(x)(b) of the Order is not applicable.
- 11. a. No fraud by the Company or no fraud on the Company has been noticed or reported during the year.
  - b. No report under sub-section (12) of Section 143 of the Act has been filed in Form ADT-4 as prescribed under Rule 13 of the Companies (Audit and Auditors) Rules, 2014 with the Central Government, during the year and up to the date of this report.
  - c. The Company has not received any whistle blower complaint during the year and up to the date of this report.

- 12. The Company is not a Nidhi Company as per the provisions of the Act. The requirement to report under clause 3(xii) of the Order is, therefore, not applicable.
- 13. Transactions with the related parties are in compliance with Section 177 and 188 of the Act, wherever applicable and the details have been disclosed in the financial statements as required by the applicable accounting standards.
- a. The Company has an internal audit system commensurate with the size and nature of its business.
  - We have considered the internal audit reports of the Company issued till date for the period under audit.
- 15. The Company has not entered into any noncash transactions with its directors or persons connected with its directors during the year.
- 16. a. The Company is not required to be registered under Section 45-IA of the Reserve Bank of India Act, 1934.
  - b. The Company has not conducted any non-banking financial or housing finance activities without obtaining a valid certificate of registration (CoR) from the Reserve Bank of India as per the Reserve Bank of India Act, 1934.
  - c. The Company is not a Core Investment Company (CIC) as defined in the regulations made by the Reserve Bank of India.
  - d. There is no core investment Company within the Group (as defined in the Core Investment Companies (Reserve Bank) Directions, 2016) and accordingly the requirement to report under clause 3(xvi)(d) of the Order is not applicable.
- 17. The Company has not incurred cash losses in the current year and in the immediately preceding financial year.
- 18. There has been no resignation by the statutory auditors of the Company during the year.
- 19. According to the information and explanations given to us and on the basis of the financial ratios, ageing and expected dates of realisation of financial assets and payment of financial liabilities, other information accompanying the financial statements, our knowledge of the

Board of Directors and management plans and based on our examination of the evidence supporting the assumptions, nothing has come to our attention, which causes us to believe that any material uncertainty exists as on the date of the audit report that the Company is not capable of meeting its liabilities existing at the date of balance sheet as and when they fall due within a period of one year from the balance sheet date. We, however, state that this is not an assurance as to the future viability of the Company. We further state that our reporting is based on the facts up to the date of the audit report and we neither give any guarantee nor any assurance that all liabilities falling due within a period of one year from the balance sheet date, will get discharged by the Company as and when they fall due.

20. The Company is not covered under Section 135(1) of the Act with respect to the applicability of Corporate Social Responsibility. The requirement to report under clause (xx) of the Order is, therefore, not applicable.

For PARK & COMPANY
Chartered Accountants

FRN: 116825W

#### **ASHISH DAVE**

Partner Membership No. 170275 UDIN: 24170275BKGFEZ2940

### **Annexure-B**

#### To the Independent Auditors' Report

(Referred to in paragraph 2(f) under 'Report on Other Legal and Regulatory Requirements' section of our report of even date)

We have audited the internal financial controls over financial reporting of **Tamboli Industries Limited** ("the Company") (formerly known as "Tamboli Capital Limited") as of 31st March, 2024 in conjunction with our audit of the standalone financial statements of the Company for the year ended on that date.

## MANAGEMENT'S RESPONSIBILITY FOR INTERNAL FINANCIAL CONTROLS

The Company's management is responsible for establishing and maintaining internal financial controls based on the internal control over financial reporting criteria established by the Company considering the essential components of internal control stated in the Guidance Note on Audit of Internal Financial Controls over Financial Reporting ("Guidance Note") issued by the Institute of Chartered Accountants of India ("the ICAI"). These responsibilities include the design, implementation and maintenance of adequate internal financial controls that were operating effectively for ensuring the orderly and efficient conduct of its business, including adherence to Company's policies, the safeguarding of its assets, the prevention and detection of frauds and errors, the accuracy and completeness of the accounting records, and the timely preparation of reliable financial information, as required under the Companies Act, 2013.

#### **AUDITORS' RESPONSIBILITY**

Our responsibility is to express an opinion on the Company's internal financial controls over financial reporting based on our audit. We conducted our audit in accordance with the Guidance Note and the Standards on Auditing, issued by the ICAI and prescribed under Section 143(10) of the Companies Act, 2013, to the extent applicable to an audit of internal financial controls. Those Standards and the Guidance Note require that we comply with ethical requirements and plan and perform the audit to obtain reasonable assurance about whether adequate internal financial controls over financial reporting was established and maintained and if such controls operated effectively in all material respects.

Our audit involves performing procedures to obtain audit evidence about the adequacy of the internal financial controls system over financial reporting and their operating effectiveness. Our audit of internal financial controls over financial reporting included obtaining an understanding of internal financial controls over financial reporting, assessing the risk that a material weakness exists, and testing and evaluating the design and operating effectiveness of internal control based on the assessed risk. The procedures selected depend on the auditors' judgement, including the assessment of the risks of material misstatement of the financial statements, whether due to fraud or error.

We believe that the audit evidence we have obtained is sufficient and appropriate to provide a basis for our audit opinion on the Company's internal financial controls system over financial reporting.

## MEANING OF INTERNAL FINANCIAL CONTROLS OVER FINANCIAL REPORTING

A Company's internal financial control over financial reporting is a process designed to provide reasonable assurance regarding the reliability of financial reporting and the preparation of financial statements for external purposes in accordance with generally accepted accounting principles. A Company's internal financial control over financial reporting includes those policies and procedures that:

- Pertain to the maintenance of records that, in reasonable detail, accurately and fairly reflect the transactions and dispositions of the assets of the Company;
- (2) Provide reasonable assurance that transactions are recorded as necessary to permit preparation of financial statements in accordance with generally accepted accounting principles, and that receipts and expenditures of the Company are being made only in accordance with authorisations of management and directors of the Company; and
- (3) Provide reasonable assurance regarding prevention or timely detection of unauthorised acquisition, use, or disposition of the Company's assets that could have a material effect on the financial statements.

# INHERENT LIMITATIONS OF INTERNAL FINANCIAL CONTROLS OVER FINANCIAL REPORTING

Because of the inherent limitations of internal financial controls over financial reporting, including the possibility of collusion or improper management override of controls, material misstatements due to error or fraud may occur and not be detected. Also, projections of any evaluation of the internal financial controls over financial reporting to future periods are subject to the risk that the internal financial control over financial reporting may become inadequate because of changes in conditions, or that the degree of compliance with the policies or procedures may deteriorate.



#### **OPINION**

In our opinion, the Company has, in all material respects, an adequate internal financial controls system over financial reporting and such internal financial controls over financial reporting were operating effectively as at 31st March, 2024, based on the internal control over financial reporting criteria established by the Company considering the essential components of internal control stated in the Guidance Note issued by the ICAI.

For **PARK & COMPANY** Chartered Accountants FRN: 116825W

**ASHISH DAVE** 

Partner Membership No. 170275 UDIN: 24170275BKGFEZ2940

## **Standalone Balance Sheet**

As at March 31, 2024

(₹ in lacs)

Particulars	Note No.	As at 31st March 2024	As at 31st March 2023
ASSETS:			
Non-Current Assets	•	<u>-</u>	
Property, plant and equipment	2	11.94	0.17
Financial Assets	•		
Investments	3	291.10	291.10
Loans	4	-	-
Other financial assets	5	635.00	1,155.00
Deferred tax assets	6	-	2.37
Other non-current assets		5.00	-
	•	943.04	1,448.64
Current Assets	•		
Inventories	•		_
Financial assets	<u> </u>		
Trade receivables			-
Cash and cash equivalents	7	157.48	50.95
Other bank balances	8	654.61	208.05
Loans	4	034.01	200.00
Other financial assets	5	9.62	10.72
Current tax assets (Net)	9	27.28	29.18
Other current assets		8.71	12.66
Other current assets	10	***************************************	
T.1-1 A1-	<u>.</u>	857.70	311.56
Total Assets		1,800.74	1,760.20
EQUITY AND LIABILITIES:			
Equity	44	000.00	
Equity share capital	11	992.00	992.00
Other equity	12	776.72	728.85
	•	1,768.72	1,720.85
Liabilities			
Non-current liabilities		0.05	
Deferred tax Liabilities	6	0.25	=
Financial liabilities	•		-
Provisions		-	-
Other non-current liabilities			-
		0.25	-
Current liabilities			
Financial liabilities			
Borrowings		-	-
Trade payables	13		
Total outstanding dues to micro small enterprises		-	-
Total outstanding dues of creditors other than micro small enterprises		1.47	1.37
Other financial liabilities	14	9.58	9.33
Provisions			
Current tax liabilities (net)	9	20.42	28.44
Other current liabilities	15	0.30	0.21
		31.77	39.35
Total Liabilities		1,800.74	1,760.20

The accompanying notes are integral part of these Financial Statements.

As per our Report of even date.

As per our Report of even date For **P A R K & COMPANY** Chartered Accountants FOR AND ON BEHALF OF THE BOARD

ASHISH DAVE

Partner

Vaibhav B. Tamboli DIRECTOR DIN: 00146081 Anand B. Shah DIRECTOR DIN: 00509866

Place: Bhavnagar Dated: May 28, 2024 **V.H. Pathak - CFO** DIN: 09391337

## **Standalone Statement of Profit and Loss**

For the year ended March 31, 2024

(₹ in lacs)

			( <b>R</b> In lacs)	
Particulars	Note No.	2023-2024	2022-2023	
REVENUE:				
Revenue from Operations	16	288.58	306.65	
Other Income	17	9.00	0.28	
Total Revenue		297.58	306.93	
EXPENSES:				
Cost of material consumed		-	-	
Purchases of stock-in-trade		28.05	27.13	
Change in inventories		-	-	
Employee benefits expense	18	30.06	17.64	
Finance Costs		-	0.01	
Depreciation and amortization expenses	19	0.95	0.18	
Other expenses	20	68.54	49.82	
Total Expenses		127.60	94.78	
Profit Before Tax		169.98	212.15	
Tax Expense				
Current Tax	9	20.42	28.44	
Earlier Years' Tax		(0.13)	(0.44)	
Deferred		2.62	(0.08)	
Profit for the year from continuing operations		147.07	184.23	
Other comprehensive income:				
Items that will not be reclassified to profit or loss		-	-	
Items that may be reclassified to profit or loss		-	-	
Other comprehensive income for the year		-	-	
Total comprehensive income the year		147.07	184.23	
Basic and diluted earning per share	21	1.48	1.86	
Face Value per Equity Share (₹)		10.00	10.00	
	······			

The accompanying notes are integral part of these Financial Statements.

As per our Report of even date For **PARK&COMPANY** Chartered Accountants FOR AND ON BEHALF OF THE BOARD

**ASHISH DAVE**Partner

Vaibhav B. Tamboli
DIRECTOR
DIN: 00146081
D

Anand B. Shah DIRECTOR DIN: 00509866

Place: Bhavnagar Dated: May 28, 2024 **V.H. Pathak - CFO**DIN: 09391337

## **Standalone Cash Flow Statement**

For the year ended March 31, 2024

(₹ in lacs)

Particulars		2023-2024		2022-2023		
Α	Cash Flow from operating activities:					
	Net Profit for the year	147.07		•	184.23	
	Adjustments for:					
	Depreciation	0.95		0.18		
	Sundry balances written back	(9.00)		_		
	Income tax expenses	22.91 14.86		27.92	28.10	
	Operating Profit Before Working Capital Changes	161.93			212.33	
	Movements in working capital:			······································		
	Trade receivables	-		-		
	Loans and advances and other	83.54		(77.98)		
	financial assets					
	Other current and non-current assets	(1.05)		(3.49)		
	Other current and non-current liabilities	0.09		(0.86)		
	Inventories	-		-		
	Trade payables	0.78 83.36		(0.40)	(82.73)	
	Cash Generated From Operations	245.29		······································	129.60	
	Income Tax Paid	(26.41) (26.41)		(21.58)	(21.58)	
	Net Cash generated by operating activities		218.88			108.02
В	Cash Flow from investing activities:					
	Payment for property, plant and equipments	(12.71)			-	
	Net Cash (used in)/generated from investing activities		(12.71)		-	
С	Cash Flow from financing activities:			······································		
	Dividend paid	(99.64)		······································	(98.93)	
	Net Cash used in financing activities		(99.64)	······································		(98.93)
	Net Increase in cash and cash equivalents		106.53	······································		9.09
	Cash and cash equivalents as at beginning of the year		50.95			41.86
	Cash and cash equivalents as at end of the year		157.48			50.95

As per our Report of even date For **PARK & COMPANY** Chartered Accountants FOR AND ON BEHALF OF THE BOARD

**ASHISH DAVE**Partner

Vaibhav B. TamboliAnand B. ShahDIRECTORDIRECTORDIN: 00146081DIN: 00509866

Place: Bhavnagar Dated: May 28, 2024 **V.H. Pathak - CFO**DIN: 09391337



For the year ended 31st March 2024

#### A. SHARE CAPITAL

(₹ in lacs)

Particulars	31st March 2024	31st March 2023	
At the beginning of the year	992.00	992.00	
Changes in equity share capital during the year	-	-	
At the end of the year	992.00	992.00	

#### **B. OTHER EQUITY**

(₹ in lacs)

Particulars	General reserve	Retained earnings	Total
As at 1st April 2022	412.13	231.69	643.82
Profit for the year	-	184.23	184.23
Final dividend, declared and paid during the year	-	(99.20)	(99.20)
As at 31 <sup>st</sup> March 2023	412.13	316.72	728.85
Profit for the year	-	147.07	147.07
Final dividend, declared and paid during the year	-	(99.20)	(99.20)
As at 31st March 2024	412.13	364.59	776.72

The accompanying notes are integral part of these financial statements.

As per our Report of even date For **PARK & COMPANY** Chartered Accountants FOR AND ON BEHALF OF THE BOARD

ASHISH DAVE

Partner

Vaibhav B. Tamboli DIRECTOR

DIN: 00146081

Anand B. Shah DIRECTOR DIN: 00509866

Place: Bhavnagar Dated: May 28, 2024 **V.H. Pathak - CFO**DIN: 09391337

# Notes forming part of the the Standalone Financial Statements

For the year ended 31st March 2024

#### **Company Information**

Tamboli Industries Limited (Formerly known as "Tamboli Capital Limited") ("the Company") is a public limited Company domiciled in India and incorporated on 17th April, 2008 under the provisions of the Companies Act applicable in India. The Company is engaged in investment and trading activities. The registered office of the Company is located at Mahavir Palace, 8-A, Kalubha Road, Bhavnagar - 364 002. The equity shares of the Company are listed on the Bombay Stock Exchange (BSE).

The standalone financial statements were authorized for issue in accordance with the resolution of the Board of Directors on 28th May, 2024.

# 1. BASIS OF PREPARATION, MEASUREMENT AND SIGNIFICANT ACCOUNTING POLICIES

#### 1.1 Basis of preparation and measurement:

These financial statements have been prepared in accordance with the Indian Accounting Standards (hereinafter referred to as the 'Ind AS') as notified by Ministry of Corporate Affairs pursuant to Section 133 of the Companies Act, 2013 and the Companies (Indian Accounting Standards) Rules, 2015, as applicable.

The financial statements have been prepared on accrual and going concern basis. The accounting policies are applied consistently to all the periods presented in the financial statements. All assets and liabilities have been classified as current or non-current as per the Company's normal operating cycle and other criteria as set out in the Division II of Schedule III to the Companies Act, 2013. The Company adopts operating cycle based on the project period and accordingly, all project related assets and liabilities are classified into current and non-current. The Company considers 12 months as normal operating cycle.

The Company's financial statements are reported in Indian Rupees, which is also the Company's functional currency, and all values are rounded to the nearest lacs except otherwise indicated.

#### 1.2 Significant accounting policies:

#### a. System of accounting

The separate financial statements of the Company are prepared in accordance with Indian Accounting Standards (Ind AS), under the historical cost convention on the accrual basis as per the provisions of Companies Act, 2013 ("Act"), except in case of significant uncertainties.

#### b. Key accounting estimates

The preparation of the financial statements, in conformity with the recognition and measurement principles of Ind AS, requires the management to make estimates and assumptions in the application of accounting policies that affect the reported amounts of assets, liabilities, income, expenses and disclosure of contingent liabilities as at the date of financial statements and the results of operation during the reported period. Although these estimates are based upon management's best knowledge of current events and actions, actual results could differ from these estimates which are recognised in the period in which they are determined.

The Company based its assumptions and estimates on parameters available when the financial statements were prepared. Existing circumstances and assumptions about future developments, however, may change due to market changes or circumstances arising that are beyond the control of the Company. Such changes are reflected in the financial statements in the period in which changes are made and, if material, their effects are disclosed in the notes to the financial statements.

Estimates and judgements are regularly revisited. Estimates are based on historical experience and other factors, including futuristic reasonable information that may have a financial impact on the Company.

# c. Property, plant and equipment

- (i) Property, plant and equipment are stated at historical cost of acquisition including attributable interest and finance costs, if any, till the date of acquisition/installation of the assets less accumulated depreciation and accumulated impairment losses, if any.
- (ii) Subsequent expenditure relating to property, plant and equipment is capitalised only when it is probable that future economic benefits associated with the item will flow to the Company and the cost of the item can be measured reliably. All other repairs and maintenance costs are charged to the statement of profit and loss as incurred.
- (iii) The cost and related accumulated depreciation are eliminated from the financial statements, either on disposal or when retired from active use and the resultant gain or loss are recognised in the statement of profit and loss.

(iv) The Company depreciates property, plant and equipment on straight line method over the estimated useful life prescribed in Schedule II of the Companies Act, 2013 from the date the assets are ready for intended use after considering the residual value.

#### d. Investments and financial assets

#### (i) Investments in subsidiary companies

Investments in subsidiary companies is recognised at cost and not adjusted to fair value at the end of each reporting period. Cost represents amount paid for acquisition of the said investments.

The Company assesses at the end of each reporting period, if there is any indication that the said investments may be impaired. If so, the Company estimates the recoverable value of the investments and provides for impairment, if any, i.e. the deficit in the recoverable value over cost.

Upon first-time adoption of Ind AS, the Company has elected to measure these investments at the Previous GAAP carrying amount as its deemed cost on the date of transition to Ind AS i.e., 1st April, 2018.

#### (ii) Other investments and financial assets

Financial assets are recognised when the Company becomes a party to the contractual provisions of the instrument.

On initial recognition, a financial asset is recognised at fair value, in case of financial assets which are recognised at fair value through profit and loss (FVTPL), its transaction costs are recognised in the statement of profit or loss. In other cases, the transaction costs are attributed to the acquisition value of financial asset. However, trade receivables that do not contain a significant financing component are measured at transaction price.

Financial assets are subsequently classified measured at:

- · amortised cost;
- · fair value through profit and loss (FVTPL);
- fair value through other comprehensive income (FVOCI).

Financial assets are not reclassified subsequent to their recognition except if and in the period the Company changes its business model for managing financial assets.

Financial asset is derecognised only when the Company has transferred the rights to receive cash flows from the financial asset. Where the entity has transferred the asset, the Company evaluates whether it has transferred substantially all risks and rewards of ownership of the financial asset. In such cases, financial asset is derecognised.

In accordance with Ind AS 109, the Company applies the expected credit loss ("ECL") model for measurement and recognition of impairment loss on financial assets and credit risk exposures. The Company follows 'simplified approach' for recognition of impairment loss allowance on trade receivables. Simplified approach does not require the Company to track changes in credit risk. Rather, it recognises impairment loss allowance based on lifetime ECL at each reporting date, right from its initial recognition. For recognition of impairment loss on other financial assets and risk exposure, the Company determines that whether there has been a significant increase in the credit risk since initial recognition.

#### e. Inventories

Stock in trade is valued at weighted average cost including all charges in bringing the materials to the present location.

#### f. Cash and cash equivalent

Cash and cash equivalents in the balance sheet comprises of balance with banks and cash on hand and short term deposits with an original maturity of three month or less, which are subject to insignificant risks of changes in value.

#### g. Financial liabilities

- (i) Financial liabilities are recognised when the Company becomes a party to the contractual provisions of the instrument. Financial liabilities are initially measured at the amortised cost unless at initial recognition, they are classified as fair value through profit and loss.
- (ii) Financial liabilities are subsequently measured at amortised cost using the Effective Interest Rate (EIR) method. Financial liabilities carried at fair value through profit and loss are measured at fair value with all changes in fair value recognised in the statement of profit and loss.
- (iii) Financial liabilities are derecognised when the obligation specified in the contract is discharged, cancelled or expires.

#### h. Trade payables

A payable is classified as a trade payable if it is in respect of the amount due on account of goods purchased or services received in the normal course of business. These amounts represent liabilities for goods and services provided to the Company prior to the end of the financial year which are unpaid. These amounts are unsecured and are usually settled as per the payment terms. Trade and other payables are presented as current liabilities unless payment is not due within 12 months after the reporting period.

#### i. Revenue recognition

(i) Revenue towards satisfaction of a performance obligation is measured at the amount of transaction price (net of variable consideration) allocated to that performance obligation. The transaction

price of goods sold and services rendered is net of variable consideration on account of various discounts and schemes offered by the Company as part of contract.

- (ii) Revenue is measured based on transaction price, which is the fair value of the consideration received or receivable, stated net of discounts, return and goods & service tax. Transaction price is recognised based on the price specified in the contract, net of the estimated sales incentives/discounts.
- (iii) Revenue in respect of other income is recognised on accrual basis. However, where the ultimate collection of the same lacks reasonable certainty, revenue recognition is postponed to the extent of uncertainty.

#### j. Impairment of non financial assets

As at each reporting date, the Company assesses whether there is an indication that a non-financial asset may be impaired and also whether there is an indication of reversal of impairment loss recognised in the previous periods. If any indication exists, or when annual impairment testing for an asset is required, the Company determines the recoverable amount and impairment loss is recognised when the carrying amount of an asset exceeds its recoverable amount. If the amount of impairment loss subsequently decreases and the decrease can be related objectively to an event occurring after the impairment was recognised, then the previously recognised impairment loss is reversed through the statement of profit and loss.

#### k. Taxation

- (i) Current income tax is recognised based on the estimated tax liability computed after taking credit for allowances and exemptions in accordance with the Income Tax Act, 1961. Current income tax assets and liabilities are measured at the amount expected to be recovered from or paid to the taxation authorities. The tax rates and tax laws used to compute the amount are those that are enacted or substantively enacted, at the reporting date.
- (ii) Deferred tax is determined by applying the balance sheet approach. Deferred tax assets and liabilities are recognised for all deductible temporary differences between the financial statements' carrying amount of existing assets and liabilities and their respective tax base. Deferred tax assets and liabilities are measured using the enacted tax rates or tax rates that are substantively enacted at the reporting date. The effect on deferred tax assets and liabilities of a change in tax rates is recognised in the period

that includes the enactment date. Deferred tax assets are only recognised to the extent that it is probable that future taxable profits will be available against which the temporary differences can be utilised. Such assets are reviewed at each reporting date to reassess realisation. Deferred tax assets and liabilities are offset when there is a legally enforceable right to offset current tax assets and liabilities.

# I. Earnings per share

- (i) Basic earnings per share is computed by dividing the net profit or loss for the period attributable to the equity shareholders of the Company by the weighted average number of equity shares outstanding during the period. The weighted average number of equity shares outstanding during the period and for all periods presented is adjusted for events, such as bonus shares, other than the conversion of potential equity shares that have changed the number of equity shares outstanding, without a corresponding change in resources.
- (ii) For the purpose of calculating diluted earning per share, the net profit or loss for the period attributable to the equity shareholders and the weighted average number of equity shares outstanding during the period is adjusted for the effects of all dilutive potential equity shares.

#### m. Provisions and contingent liabilities

The Company creates a provision when there is present obligation, legal or constructive, as a result of past events that probably requires an outflow of resources and a reliable estimate can be made of the amount of obligation.

Disclosure of contingent liability is made when there is a possible obligation arising from past events, the existence of which will be confirmed only by the occurrence or non-occurrence of one or more uncertain future events not wholly within the control of the Company or a present obligation that arises from past events where it is either not probable that an outflow of resources embodying economic benefits will be required to settle or a reliable estimate of amount cannot be made. Contingent assets are neither recognised nor disclosed in the financial statements.

#### n. Segment reporting

The Company publishes this financial statement along with the consolidated financial statements. In accordance with Ind AS 108, Operating Segments, the Company has disclosed the segment information in the consolidated financial statements.



# Property, plant and equipment

(₹ in lacs)

Particulars	Office Equipment	Furniture & Fixtures	Vehicles	Total
Gross carrying value (at deemed cost)				
As at 1st April 2022	1.41	0.04	-	1.45
Additions	-	-	-	-
Disposals	-	-	-	-
As at 31st March 2023	1.41	0.04	-	1.45
Additions	-	-	12.71	12.71
Disposals	-	-	-	-
As at 31st March 2024	1.41	0.04	12.71	14.16
Accumulated Depreciation				
As on 1st April 2022	1.07	0.03	-	1.10
Depreciation charged	0.18	-	-	0.18
Disposals	-	-	-	-
As at 31st March 2023	1.25	0.03	-	1.28
Depreciation charged	0.07		0.88	0.95
Disposals	-	-	-	-
As at 31st March 2024	1.32	0.03	0.88	2.23
Net carrying value				
As at 31st March 2023	0.16	0.01	-	0.17
As at 31st March 2024	0.10	0.01	11.83	11.94

# NOTE NO. 3

# Non-current investments

Par	rticulars	31st March 2024	31st March 2023
1.	Investment valued at deemed cost, fully paid up		
	Investment in Wholly Owned Subsidiary Tamboli Castings Limited 29,00,000 equity shares of ₹ 10 each	290.00	290.00
		290.00	290.00
2.	Investment valued at fair value through OCI, fully paid up		
	Tamboli Chemico (India) Private Limited 11,000 equity shares of ₹ 10 each	1.10	1.10
Tot	al non-current investments	1.10	1.10
Ag	gregate amount of unquoted investments	291.10	291.10

#### Loans

(₹ in lacs)

Financial Statements —

Particulars	31st March 2024	31st March 2023
Loans: non-current		
Unsecured, considered good	-	-
Unsecured, considered doubtful		
Loan to others	-	9.00
Less: allowance for doubtful debts	-	(9.00)
	-	-
Loans: current	-	-
	-	-
Total loans	-	-

# NOTE NO. 5

# Other financial assets

(₹ in lacs)

Par	rticulars	31st March 2024	31st March 2023
A.	Other non-current financial assets		
	Term deposits with maturity of more than 12 months	635.00	1155.00
	Total non-current financial assets	635.00	1155.00
B.	Other current financial assets		
	Interest receivables	9.62	10.72
	Total current financial assets	9.62	10.72

# NOTE NO. 6

# **Deferred tax assets**

(₹ in lacs)

Particulars	31st March 2024	31st March 2023
Deferred tax liabilities/(assets)		
On account of timing difference in		
Depreciation on property, plant & equipment	(0.25)	0.11
Provision for doubtful debts	-	2.26
	(0.25)	2.37

# NOTE NO.7

# Cash and cash equivalents

Particulars	31st March 2024	31st March 2023
Balance with bank	16.45	18.68
Short term deposits	140.00	30.00
Cash on hand	1.03	2.27
Total cash and cash equivalents	157.48	50.95



# Other bank balances

(₹ in lacs)

Particulars	31st March 2024	31st March 2023
Deposits with maturity more than 3 months	647.00	200.00
Unclaimed dividend accounts*	7.61	8.05
Total other bank balances	654.61	208.05

<sup>\*</sup>There are no amounts due and outstanding to be credited to the Investor Education and Protection Fund as at 31st March.

# NOTE NO.9

# **Income Taxes**

(₹ in lacs)

Particulars	31st March 2024	31st March 2023
Income tax		
The following table provides the details of income tax assets and liabilities		
Income tax assets	27.28	29.18
Current income tax liabilities	(20.42)	(28.44)
Net balance	6.86	0.74
The gross movement in the current tax asset/(liability)		
Net current income tax asset at the beginning	0.74	7.16
Income tax paid (net of refunds)	26.41	21.58
Current income tax expense	(20.29)	(28.00)
Income tax on other comprehensive income	-	-
Net income tax asset at the end	6.86	0.74
A reconciliation of the income tax provision to the amount computed be to the profit before income tax is as below:	y applying the statut	ory income tax rate
Profit before tax	169.98	212.15
Applicable income tax rate	25.17%	25.17%
	42.78	53.40
Effect of expenses not allowed for tax purpose	2.60	-
Effect of income not considered for tax purpose	(24.96)	(24.96)
	(22.36)	(24.96)
Income tax expense charged to the Statement of Profit and Loss	20.42	28.44

# NOTE NO. 10

# Other current assets

Particulars	31st March 2024	31st March 2023
Input credit receivables	8.68	12.66
Trade advance to supplier	0.03	-
Other advances	-	-
Total other current assets	8.71	12.66

# **Equity share capital**

(₹ in lacs)

Particulars	31st March 2024	31st March 2023
Authorised:		
2,00,00,000 (2,00,00,000) equity shares of ₹ 10 each	2,000.00	2,000.00
	2,000.00	2,000.00
Issued, Subscribed and Paid up		
99,20,000 equity shares of ₹ 10 each	992.00	992.00
Total equity share capital	992.00	992.00

- a. Equity shares issued as fully paid up bonus shares or otherwise than by cash during the preceding five years: NIL
- b. Reconciliation of equity shares outstanding at the beginning and at the end of the year:

Particulars	As on 31st March, 2024		As on 31st March, 2023	
	No. of Shares	₹ in lacs	No. of Shares	₹ in lacs
Equity Shares:				
Balance at the beginning of the year	99,20,000	992.00	99,20,000	992.00
Issued during the year	-	-	-	-
Balance at end of the year	99,20,000	992.00	99,20,000	992.00

c. Shares held by promoters and promoter groups:

Name of Shareholder	As at 31st Mar	ch, 2024	As at 31st Mar	ch, 2023	Change
	No. of Shares	% of holding	No. of Shares	% of holding	(%)
Vaibhav B. Tamboli	40,03,900	40.36	39,53,900	39.86	1.26
Bharati Bipin Tamboli	8,02,475	8.09	8,02,475	8.09	-
Mebhav Investment Private Limited	2,24,600	2.26	2,24,600	2.26	-
Nikita V. Tamboli	48,000	0.48	48,000	0.48	-
Vaibhav B. Tamboli - HUF	1,62,037	1.63	1,62,037	1.63	-

Name of Shareholder	As at 31st Mar	ch, 2023	As at 31st Mar	ch, 2022	Change
	No. of Shares	% of holding	No. of Shares	% of holding	(%)
Vaibhav B. Tamboli	39,53,900	39.86	39,53,900	39.86	-
Bipin F. Tamboli - HUF	-	-	4,86,112	4.90	(100.00)
Bharati Bipin Tamboli	8,02,475	8.09	4,78,400	4.82	67.74
Mebhav Investment Private Limited	2,24,600	2.26	2,24,600	2.26	-
Nikita V. Tamboli	48,000	0.48	48,000	0.48	-
Vaibhav B. Tamboli - HUF	1,62,037	1.63	-	-	100.00
P A Subramanian	-	-	3,200	0.03	(100.00)
Annushri M. Tamboli	-	-	928	0.01	(100.00)



d. Shares held by each shareholder holding more than five percent shares:

Name of shareholder	As on 31st March, 2024		As on 31st Ma	arch, 2023
	No. of Shares	% of holding	No. of Shares	% of holding
Vaibhav Bipin Tamboli	40,03,900	40.36	39,53,900	39.86
Bharati Bipin Tamboli	8,02,475	8.09	8,02,475	8.09

e. Rights, preferences and restrictions attached to shares:

The Company has one class of equity shares having a face value of ₹ 10 each ranking pari pasu in all respect including voting rights and entitlement to dividend. Each holder of equity shares is entitled to one vote per share. Dividend proposed by the Board of Directors and approved by the shareholders in Annual General Meeting is paid to the shareholders.

#### NOTE NO. 12

#### Other equity

(₹ in lacs)

Particulars	31st March 2024	31st March 2023
General reserve		
Balance at the beginning of the year	412.13	412.13
Add: transferred from retained earnings	-	-
Balance at the end of the year	412.13	412.13
Retained earnings		
Balance at the beginning of the year	316.72	231.69
Profit for the year	147.07	184.23
Appropriations		
Transfer to general reserve	-	-
Final dividend, declared and paid during the year	(99.20)	(99.20)
Balance at the end of the year	364.59	316.72
Total other equity	776.72	728.85

#### General reserve:

The Company has transferred a portion of the net profit of the Company before declaring dividend to general reserve pursuant to the earlier provisions of Companies Act, 1956. Mandatory transfer to general reserve is not required under Companies Act, 2013 and the Company can optionally transfer any amount from the surplus of profit or loss to the General Reserve.

#### Retained earnings:

Retained earnings are the profits that the Company has earned till date, transfers to general reserve, dividends or other distributions paid to shareholders.

#### NOTE NO. 13

#### Trade payable

		(₹ In lacs)
Particulars	31st March 2024	31st March 2023
Trade payables		
Total outstanding dues of micro and small enterprise	-	-
Total outstanding dues of creditors other than micro and small enterprise	1.47	1.37
Total trade payables	1.47	1.37

# The trade payables ageing schedule:

(₹ in lacs)

Particular	Not due	Outstanding for the following period from due date of payments			Total	
		<1 Year	1-2 Years	2-3 Years	>3 Years	
31st March, 2024						
Outstanding dues to MSME	-	-	-	-	-	-
Others	1.47	-	-	-	-	1.47
Total	1.47	-	-	-	-	1.47
31st March, 2023						
Outstanding dues to MSME	-	-	-	-	-	-
Others	1.37	-	-	-	-	1.37
Total	1.37	-	-	-	-	1.37

# NOTE NO. 14

# Other financial liabilities

(₹ in lacs)

Particulars	31st March 2024	31st March 2023
Unclaimed dividends	7.61	8.05
Payable towards service rendered	1.97	1.28
Total other financial liabilities	9.58	9.33

# NOTE NO. 15

# Other current liabilities

(₹ in lacs)

Particulars	31st March 2024	31st March 2023
Statutory liabilities	0.30	0.21
Advances from customers	-	-
Total other current liabilities	0.30	0.21

# NOTE NO. 16

# Revenue from operations

		(₹ in lacs)
Particulars	2023-2024	2022-2023
Revenue from sale of products		
Export sales	-	-
Domestic sales	29.20	32.65
	29.20	32.65
Other operating revenue		
Interest receipts	88.78	82.60
Dividend receipts	127.60	191.40
Business support service	43.00	-
	259.38	274.00
Total revenue from operations	288.58	306.65



# Other income

(₹ in lacs)

Particulars	2023-2024	2022-2023
Miscellaneous income	9.00	0.28
Total other income	9.00	0.28

# NOTE NO. 18

# Employee benefit expenses

(₹ in lacs)

Particulars	2023-2024	2022-2023
Salaries, wages and bonus	13.35	6.60
Directors' Remuneration	13.03	11.04
Staff welfare expenses	3.68	-
Total employee benefit expenses	30.06	17.64

# NOTE NO. 19

# Depreciation and amortisation expenses

(₹ in lacs)

Particulars	2023-2024	2022-2023
Depreciation on tangible assets	0.95	0.18
Total depreciation and amortization expenses	0.95	0.18

# NOTE NO. 20

# Other expenses

Particulars	2023-2024	2022-2023
Selling and general expenses		
Other selling expenses	-	1.58
	-	1.58
Administrative and other expenses		
Director sitting fees	5.54	4.82
Travelling and conveyance expenses	0.43	4.33
Insurance premiums	0.35	0.37
Advertisement expenses	1.70	1.62
Legal and professional fees	29.33	30.87
Payment to auditors	1.60	1.30
Miscellaneous expenses	29.59	4.93
	68.54	48.24
Total other expenses	68.54	49.82
Payment to auditors		
Audit fees (including quarterly review)	1.60	1.30
Taxation matters	-	-
	1.60	1.30

# Earnings per share

Particulars	2023-2024	2022-2023
Profit for the year (Indian ₹ in lacs)	147.07	184.23
Weighted average number of shares (Nos)	99,20,000	99,20,000
Earnings per share (basic and diluted) (₹)	1.48	1.86
Face value per share (₹)	10.00	10.00

# NOTE NO. 22

# Fair value measurement

# Financial instruments by category:

(₹ in lacs)

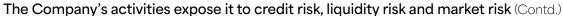
Particulars		31st N	1arch 2024		31 <sup>st</sup> March 2023			
	FVPL	FVOCI	Amortised cost	Fair Value	FVPL	FVOCI	Amortised cost	Fair Value
Financial assets								
Investments	-	1.10	290.00	291.10	-	1.10	290.00	291.10
Trade receivables								
Loans: non-current	-			-	-	-		_
Loans: current	-	_	-	-	-	-	-	-
Other financial assets- non-current	-	-	635.00	635.00	-	-	1,155.00	1,155.00
Other financial assets- current	-	-	9.62	9.62	-	-	10.72	10.72
Cash and cash equivalents	-		157.48	157.48	-	_	50.95	50.95
Other bank balances	-		654.61	654.61	-	-	208.05	208.05
Total financial assets	-	1.10	1,746.71	1,747.81	-	1.10	1,714.72	1,715.82
Financial liabilities								
Borrowings	-		-	-	-	-	-	-
Trade payables	-	-	1.47	1.47	-	_	1.37	1.37
Other financial liabilities- non-current	-	-	-	-	-	-	-	-
Other financial liabilities- current	-	-	9.58	9.58	-	-	9.33	9.33
Total financial liabilities	-	_	11.05	11.05	-	-	10.70	10.70

# NOTE NO. 23

# Financial risk management

The Company's activities expose it to credit risk, liquidity risk and market risk

Risk	Exposure arising from	Measurement	Management
Credit Risk	Cash and cash equivalents, financial assets and trade receivables	Credit ratings/Aging analysis, credit evaluation	Diversification of counter parties, investment limits, check on counter parties basis credit rating and number of overdue days



Risk	Exposure arising from	Measurement	Management
Liquidity Risk	Other liabilities	Maturity analysis	Maintaining sufficient cash/cash equivalents and marketable securities
Market Risk	Financial assets and liabilities not denominated in INR	Sensitivity analysis	Constant evaluation and proper risk management policies

The Board provides guiding principles for overall risk management as well as policies covering specific areas such as foreign exchange risk, credit risk and investment of surplus liquidity.

#### A. Credit risk

Credit risk refers to the risk of a counter party default on its contractual obligation resulting into a financial loss to the Company. The maximum exposure of the financial assets represents trade receivables and other receivables.

In respect of trade receivables, the Company uses a provision matrix to compute the expected credit loss allowances for trade receivables in accordance with the expected credit loss (ECL) policy of the Company. The Company regularly reviews trade receivables and necessary provisions, wherever required, are made in the financial statements.

#### B. Liquidity risk

Liquidity risk is the risk that the Company will encounter difficulty in raising funds to meet its commitments associated with financial instruments. Liquidity risk may result from an inability to sell a financial assets quickly at close to its fair value.

The Company manages liquidity risk by maintaining adequate reserves by continuously monitoring forecast and actual cash flows and by matching the maturity profiles of financial assets and liabilities.

Contractual maturities of significant financial liabilities are as follows:

(₹ in lacs)

Particulars	Less than or equal to one year	More than one year	Total
As on 31st March 2024			
Financial liabilities			
Long-term borrowings	-	-	-
Short-term borrowings	-	-	-
Trade payables	1.47	-	1.47
Other financial liabilities	9.58	-	9.58
Total financial liabilities	11.05	-	11.05
As on 31st March 2023			
Financial liabilities			
Long-term borrowings	-	-	-
Short-term borrowings	-	-	-
Trade payables	1.37	-	1.37
Other financial liabilities	9.33	-	9.33
Total financial liabilities	10.70	-	10.70

#### C. Market Risk

Market risk is the risk that the fair value or future cash flows of a financial instrument will fluctuate because of changes in market prices. Such changes in the values of financial instruments may result from changes in foreign currency exchange rates, interest rates, credit, liquidity and other market changes.

#### Capital management

The Company's capital management objective is to maximise the total shareholders' returns by optimising cost of capital through flexible capital structure that supports growth. Further, the Company ensures optimal credit risk profile to maintain/enhance credit rating.

The Company determines the amount of capital required on the basis of annual operating plan and long-term strategic plans. The funding requirements are met through internal accruals and long-term/short-term borrowings. The Company monitors the capital structure on the basis of net debt to equity ratio and maturity profile of the overall debt portfolio of the Company.

The following table summarises the capital of the Company:

(₹ in lacs)

Particulars	As at
	31st March 2024 31st March 2023
Total debt	
Total equity	1,768.72 1,720.85
Total debt to equity ratio	-

#### **Dividends**

(₹ in lacs)

Particulars	31st March 2024	31st March 2023
Dividends recognised in the financial statements		
Final dividend for the year ended 31st March of ₹ 1.00 (₹ 1.00) per equity share	99.20	99.20
Dividends not recognised in the financial statements		
The Board of Directors have recommended the payment of final dividend of ₹ 1.00 (₹ 1.00) per share for the financial year 2023-24. The proposed dividend is subject to the approval of the shareholders in the ensuing general meeting	99.20	99.20

#### NOTE NO. 25

As per Ind AS 24, Disclosure of transactions with related parties (as identified by the management) as defined in Ind AS are given below:

Sr. No.	Part	ticulars	Country of incorporation				
Α	Sub	sidiaries					
	1	Tamboli Castings Limited	India				
	2	Tamboli Metaltech Private Limited (step-down subsidiary)	India				
	3	Tamboli Profiles Private Limited (step-down subsidiary)	India				
В	Ass	ociates					
	1	Tamboli Enterprise Limited	India				
	2	Tamboli Travels & Tours	India				
С	Key management personnel and relatives						
	1	Mr. Vaibhav B. Tamboli	Chairman, CEO and Managing Director				
	2	Mr. Anand B. Shah	Independent Director				
	3	Mrs. Neha R. Gada	Independent Director				
	4	Mr. Suketu N. Shah	Independent Director				
	5	Mr. Vipul H. Pathak	Whole-Time Director & Chief Financial Officer				
	6	Ms. Priyanka D. Jasani	Company Secretary				

# NOTE NO. 25 (Contd.)

(₹ in lacs)

Nature of transactions	Year ended 31 <sup>st</sup> March 2024	Year ended 31st March 2023
Subsidiary	OT MINIOTIZEZ	01 1/10/12/02/0
Tamboli Castings Limited		
Dividend received	127.60	191.40
Interest received	-	54.73
Loan given	-	200.00
Loan given received	-	1,300.00
Business support service	43.00	-
Associates		
Tamboli Enterprise Limited		
Purchase of material and services	-	1.87
Sale of material and services	29.20	33.63
Tamboli Travels & Tours		
Purchase of material and services	0.20	0.11
Key management personnel		
Professional Fees		
Mr. Bipin F. Tamboli	18.00	18.00
Reimbursement of expenses		
Mr. Vaibhav B. Tamboli	20.30	-
Sitting Fees		
Mrs. Neha R. Gada	1.03	0.98
Mr. Vaibhav B. Tamboli	1.16	0.95
Mr. Anand B. Shah	1.17	0.97
Mr. Suketu N. Shah	1.03	0.98
Mr. Vipul H. Pathak	1.15	0.94
Total	5.54	4.82
Employee benefits expenses		
Mr. Vipul H. Pathak	13.03	11.04
Others	2.08	1.86

# NOTE NO. 26

# Additional regulatory information

Additional Regulatory Information pursuant to clause 6L of General Instruction for preparation of Balance Sheet as given in part I of Division II of Schedule III to the Companies Act, 2013, are given hereunder to the extent relevant and other than those given elsewhere in any other notes to the financial statements.

#### a. Ratio

No.	Particulars	Numerator	Denominator	As at 31	st March	Variance	Reason for variance, if more than 25%
				2024	2023		
1	Current Ratio (in times)	Current Assets	Current Liabilities	27.00	7.92	240.87	Increase in current assets
2	Debts-Equity Ratio (in times)	Total Debts	Shareholders' Equity	-	-	-	
3	Debt Service Coverage Ratio (in times)	Earning available for debt services	Debt Services	-	-	-	
4	Return on Equity Ratio (%)	Net Profit after taxes	Average Shareholders' Equity	8.43	10.98	(23.23)	
5	Inventory Turnover Ratio (No. of days)	Sales	Average inventory	-	-	-	
6	Trade Receivables Turnover Ratio (No. of days)	Net Credit Sales	Average trade receivables	-	-	-	
7	Trade Payables Turnover Ratio (No. of days)	Net Credit Purchases	Average trade payables	18.48	21.46	(13.90)	
8	Net Capital Turnover Ratio (in times)	Net Sales	Working Capital	0.04	0.12	(70.54)	Increase in working capital
9	Net Profit Ratio (%)	Net Profit	Net Sales	50.96	60.08	(15.17)	
10	Return on Capital Employed (%)	Earning before interest and taxes	Capital employed	9.61	12.35	(22.18)	
11	Return on Investments	Income generated from invested funds	Average invested funds	43.83	65.75	(33.33)	Decrease in dividend receipt

- **27.** Balances for trade receivables, trade payables and loans and advances are subject to confirmations from the respective parties.
- **28.** As none of the vendors are registered under Micro, Small and Medium Enterprises Development Act, 2006, disclosure relating to amounts unpaid as at the year-end together with interests paid/payable under this act is not applicable.
- 29. All the amounts are stated in ₹ in lacs, unless otherwise stated.
- **30.** Figures of previous years have been regrouped and rearranged wherever necessary.

Signatures to Notes No. 1 to 30

As per our Report of even date For **PARK & COMPANY** Chartered Accountants FOR AND ON BEHALF OF THE BOARD

ASHISH DAVE
Partner

Vaibhav B. Tamboli
DIRECTOR
DIN: 00146081

Anand B. Shah
DIRECTOR
DIN: 00509866

Place: BhavnagarV.H. Pathak - CFOP.D. Jasani - CSDated: May 28, 2024DIN: 09391337PAN: ASJRJ1047M

# Independent Auditors' Report

To The Members of

TAMBOLI INDUSTRIES LIMITED (formerly known as TAMBOLI CAPITAL LIMITED)

#### Report on the Audit of the Consolidated Financial Statements

#### **OPINION**

We have audited the accompanying consolidated financial statements of **Tamboli Industries Limited** ("the Parent Company") (formerly known as "Tamboli Capital Limited") and its subsidiaries (the Parent Company and its subsidiaries together referred to as "the Group") which comprise the consolidated balance sheet as at 31st March 2024, the consolidated statement of profit and loss including other comprehensive income, the consolidated statement of changes in equity and the consolidated statement of cash flows for the year then ended and notes to the consolidated financial statements, including a summary of the significant accounting policies and other explanatory information (hereinafter referred to as "the consolidated financial statements").

In our opinion and to the best of our information and according to the explanations given to us, the aforesaid consolidated financial statements give the information required by the Companies Act, 2013 ("the Act") in the manner so required and give a true and fair view in conformity with the accounting principles generally accepted in India, of the state of affairs of the Company as at 31st March 2024 and of the consolidated profit, consolidated total comprehensive income, consolidated changes in equity and consolidated cash flows for the year ended on that date.

#### **BASIS FOR OPINION**

We conducted our audit of the consolidated financial statements in accordance with the Standards on Auditing (SAs) specified under Section 143(10) of the Act. Our responsibilities under those Standards are further described in the Auditor's Responsibilities for the Audit of the Consolidated Financial Statements section of our report. We are independent of the Company in accordance with the Code of Ethics issued by the Institute of Chartered Accountants of India (ICAI) together with the ethical requirements that are relevant to our audit of the consolidated financial statements under the provisions of the Act and the Rules made thereunder, and we have fulfilled our other ethical responsibilities in accordance with these requirements and the ICAI's Code of Ethics. We believe that the audit evidence we have obtained is sufficient and appropriate to provide a basis for our opinion on the consolidated financial statements.

#### **KEY AUDIT MATTERS**

Key audit matters are those matters that, in our professional judgment were of most significance in our audit of the consolidated financial statements of the current period. These matters were addressed in the context of our audit of the consolidated financial statements as a whole, and in our forming our opinion thereon, and we do not provide a separate opinion on these matters.

Key audit matters are not required to be communicated in the audit report of the subsidiaries audited by the other auditors. We have determined that there are no key audit matters to communicate in our report.

# INFORMATION OTHER THAN THE CONSOLIDATED FINANCIAL STATEMENTS AND AUDITOR'S REPORT THEREON

The Parent Company's Board of Directors is responsible for the preparation of the other information. The other information comprises the information included in the Board's Report including Annexures to Board's Report, Management Discussion and Analysis, Shareholder's Information, but does not include financial statements and auditor's report thereon.

Our opinion on the consolidated financial statements does not cover the other information and we do not express any form of assurance conclusion thereon.

In connection with our audit of the consolidated financial statements, our responsibility is to read the other information, compare with the financial statements of the subsidiary audited by the other auditors, to the extent it relates to that entity and, in doing so, place reliance on the work of the other auditors and consider whether the other information is materially inconsistent with the consolidated financial statements or our knowledge obtained during the course of our audit or otherwise appears to be materially misstated. Other information so far as it relates to the subsidiary is traced from its financial statements audited by the other auditors. If, based on the work we have performed, we conclude that there is material misstatement of this other information, we are required to report that fact. We have nothing to report in this regard.

# MANAGEMENT'S RESPONSIBILITY FOR THE CONSOLIDATED FINANCIAL STATEMENTS

The Parent Company's Board of Directors is responsible for the matters stated in Section 134(5) of the Act with respect to the preparation of these consolidated financial statements to give a true and fair view of the consolidated financial position, consolidated financial performance including other comprehensive income, consolidated changes in equity and consolidated cash

flows of the Group in accordance with the Ind AS and accounting principles generally accepted in India. The respective Board of Directors of the companies included in the Group are responsible for maintenance of adequate accounting records in accordance with the provisions of the Act for safeguarding of the assets of the Group and for preventing and detecting frauds and other irregularities; selection and application of appropriate accounting policies; making judgments and estimates that are reasonable and prudent; and design, implementation and maintenance of adequate internal financial controls, that were operating effectively for ensuring the accuracy and completeness of the accounting records, relevant to the preparation and presentation of the financial statements that give a true and fair view and are free from material misstatement, whether due to fraud or error, which have been used for the purpose of the consolidated financial statements by the Directors of the Parent Company, as aforesaid.

In preparing the consolidated financial statements, the respective Board of directors of the companies included in the Group are responsible for assessing the Group's ability to continue as a going concern, disclosing, as applicable, matters related to going concerns and using the going concern basis of accounting unless management either intends to liquidate or to cease operations, or has no realistic alternative but to do so.

The respective Board of Directors of the companies included in the Group are also responsible for overseeing the Group's financial reporting process.

# AUDITORS' RESPONSIBILITY FOR THE AUDIT OF THE CONSOLIDATED FINANCIAL STATEMENTS

Our objectives are to obtain reasonable assurance about whether the consolidated financial statements as a whole are free from material misstatement, whether due to fraud or error, and to issue an auditor's report that includes our opinion. Reasonable assurance is high level of assurance, but is not a guarantee that audit conducted in accordance with SAs will always detect a material misstatement when it exists. Misstatements can arise from fraud or error and are considered material if, individually or in the aggregate, they could reasonably be expected to influence the economic decisions of users taken on the basis of these consolidated financial statements.

As part of an audit in accordance with SAs, we exercise professional judgment and maintain professional skepticism throughout the audit. We also:

Identify and assess the risks of material misstatements of the consolidated financial statements, whether due to fraud or error, design and perform audit procedures responsive to those risks, and obtain audit evidence that is sufficient and appropriate to provide a basis for our opinion. The risk of not detecting a material misstatement

resulting from fraud is higher than for one resulting from error, as fraud may involve collusion, forgery, intentional omissions, misrepresentations, or the override of the internal control.

- Obtain an understanding of internal financial controls relevant to the audit in order to design audit procedures that are appropriate in the circumstances. Under Section 143(3)(i) of the Act, we are also responsible for expressing our opinion on whether the Parent Company has adequate internal financial controls system in place and the operating effectiveness of such controls.
- Evaluate the appropriateness of accounting policies used and the reasonableness of accounting estimates and related disclosures made by management.
  - Conclude on the appropriateness management's use of the going concern basis of accounting and, based on the audit evidence obtained, whether a material uncertainty exists related to events or conditions that may cast significant doubt on the Group's ability to continue as going concern. If we conclude that a material uncertainty exists, we are required to draw attention in our auditor's report to the related disclosures in the consolidated financial statements or, if such disclosures are inadequate, to modify our opinion. Our conclusions are based on the audit evidence obtained up to the date of our auditor's report. However, future events or conditions may cause the Group to cease to continue as a going concern.
- Evaluate the overall presentation, structure and content of the consolidated financial statements, including the disclosure, and whether the consolidated financial statements represent the underlying transactions and events in a manner that achieves fair presentation.
- Obtain sufficient appropriate evidence regarding the financial information of the business activities within the Group to express an opinion on the consolidated financial statements. We are responsible for the direction, supervision and performance of the audit of the financial statements of such business activities included in the consolidated financial statements of which we are the independent auditors. For the business activities included in the consolidated financial statements, which have been audited by other auditors, such other auditors remain responsible for the direction, supervision and performance of the audits carried out by them. We remain solely responsible for our audit opinion.

We communicate with those charged with governance regarding, among other matters, the planned scope and timing of the audit and significant audit findings, including any significant deficiencies in internal control that we identify during our audit.



We also provide those charged with governance with a statement that we have complied with relevant ethical requirements regarding independence, and to communicate with them all relationships and other matters that may reasonably be thought to bear on our independence, and where applicable, related safeguards.

#### **OTHER MATTERS**

The consolidated financial statements include financial statements of three subsidiaries which reflect total assets of ₹ 12,118.37 lacs as at 31st March, 2024, total revenues ₹ 7,513.14 lacs and net profit after tax including other comprehensive income of ₹ 729.60 lacs for the year as considered in the Consolidated Financial Statements. These financial statements have been audited by other auditors whose report has been furnished to us by the management and our opinion on the consolidated financial statements in so far as it relates to the amounts and disclosures included in respect of these subsidiaries and our report in terms of sub-section (3) of Section 143 of the Act, in so far as it relates to aforesaid subsidiaries is based solely on the report of the other auditors.

Our opinion on the consolidated financial statements above and our report on other Legal and Regulatory Requirements below is not modified in respect of these matters.

# REPORT ON OTHER LEGAL AND REGULATORY REQUIREMENTS

1. With respect to the matters specified in clause (xxi) of paragraph 3 and paragraph 4 of the Companies (Auditor's Report) Order, 2020 ("the Order") issued by the Central Government in terms of Section 143(11) of the Act, according to the information and explanations given to us, and based on the CARO reports issued by us and the auditors of the respective companies included in the consolidated financial statements to which reporting under CARO is applicable, as provided to us by the Management of the Parent Company, we report that there are no qualifications or adverse remarks by the respective auditors in the CARO reports of the said respective companies included in the consolidated financial statements except following:

Sr. No.	Name	Nature of Relationship	Clause number of the CARO report which is qualified or is adverse	Remarks
1	Tamboli Metaltech Private Limited	Wholly-owned subsidiary	(xvii)	Cash losses
2	Tamboli Profiles Private Limited	Wholly-owned subsidiary	(xvii)	Cash losses

- 2. As required by Section 143(3) of the Act, based on our audit and on the consideration of the reports of the other auditors on the separate financial statements of the subsidiaries referred to in the Other Matters section above we report, to the extent applicable that:
  - We have sought and obtained all the information and explanations which to the best of our knowledge and belief were necessary for the purpose of our audit;
  - b) In our opinion, proper books of account as required by law have been kept so far as it appears from our examination of those books;
  - c) The consolidated balance sheet, the consolidated statement of profit and loss including other comprehensive income, the consolidated statement of changes in equity and the consolidated cash flow statement dealt with by this report are in agreement with the books of account;
  - d) In our opinion, the aforesaid consolidated financial statements comply with the Accounting Standards specified under Section 133 of the Act, read with Rule 7 of the Companies (Accounts) Rules, 2015;

- e) On the basis of written representations received from the directors as on 31st March 2024, and taken on record by the Board of Directors of the Parent Company and its subsidiary companies incorporated in India, none of the directors is disqualified as on 31st March 2024, from being appointed as a director in terms Section 164(2) of the Act;
- f) With respect to the adequacy of internal financial controls over financial reporting of the Company and operating effectiveness of such controls, our separate report in **Annexure A** may be referred;
- g) With respect to the other matters to be included in the Auditor's Report in accordance with requirements of Section 197(16) of the Act, as amended, in our opinion and to the best of our information and according to the explanations given to us and according to the reports of the statutory auditors of the subsidiary companies incorporated in India, remuneration paid by the Parent Company and its subsidiary companies incorporated in India, to its directors during the year is in accordance with the provisions of Section 197 of the Act.

With respect to the other matters to be included in the Auditor's Report in accordance with Rule 11 of the Companies (Audit and Auditors) Rules, 2014, in our opinion and to the best of our information and according to the explanation given to us:

Strategic Review

- The consolidated financial statements disclose the impact of pending litigations on its consolidated financial position of the Group;
- The Group did not have any long-term contracts including derivatives contracts for which there were any material foreseeable losses;
- There has been no delay in transferring the amounts, required to be transferred, to the Investor Education and Protection Fund by the Parent Company and its subsidiaries incorporated in India.
- The respective managements of the Parent Company and its subsidiaries, has represented that, to the best of its knowledge and belief, as disclosed in the note no. 40(h) to the accounts, no funds have been advanced or loaned or invested (either from borrowed funds or share premium or any other sources or kind of funds) by the Company to or in any other person or entity, including foreign entities ("Intermediaries"), with the understanding, whether recorded in writing or otherwise, Intermediary that the whether, directly or indirectly lend or invest in other persons or entities identified in any manner whatsoever by or on behalf of the Company ("Ultimate Beneficiaries") or provide any guarantee, security or the like on behalf of the Ultimate Beneficiaries: and
  - The respective managements of the Parent Company and its subsidiaries, as disclosed in the

- note no. 40(i) to the accounts, no funds have been received by the Company from any person or entity, including foreign entities ("Funding Parties"), with the understanding, whether recorded in writing or otherwise, that the Company shall, whether, directly or indirectly, lend or invest in other persons or entities identified in any manner whatsoever by or on behalf of the Funding Party ("Ultimate Beneficiaries") or provide any guarantee, security or the like on behalf of the Ultimate Beneficiaries:
- Based on such audit procedures that have been considered reasonable and appropriate in the circumstances, nothing has come to our notice that has caused us to believe that the representations under sub-clause (a) and (b) above. contain any material misstatement.
- The dividend declared or paid during the year by the Parent Company and its subsidiaries incorporated in India are in compliance with Section 123 of the Act.
- Based on our examination which included compliance test and test checks and those performed by the respective auditors of the subsidiaries which are incorporated in India whose financial statements have been audited under the Act, the Company and its subsidiaries have used the accounting software for maintaining books of account which has a feature of recording audit trail (edit log) facility and the same has been operated throughout the year for all transactions recorded in the software. Further, during the course of our audit, we did not come across any instance of audit trail feature being tampered with. However, in case of the Parent Company and two subsidiaries, the audit trail generated by the software does not give all the required information. The management of the respective companies are under the process of taking necessary steps to implement a complete audit trail.

For PARK&COMPANY

Chartered Accountants FRN: 116825W

#### **ASHISH DAVE**

Partner Membership No. 170275 UDIN: 24170275BKGFFA9271

# **Annexure-A**

#### To the Independent Auditors' Report

(Referred to in paragraph 2(f) under 'Report on Other Legal and Regulatory Requirements' Section of our report of even date)

In conjunction with our audit of the consolidated financial statements of the Company as of and for the year ended 31st March, 2024, we have audited the internal financial controls over financial reporting of **Tamboli Industries Limited** ("the Parent Company") (formerly known as "Tamboli Capital Limited") and its wholly-owned subsidiaries (the Parent Company and its subsidiaries together referred to as "the Group") which are companies incorporated in India.

# MANAGEMENT'S RESPONSIBILITY FOR INTERNAL FINANCIAL CONTROLS

The respective Board of Directors of the Parent Company and its subsidiary companies, which are companies incorporated in India, are responsible for establishing and maintaining internal financial controls based on the internal control over financial reporting criteria established by the Parent Company considering the essential components of internal control stated in the Guidance Note on Audit of Internal Financial Controls over Financial Reporting ("the Guidance Note") issued by the Institute of Chartered Accountants of India ("the ICAI"). These responsibilities include the design, implementation and maintenance of adequate internal financial controls that were operating effectively for ensuring the orderly and efficient conduct of its business, including adherence to the respective Company's policies, the safeguarding of its assets, the prevention and detection of frauds and errors, the accuracy and completeness of the accounting records, and the timely preparation of reliable financial information, as required under the Companies Act, 2013.

# **AUDITORS' RESPONSIBILITY**

Our responsibility is to express an opinion on the Group's internal financial controls over financial reporting based on our audit. We conducted our audit in accordance with the Guidance Note and the Standards on Auditing, issued by the ICAI and prescribed under Section 143(10) of the Companies Act, 2013, to the extent applicable to an audit of internal financial controls. Those Standards and the Guidance Note require that we comply with ethical requirements and plan and perform the audit to obtain reasonable assurance about whether adequate internal financial controls over financial reporting was established and maintained and if such controls operated effectively in all material respects.

Our audit involves performing procedures to obtain audit evidence about the adequacy of the internal financial controls system over financial reporting and their operating effectiveness. Our audit of internal financial controls over financial reporting included obtaining an understanding of internal financial controls over financial reporting, assessing the risk that a material weakness exists, and testing and evaluating

the design and operating effectiveness of internal control based on the assessed risk. The procedures selected depend on the auditors' judgement, including the assessment of the risks of material misstatement of the financial statements, whether due to fraud or error.

We believe that the audit evidence we have obtained and the audit evidence obtained by the other auditors of the subsidiary companies, which are companies incorporated in India, in terms of their reports referred to in the Other Matters paragraph below, is sufficient and appropriate to provide a basis for our audit opinion on the internal financial controls system over financial reporting of the Parent Company and its subsidiary companies, which are companies incorporated in India.

# MEANING OF INTERNAL FINANCIAL CONTROLS OVER FINANCIAL REPORTING

A Group's internal financial control over financial reporting is a process designed to provide reasonable assurance regarding the reliability of financial reporting and the preparation of consolidated financial statements for external purposes in accordance with generally accepted accounting principles. A Group's internal financial control over financial reporting includes those policies and procedures that:

- Pertain to the maintenance of records that, in reasonable detail, accurately and fairly reflect the transactions and dispositions of the assets of the Group;
- (2) Provide reasonable assurance that transactions are recorded as necessary to permit preparation of consolidated financial statements in accordance with generally accepted accounting principles, and that receipts and expenditures of the Group are being made only in accordance with authorisations of management and directors of the respective companies included in the Group; and
- (3) Provide reasonable assurance regarding prevention or timely detection of unauthorised acquisition, use, or disposition of the Group's assets that could have a material effect on the financial statements.

# INHERENT LIMITATIONS OF INTERNAL FINANCIAL CONTROLS OVER FINANCIAL REPORTING

Because of the inherent limitations of internal financial controls over financial reporting, including the possibility of collusion or improper management override of controls, material misstatements due to error or fraud may occur and not be detected. Also, projections of any evaluation of the internal financial controls over financial reporting to future periods are subject to the risk that the internal financial control over financial reporting may become inadequate because of changes in conditions, or that the degree of compliance with the policies or procedures may deteriorate.

#### **OPINION**

In our opinion, the Parent Company and its subsidiaries which are companies incorporated in India, have, in

all material respects, an adequate internal financial controls system over financial reporting and such internal financial controls over financial reporting were operating effectively as at 31st March, 2024, based on the internal control over financial reporting criteria established by the Group considering the essential components of internal control stated in the Guidance Note issued by the ICAI.

#### **OTHER MATTERS**

Our aforesaid report under Section 143(3)(i) of the Act on the adequacy and operating effectiveness of the internal controls over financial reporting in so far as it relates to subsidiaries, is based solely on the corresponding reports of the statutory auditors of these subsidiaries. Our opinion is not modified in respect of this matter.

For **PARK & COMPANY**Chartered Accountants

FRN: 116825W

**ASHISH DAVE** 

Partner Membership No. 170275 UDIN: 24170275BKGFFA9271

Place: Bhavnagar Date: May 28, 2024



# **Consolidated Balance Sheet**

As at March 31, 2024

(₹ in lacs)

Particulars	Note No.	As at 31st March 2024	As at 31st March 2023
ASSETS:			
Non-Current Assets			
Property, plant and equipment	2	3,119.04	2,895.28
Capital work-in-progress	2	76.44	81.32
Right to use of assets	3	168.55	170.47
Intangible assets	4	52.83	13.77
Goodwill		2,650.60	2,650.60
Financial assets		2,000.00	
Investments	5	1.10	1.10
Loans	6	9.04	5.58
Other financial assets	7	875.17	1,523.30
Deferred Tax assets (Net)	19	-	0.73
Other non-current assets	8	12.40	145.99
Other non-current assets		6,965.17	7,488.14
Current Assets		0,303.17	1,400.14
Inventories	9	1,203.13	1,473.82
Financial assets	9	1,200.13	1,41 3.02
Trade receivables	10	1,842.02	1,053.42
•		355.63	520.32
Cash and cash equivalents	11	••••••••••••••••••••••••••••••	
Other bank balances	12	1,283.25	208.05
Loans	6	6.17	15.81
Other financial assets	7	50.26	214.90
Current tax assets (net)	13	604.24	751.69
Other current assets	8	261.78 <b>5,606.48</b>	182.59 <b>4,420.60</b>
Total Assets		12,571.65	11,908.74
EQUITY AND LIABILITIES:			
Equity			
Equity share capital	14	992.00	992.00
Other equity	15	9,998.13	9,345.66
		10,990.13	10,337.66
Liabilities			
Non-current liabilities			
Financial liabilities			
Borrowings	16	261.83	35.67
Other financial liabilities	17	5.68	12.57
Provisions	18	40.10	37.73
Deferred tax liabilities (net)	19	8.44	-
Other non-current liabilities	20	-	_
		316.05	85.97
Current liabilities		<u></u>	
Financial liabilities			
Borrowings	16	29.74	101.30
Trade payables	21		
Total outstanding dues to micro small enterprises		125.96	72.40
Total outstanding dues of creditors other than micro small enterprises		201.76	228.84
Other financial liabilities	17	132.92	123.47
Other current liabilities	20	33.70	93.24
Current tax liabilities (net)	13	600.98	739.00
Provisions	18	140.41	126.86
		1,265.47	1,485.11
Total Liabilities		12,571.65	11,908.74

The accompanying notes are an integral part of these Financial Statements.

As per our Report of even date.

For PARK&COMPANY

Chartered Accountants

ASHISH DAVE

FOR AND ON BEHALF OF THE BOARD

Vaibhav B. Tamboli DIRECTOR DIN: 00146081

Anand B. Shah DIRECTOR DIN: 00509866

Place: Bhavnagar Dated: May 28, 2024

**V.H. Pathak - CFO** DIN: 09391337 P.D. Jasani - CS PAN: ASJPJ1047M

# **Consolidated Profit & Loss Statement**

For the year ended March 31, 2024

(₹ in lacs)

			(* 111 16/00)
Particulars	Note No.	As at 31 <sup>st</sup> March 2024	As at 31 <sup>st</sup> March 2023
REVENUE:			
Revenue from Operations (net)	22	7,506.16	8,307.98
Other Income	23	119.19	244.64
Total Revenue		7,625.35	8,552.62
EXPENSES:			
Cost of material consumed	24	913.35	1,153.88
Purchases of stock-in-trade		28.05	27.13
Change in inventories	25	216.35	223.47
Employee benefits expense	26	1,349.01	1,196.95
Finance Costs	27	20.03	106.18
Depreciation and amortization expenses	28	436.84	435.29
Other expenses	29	3,599.07	3,912.86
Total Expenses		6,562.70	7,055.76
Profit Before Exceptional Items and tax		1,062.65	1,496.86
Exceptional Items		-	_
Profit Before Tax		1,062.65	1,496.86
Tax Expense			
Current Tax	13	299.42	437.44
Earlier Years' Tax		1.11	3.01
Deferred		9.49	1.19
Profit after tax from continuing operations		752.63	1,055.22
Other comprehensive income:			
Items that will not be reclassified to profit or loss			
a. Remeasurements of defined benefits liabilities/(asset)		(1.28)	3.09
b. Tax Impacts on the above		0.32	(0.78)
Items that may be reclassified to profit or loss		-	_
Other comprehensive income the year		0.96	2.31
Total comprehensive income the year		751.67	1,057.53
Basic and diluted earning per share	30	7.59	10.64
Face Value per Equity Share (₹)		10.00	10.00

The accompanying notes integral part of these Financial Statements.

As per our Report of even date.

For PARK&COMPANY Chartered Accountants

FOR AND ON BEHALF OF THE BOARD

**ASHISH DAVE** Partner

Vaibhav B. Tamboli DIRECTOR DIN: 00146081

Anand B. Shah **DIRECTOR** DIN: 00509866

Place: Bhavnagar Dated: May 28, 2024 V.H. Pathak - CFO DIN: 09391337

P.D. Jasani - CS PAN: ASJPJ1047M



# **Consolidated Cash Flow Statement**

For the year ended March 31, 2024

(₹ in lacs)

_							(CITTACS)
		2	023-2024		2	022-2023	
Α	Cash Flow from operating activities:						
	Net Profit for the year		752.63			1,055.22	
	Adjustments for:		_				
	Depreciation	436.84			435.29		
	Income tax expenses	310.02			441.64		
	Reversal of impairment of loss on trade receivables	-			11.38		
	Provision for doubtful debts	(3.81)			· · · · · · · · · · · · · · · · · · ·		
	Loss/(Profit) on disposal of property, plant & equipments	4.79			(11.30)		
	Finance cost	20.03	767.87		106.18	983.19	
	Operating Profit Before Working Capital Changes		1,520.50			2,038.41	
	Movements in working capital:					<u>.</u>	
	Trade receivables	(784.79)			813.93	<u>.</u>	
	Loans and advances and other	(256.25)			(722.72)	·····	
	financial assets				······································		
	Other current and non-current assets	54.40			230.86	·····	
	(Increase)/decrease in inventories	270.69			270.53		
	Provisions	14.64			1.31		
	Other current and non-current liabilities	(59.54)			14.67	·····	
	Decrease in trade and other payables	29.48	(731.37)		(77.27)	531.31	
	Cash Generated From Operations		789.13			2,569.72	
	Income Tax Paid	(291.10)	(291.10)		(473.52)	(473.52)	
	Net Cash generated by operating activities	······		498.03			2,096.20
В	Cash Flow from investing activities:				· · · · · · · · · · · · · · · · · · ·	<u>.</u>	
	Payment for property, plant and equipments		(774.13)		· · · · · · · · · · · · · · · · · · ·	(606.15)	
	Sale of property, plant and equipment		76.48		· · · · · · · · · · · · · · · · · · ·	92.09	
	Interest received		-		· · · · · · · · · · · · · · · · · · ·	-	
	Net Cash (used in)/generated from investing activities			(697.65)			(514.06)
С	Cash Flow from financing activities:	<u>.</u>				<u>.</u>	
	Repayment of borrowings		(71.56)		······································	(1,233.44)	
	Proceeds from borrowings		226.16		· · · · · · · · · · · · · · · · · · ·	·····	
	Interest Paid		(20.02)			(106.18)	
	Dividend paid		(99.64)		· · · · · · · · · · · · · · · · · · ·	(98.93)	
	Net Cash used in financing activities	<u>.</u>		34.93		<u>.</u>	(1,438.55)
	Net Increase in cash and cash equivalents			(164.69)			143.59
	Cash and cash equivalents as at beginning of the year			520.32			376.73
	Cash and cash equivalents as at end of the year			355.63			520.32

As per our Report of even date.

For PARK&COMPANY Chartered Accountants

Partner

ASHISH DAVE

V.H. Pathak - CFO Place: Bhavnagar **Dated:** May 28, 2024

FOR AND ON BEHALF OF THE BOARD

Vaibhav B. Tamboli DIRECTOR DIN: 00146081

Anand B. Shah DIRECTOR DIN: 00509866

DIN: 09391337

P.D. Jasani - CS PAN: ASJPJ1047M

# **Consolidated Statement of Changes in Equity**

For the year ended March 31, 2024

#### A. SHARE CAPITAL

(₹ in lacs)

Particulars	31st March 2024	31st March 2023
At the beginning of the year	992.00	992.00
Changes in equity share capital during the year	-	-
At the end of the year	992.00	992.00

#### **B. OTHER EQUITY**

(₹ in lacs)

Particulars	Reserves ar	nd surplus	Other	Total
	General reserve	Retained	comprehensive Income Acturial gain/(loss)	
As at 1 <sup>st</sup> April 2022	5,312.40	3,077.68	(2.75)	8,387.33
Profit for the year	-	1,055.22	-	1,055.22
Other comprehensive income for the year (net of tax)	-	-	2.31	2.31
Transfer from retained earnings to general reserve	194.76	(194.76)	-	-
Final dividend, declared and paid during the year	-	(99.20)	-	(99.20)
As at 31st March 2023	5,507.16	3,838.94	(0.44)	9,345.66
Profit for the year	-	752.63	-	752.63
Other comprehensive income for the year (net of tax)	-	-	(0.96)	(0.96)
Transfer from retained earnings to general reserve	-	-	-	-
Final dividend, declared and paid during the year	-	(99.20)	-	(99.20)
As at 31st March 2024	5,507.16	4,492.37	(1.40)	9,998.13

The accompanying notes integral part of these Financial Statements.

For **PARK & COMPANY** Chartered Accountants FOR AND ON BEHALF OF THE BOARD

Chartered Accountants

ASHISH DAVE
Partner

Vaibhav B. Tamboli
DIRECTOR
DIN: 00146081

Anand B. Shah DIRECTOR DIN: 00509866

Place: BhavnagarV.H. Pathak - CFOP.D. Jasani - CSDated: May 28, 2024DIN: 09391337PAN: ASJRJ1047M

# Notes forming part of the Consolidated Financial Statements

For the year ended 31st March 2024

#### **Company Information**

Tamboli Industries Limited (formerly known as "Tamboli Capital Limited") ("the Company/Parent Company") is a public limited Company domiciled in India and incorporated on 17th April, 2008 under the provisions of the Companies Act applicable in India. The Company is engaged in investment and trading activities. The registered office of the Company is located at Mahavir Palace, 8-A, Kalubha Road, Bhavnagar - 364 002. The equity shares of the Company are listed on the Bombay Stock Exchange (BSE).

The consolidated financial statements ('the financial statements") were authorized for issue in accordance with the resolution of the Board of Directors on 28th May, 2024.

# 1. BASIS OF PREPARATION, MEASUREMENT AND SIGNIFICANT ACCOUNTING POLICIES

#### 1.1 Basis of preparation and measurement:

These consolidated financial statements have been prepared in accordance with the Indian Accounting Standards (hereinafter referred to as the 'Ind AS') as notified by Ministry of Corporate Affairs pursuant to Section 133 of the Companies Act, 2013 and the Companies (Indian Accounting Standards) Rules, 2015, as applicable.

The consolidated financial statements have been prepared on accrual and going concern basis. The accounting policies are applied consistently to all the periods presented in the financial statements. All assets and liabilities have been classified as current or non-current as per the Group's normal operating cycle and other criteria as set out in the Division II of Schedule III to the Companies Act, 2013. The Group adopts operating cycle based on the project period and accordingly, all project related assets and liabilities are classified into current and non-current. The Group considers 12 months as normal operating cycle.

The Group's financial statements are reported in Indian Rupees, which is also the Group's functional currency, and all values are rounded to the nearest lacs except otherwise indicated.

# 1.2 Basis for consolidation:

The consolidated financial statements are prepared using uniform accounting policies for like transactions and other events in similar circumstances. If a member of the group uses accounting policies other than those adopted in the consolidated financial statements, appropriate adjustments are made to that group member's financial statements in preparing the

consolidated financial statements to ensure conformity with the group's accounting policies.

The financial statements of the subsidiary used for the purpose of consolidation are drawn up to same reporting date as that of the Parent Company.

The consolidated financial statements present the consolidated accounts of the Company along with its following subsidiaries:

Ent	tity	Proportion of Ownership Interest as at 31 <sup>st</sup> March 2024
1	Tamboli Castings Limited	100.00%
2	Tamboli Metaltech Private Limited	100.00%
3	Tamboli Profiles Private Limited	100.00%

The consolidated financial statements have been prepared on the following basis:

#### **Subsidiaries**

- a) A subsidiary is an entity over which the Company has control. The Company controls an entity when the Company is exposed to, or has rights to, variable returns from its involvement with the entity and has the ability to affect those returns through its power to direct the relevant activities of the entity. Subsidiaries are fully consolidated from the date on which control is transferred to the Company.
- b) The Company combines the financial statements of the Parent Company and its wholly-owned subsidiaries on a line by line basis, adding together like items of assets, liabilities, equity, income and expenses. Inter-Company transactions, balances and unrealized gains on transactions among the Group are eliminated. Unrealized losses are also eliminated unless the transaction provides evidence of an impairment of the transferred asset. Accounting policies of subsidiaries are consistent with the policies adopted by the Parent Company.
- c) A change in the ownership interest of a subsidiary, without loss of control, is accounted for as an equity transaction. If the Company loses control over a subsidiary, it derecognizes the assets, liabilities, carrying amount of any non-controlling interests and the cumulative translation differences recorded in equity.

# 1.3 Material accounting policies

#### a. System of accounting

The financial statements of the Group are prepared in accordance with Indian Accounting Standards (Ind AS), under the historical cost convention on the accrual basis as per the provisions of Companies Act, 2013 ("Act"), except in case of significant uncertainties.

#### b. Key accounting estimates

The preparation of the financial statements, in conformity with the recognition and measurement principles of Ind AS, requires the management to make estimates and assumptions in the application of accounting policies that affect the reported amounts of assets, liabilities, income, expenses and disclosure of contingent liabilities as at the date of financial statements and the results of operation during the reported period. Although these estimates are based upon management's best knowledge of current events and actions, actual results could differ from these estimates which are recognised in the period in which they are determined.

The Group based its assumptions and estimates on parameters available when the financial statements were prepared. Existing circumstances and assumptions about future developments, however, may change due to market changes or circumstances arising that are beyond the control of the Group. Such changes are reflected in the financial statements in the period in which changes are made and, if material, their effects are disclosed in the notes to the financial statements.

Estimates and judgements are regularly revisited. Estimates are based on historical experience and other factors, including futuristic reasonable information that may have a financial impact on the Group.

#### c. Property, plant and equipment

- (i) Property, plant and equipment are stated at historical cost of acquisition including attributable interest and finance costs, if any, till the date of acquisition/installation of the assets less accumulated depreciation and accumulated impairment losses, if any.
- (ii) Subsequent expenditure relating to property, plant and equipment is capitalised only when it is probable that future economic benefits associated with the item will flow to the Group and the cost of the item can be measured reliably. All other repairs and maintenance costs are charged to the statement of profit and loss as incurred.
- (iii) The cost and related accumulated depreciation are eliminated from the financial statements, either on disposal or when retired from active use and the resultant gain or loss are recognised in the statement of profit and loss.

- (iv) On transition to Ind AS, the Group has opted to continue with the carrying values measured under the previous GAAP as at 1st April 2018 of its property, plant and equipment and use that carrying value as the deemed cost of the property, plant and equipment on the date of transition i.e. 1st April 2018.
- (v) The Group depreciates property, plant and equipment on straight line method over the estimated useful life prescribed in Schedule II of the Companies Act, 2013 from the date the assets are ready for intended use after considering the residual value.

#### d. Investments and financial assets

Financial assets are recognised when the Group becomes a party to the contractual provisions of the instrument.

On initial recognition, a financial asset is recognised at fair value, in case of financial assets which are recognised at fair value through profit and loss (FVTPL), its transaction costs are recognised in the statement of profit or loss. In other cases, the transaction costs are attributed to the acquisition value of financial asset. However, trade receivables that do not contain a significant financing component are measured at transaction price.

Financial assets are subsequently classified measured at:

- amortised cost;
- fair value through profit and loss (FVTPL);
- fair value through other comprehensive income (FVOCI).

Financial assets are not reclassified subsequent to their recognition except if and in the period the Group changes its business model for managing financial assets.

Financial asset is derecognised only when the Group has transferred the rights to receive cash flows from the financial asset. Where the entity has transferred the asset, the Group evaluates whether it has transferred substantially all risks and rewards of ownership of the financial asset. In such cases, financial asset is derecognised.

In accordance with Ind AS 109, the Group applies the expected credit loss ("ECL") model for measurement and recognition of impairment loss on financial assets and credit risk exposures. The Group follows 'simplified approach' for recognition of impairment loss allowance on trade receivables. Simplified approach does not require the Group to track changes in credit risk. Rather, it recognises impairment loss allowance based on lifetime ECL at each reporting date, right from its

initial recognition. For recognition of impairment loss on other financial assets and risk exposure, the Group determines that whether there has been a significant increase in the credit risk since initial recognition.

#### e. Inventories

- (i) Raw materials and stores and spares are valued at weighted average cost, including all charges in bringing the materials to the present location, or net realizable value, whichever is lower.
- (ii) Finished goods and work-in-progress are valued at material cost plus direct expenses and appropriate value of overheads or net realizable value, whichever is lower.
- (iii) Obsolete, slow moving and defective inventories are written off/valued at net realisable value during the year as per policy consistently followed by the Group.

#### f. Cash and cash equivalents

Cash and cash equivalents in the balance sheet comprises of balance with banks and cash on hand and short term deposits with an original maturity of three month or less, which are subject to insignificant risks of changes in value.

#### g. Trade receivables

A receivable is classified as a trade receivable if it is in respect of the amount due on account of goods sold or services rendered in the normal course of business. Trade receivables are recognised initially at their transaction price and subsequently measured net of any expected credit losses.

#### h. Financial liabilities

- (i) Financial liabilities are recognised when the Group becomes a party to the contractual provisions of the instrument. Financial liabilities are initially measured at the amortised cost unless at initial recognition, they are classified as fair value through profit and loss.
- (ii) Financial liabilities are subsequently measured at amortised cost using the Effective Interest Rate (EIR) method. Financial liabilities carried at fair value through profit and loss are measured at fair value with all changes in fair value recognised in the statement of profit and loss.
- (iii) Financial liabilities are derecognised when the obligation specified in the contract is discharged, cancelled or expires.

#### i. Trade payables

A payable is classified as a trade payable if it is in respect of the amount due on account of goods purchased or services received in the normal course of business. These amounts represent liabilities for goods and services provided to the Group prior to the end of the financial year which are unpaid. These amounts are unsecured and are usually settled as per the payment

terms. Trade and other payables are presented as current liabilities unless payment is not due within 12 months after the reporting period.

#### j. Revenue recognition

- (i) Revenue towards satisfaction of a performance obligation is measured at the amount of transaction price (net of variable consideration) allocated to that performance obligation. The transaction price of goods sold and services rendered is net of variable consideration on account of various discounts and schemes offered by the Group as part of contract.
- (ii) Revenue is measured based on transaction price, which is the fair value of the consideration received or receivable, stated net of discounts, return and goods & service tax. Transaction price is recognised based on the price specified in the contract, net of the estimated sales incentives/discounts.
- (iii) Domestic sales are accounted for on dispatch from point of sale corresponding to transfer of significant risks and rewards of ownership to the buyer. Export sales are recognised on the date of mate's receipt/shipped on board signifying transfer of risks and rewards of ownership to the buyer as per terms of sales and initially recorded at the relevant exchange rates prevailing on the date of transaction.
- (iv) Export incentives are accounted for on export of goods if the entitlements can be estimated with reasonable accuracy ad conditions precedent to claim are reasonably expected to be fulfilled.
- (v) Revenue in respect of other income is recognised on accrual basis. However, where the ultimate collection of the same lacks reasonable certainty, revenue recognition is postponed to the extent of uncertainty.

#### k. Borrowing costs

Borrowing costs consist of interest and other costs that the Group incurs in connection with the borrowing of funds. Also, the effective interest rate amortisation is included in finance costs. Borrowing costs relating to acquisition, construction or production of a qualifying asset which takes substantial period of time to get ready for its intended use are added to the cost of such asset to the extent they relate to the period till such assets are ready to be put to use. All other borrowing costs are expensed in the statement of profit and loss in the period in which they occur.

#### I. Impairment of non financial assets

As at each reporting date, the Group assesses whether there is an indication that a non-financial asset may be impaired and also whether there is an indication of reversal of impairment loss recognised in the previous periods. If any indication exists, or when annual impairment testing for an asset is required, the Group determines the recoverable amount and impairment

loss is recognised when the carrying amount of an asset exceeds its recoverable amount. If the amount of impairment loss subsequently decreases and the decrease can be related objectively to an event occurring after the impairment was recognised, then the previously recognised impairment loss is reversed through the statement of profit and loss.

#### m. Taxation

- (i) Current income tax is recognised based on the estimated tax liability computed after taking credit for allowances and exemptions in accordance with the Income Tax Act, 1961. Current income tax assets and liabilities are measured at the amount expected to be recovered from or paid to the taxation authorities. The tax rates and tax laws used to compute the amount are those that are enacted or substantively enacted, at the reporting date.
- Deferred tax is determined by applying the balance sheet approach. Deferred tax assets and liabilities are recognised for all deductible temporary differences between the financial statements' carrying amount of existing assets and liabilities and their respective tax base. Deferred tax assets and liabilities are measured using the enacted tax rates or tax rates that are substantively enacted at the reporting date. The effect on deferred tax assets and liabilities of a change in tax rates is recognised in the period that includes the enactment date. Deferred tax assets are only recognised to the extent that it is probable that future taxable profits will be available against which the temporary differences can be utilised. Such assets are reviewed at each reporting date to reassess realisation. Deferred tax assets and liabilities are offset when there is a legally enforceable right to offset current tax assets and liabilities.

#### n. Foreign currency transactions

- (i) Items included in the financial statements are measured using the currency of primary economic environment in which the Company operates ("the functional currency"). The financial statements are presented in Indian Rupee (INR), which is the Company's functional and presentation currency.
- (ii) Foreign currency transactions are initially recorded in the reporting currency at foreign exchange rate on the date of the transaction.
- (iii) Monetary items of current assets and current liabilities denominated in foreign currencies are reported using the closing rate at the reporting date. Non-monetary items which are carried in terms of historical cost denominated in a foreign currency are reported using the exchange rate at the date of the transaction.
- (iv) The gain or loss on decrease/increase in reporting currency due to fluctuations in foreign exchange rates are recognised in the statement of profit or loss.

#### o. Employee benefit expenses

- (i) Contributions to defined contribution schemes such as provident fund, employees' state insurance, labour welfare fund etc. are charged as an expense based on the amount of contribution required to be made as and when services are rendered by the employees. These benefits are classified as defined contribution schemes as the Group has no further obligations beyond the monthly contributions.
- (ii) The Group provides for gratuity which is a defined benefit plan, the liabilities of which are determined based on valuations, as at the reporting date, made by an independent actuary using the projected unit credit method. Re-measurement comprising of actuarial gains and losses, in respect of gratuity are recognised in the other comprehensive income in the period in which they occur. The classification of the Group's obligation into current and non-current is as per the actuarial valuation report.
- (iii) The employees are entitled to accumulate leave subject to certain limits, for future encashment and availment, as per the policy of the Group. The liability towards such unutilised leave as at the end of each balance sheet date is determined based on independent actuarial valuation and recognised in the Statement of Profit and Loss.

#### p. Earnings per share

- (i) Basic earnings per share is computed by dividing the net profit or loss for the period attributable to the equity shareholders of the Group by the weighted average number of equity shares outstanding during the period. The weighted average number of equity shares outstanding during the period and for all periods presented is adjusted for events, such as bonus shares, other than the conversion of potential equity shares that have changed the number of equity shares outstanding, without a corresponding change in resources.
- (ii) For the purpose of calculating diluted earning per share, the net profit or loss for the period attributable to the equity shareholders and the weighted average number of equity shares outstanding during the period is adjusted for the effects of all dilutive potential equity shares.

#### q. Leases

The Group, as a lessee, recognises a right-of-use asset for its leasing arrangements, if the contract conveys the right to control the use of an identified asset.

The contract conveys the right to control the use of an identified asset, if it involves the use of an identified asset and the Group has substantially all of the economic benefits from use of the asset and has right to direct the use of the identified asset. The cost of the right-of-use asset shall comprise of the amount of the initial measurement of the lease liability

0

adjusted for any lease payments made at or before the commencement date plus any initial direct costs incurred. The right-of-use assets is subsequently measured at cost less any accumulated depreciation, accumulated impairment losses, if any and adjusted for any remeasurement of the lease liability. The right-of-use assets is depreciated using the straight-line method from the commencement date over the shorter of lease term or useful life of right-of-use asset.

#### r. Provisions and contingent liabilities

The Group creates a provision when there is present obligation, legal or constructive, as a result of past events that probably requires an outflow of resources and a reliable estimate can be made of the amount of obligation.

Disclosure of contingent liability is made when there is a possible obligation arising from past events, the existence of which will be confirmed only by the occurrence or non-occurrence of one or more uncertain future events not wholly within the control of the Group or a present obligation that arises from past events where it is either not probable that an outflow of resources embodying economic benefits will be required to settle or a reliable estimate of amount cannot be made. Contingent assets are neither recognised nor disclosed in the financial statements.

#### s. Segment reporting

Operating Segments are reported in manner which is consistent with the internal reporting system of the Group. The Chief Operating Decision Maker (CODM) is responsible for allocating the resources and reviews performance.

# Property, plant and equipment

(₹ in lacs)

							( <b>\</b> 1111aC3)
Particulars	Freehold land	Buildings	Plant & Equipments	Office Equipment	Furniture & Fixture	Vehicles	Total
Cost/deemed cost							
As at 1 <sup>st</sup> April 2022	172.45	1,397.80	5,305.73	388.86	40.57	248.17	7,553.58
Additions	3.34	-	555.34	3.14	1.38	-	563.20
Disposals	(48.93)	-	(27.64)	(0.92)	-	(44.37)	(121.86)
As at 31st March 2023	126.86	1,397.80	5,833.43	391.08	41.95	203.80	7,994.92
Additions	-	-	668.19	9.14	1.15	53.25	731.73
Disposals	-	(6.47)	(173.33)	-	-	(25.57)	(205.37)
As at 31st March 2024	126.86	1,391.33	6,328.29	400.22	43.10	231.48	8521.28
Depreciation and impairment							
As at 1 <sup>st</sup> April 2022	-	426.41	3,843.78	293.82	33.06	115.62	4,712.69
Depreciation charged	-	40.15	321.63	44.23	1.92	20.09	428.02
Disposals	-	-	(4.62)	(0.87)	-	(35.58)	(41.07)
As at 31st March 2023	-	466.56	4,160.79	337.18	34.98	100.13	5,099.64
Depreciation charged	-	40.12	337.26	23.39	1.29	24.64	426.70
Disposals	-	(2.01)	(99.94)	-	-	(22.15)	(124.10)
As at 31st March 2024	-	504.67	4,398.11	360.57	36.27	102.62	5,402.24
Net carrying value		•					
As at 31st March 2023	126.86	931.24	1,672.64	53.90	6.97	103.67	2,895.28
As at 31st March 2024	126.86	886.66	1,930.18	39.65	6.83	128.86	3,119.04
	<b>.</b>	•		•	•		•

# Capital work-in-progress ageing schedule is as follow:

Particulars	Capital w	ork-in-progr	ess for a p	eriod of	Total
	Less than 1 Year	1-2 Years	2-3 Years	More than 3 Years	
31st March, 2024					
Projects in Progress	1.12	73.98	1.34	-	76.44
31st March, 2023					
Projects in Progress	79.98	1.34	-	-	81.32



# Right of use assets

(₹ in lacs)

Particulars	Building	Total
Gross carrying value		
As at 1st April, 2022	-	-
Adjustments on acquisition of subsidiaries	189.63	189.63
As at 31st March, 2023	189.63	189.63
Additions	-	-
Disposals	-	-
As at 31st March, 2024	189.63	189.63
Accumulated depreciation		
As at 1st April, 2022	17.24	17.24
Depreciation charged	1.92	1.92
As at 31st March, 2023	19.16	19.16
Depreciation charged	1.92	1.92
As at 31st March, 2024	21.08	21.08
Net Carrying value		
As at 31st March, 2023	170.47	170.47
As at 31st March, 2024	168.55	168.55

# NOTE NO. 4

# Intangible assets

Particulars	Technical Know-how	Computer Software	Total
Gross carrying value			
As at 1st April, 2022	53.46	14.84	68.30
Additions	-		=
Disposals	-		-
As at 31 <sup>st</sup> March, 2023	53.46	14.84	68.30
Additions	-	47.28	47.28
Disposals	-	_	-
As at 31st March, 2024	53.46	62.12	115.58
Accumulated depreciation			
As at 1st April, 2022	35.09	14.09	49.18
Depreciation charged	5.35	-	5.35
Disposals	-		-
As at 31st March, 2023	40.44	14.09	54.53
Depreciation charged	5.35	2.87	8.22
Disposals	-	-	-
As at 31st March, 2024	45.79	16.96	62.75
Net Carrying value			
As at 31st March, 2023	13.02	0.75	13.77
As at 31 <sup>st</sup> March, 2024	7.67	45.16	52.83

# Non-current investments

(₹ in lacs)

Particulars	Non-c	urrent	Current		
	31 <sup>st</sup> March 2024	31 <sup>st</sup> March 2023	31 <sup>st</sup> March 2024	31 <sup>st</sup> March 2023	
Investment valued at fair value through OCI					
Tamboli Chemico (India) Private Limited 11,000 equity shares of ₹ 10 each	1.10	1.10	-	-	
Total non-current investments	1.10	1.10	-	-	
Aggregate amount of unquoted investments	1.10	1.10	-	-	

# NOTE NO. 6

# Loans (Unsecured)

(₹ in lacs)

Particulars	Non-c	Non-current		rent
	31 <sup>st</sup> March 2024	31 <sup>st</sup> March 2023	31 <sup>st</sup> March 2024	31 <sup>st</sup> March 2023
Loans				
Unsecured considered good:				
Loan to others	9.04	5.58	6.17	15.81
Unsecured doubtful:				
Loan to others	4.66	13.66	-	-
Less: Provision for doubtful debts	(4.66)	(13.66)	-	-
Total loans	9.04	5.58	6.17	15.81

# NOTE NO.7

# Other financial assets

Particulars	Non-c	Non-current		rent
	31 <sup>st</sup> March 2024	31 <sup>st</sup> March 2023	31 <sup>st</sup> March 2024	31 <sup>st</sup> March 2023
Term deposits with maturity of more than 12 months*	842.65	1,502.68	-	-
Security deposits	22.90	20.62	-	-
Claim receivables	-	-	42.96	200.45
Interest receivables	9.62	-	7.30	14.45
Total other financial assets	875.17	1,523.30	50.26	214.90

<sup>\*</sup>under lien against bank guarantees and letter of credits ₹ 57.65 (₹ 337.92) lacs



# Other assets

(₹ in lacs)

Particulars	Non-c	Non-current		Current		
	31 <sup>st</sup> March 2024	31 <sup>st</sup> March 2023	31 <sup>st</sup> March 2024	31st March 2023		
Capital advances	8.15	144.63	-	-		
Prepaid expenses	4.25	1.36	47.48	45.46		
Input credit receivables	-	-	200.37	102.02		
Trade advances to suppliers	-	-	8.97	35.11		
Other advances	-	-	4.96	-		
Total other assets	12.40	145.99	261.78	182.59		

# NOTE NO. 9

# **Inventories**

(₹ in lacs)

Particulars	31st March 2024	31st March 2023
Stores & Spares	299.04	348.08
Raw materials	71.12	76.42
Finished goods	385.99	572.56
Work-in-progress	446.98	476.76
Total inventories	1,203.13	1,473.82

# NOTE NO. 10

# Trade receivables

(Unsecured, considered good unless otherwise stated)

Particulars	31st March 2024	31st March 2023
Unsecured, considered good	1,630.00	880.63
Unsecured, significant increase in credit risk	228.98	175.09
Unsecured, considered doubtful	-	-
Less: Loss allowance for doubtful debts	(16.96)	(2.50)
Total trade receivables	1,842.02	1,053.42

Financial Statements -

#### Note No. 10.1

# Trade receivables ageing schedule

(₹ in lacs)

Particular	Outstanding for the following period from due date of payment					Total
	<6 Months	6 months - 1 Year	1 - 2 Years	2 - 3 Years	>3 Years	
31st March, 2024						
Undisputed trade receivables - considered good	1,630.00	-	-	-	-	1,630.00
Undisputed trade receivables - which have significant increase in credit risk	159.12	69.86	-	-	-	228.98
Total	1,789.12	69.86	-	-	-	1,858.98
Less: Provision for doubtful debts						(16.96)
Total Trade receivables						1,842.02
31st March, 2023				_		
Undisputed trade receivables - considered good	880.83	-	-	-	-	880.83
Undisputed trade receivables - which have significant increase in credit risk	169.01	6.08	-	-	-	175.09
Total	1,049.84	6.08	-	-	-	1,055.92
<b>Less:</b> Provision for doubtful debts						(2.50)
Total Trade receivables						1,053.42

# NOTE NO. 11

# Cash and cash equivalents

(₹ in lacs)

Particulars	31 <sup>st</sup> March 2024	31st March 2023		
Balance with bank	146.79	231.46		
Short term deposits*	200.76	274.91		
Cash on hand	8.08	13.95		
Total cash and cash equivalents	355.63	520.32		

<sup>\*</sup>under lien against bank guarantees and letter of credits ₹ Nil (₹ 39.63) lacs

# NOTE NO. 12

# Other bank balances

Particulars	31st March 2024	31st March 2023
Other term deposits*	1,275.64	200.00
Unclaimed dividend accounts	7.61	8.05
Total other bank balances	1,283.25	208.05

<sup>\*</sup>There are no amounts due and outstanding to be credited to the Investor Education and Protection Fund as at 31st March.

<sup>\*</sup>under lien against bank guarantee and letter of credits ₹ 428.04 (₹ 58.42) lacs



#### Income tax assets

The following table provides the details of income tax assets and liabilities

(₹ in lacs)

Particulars	31st March 2024	31st March 2023
Income tax assets	604.24	751.69
Current income tax liabilities	(600.98)	(739.00)
Net balance	3.26	12.69
The gross movement in the current tax asset/(liability)		
Net current income tax asset at the beginning	12.69	(20.38)
Income tax paid (net of refunds)	291.10	405.85
Current income tax expense	300.53	508.82
Income tax on other comprehensive income	-	-
Net current income tax asset at the end	3.26	12.69

# NOTE NO. 14

# **Equity share capital**

(₹ in lacs)

Particulars	31st March 2024	31st March 2023
Authorised:		
2,00,00,000 (2,00,00,000) equity shares of ₹ 10 each	2,000.00	2,000.00
	2,000.00	2,000.00
Issued, Subscribed and Paid up		
99,20,000 equity shares of ₹ 10 each	992.00	992.00
Total equity share capital	992.00	992.00

- a. Equity shares issued as fully paid up bonus shares or otherwise than by cash during the preceding five years: NIL
- b. Reconciliation of equity shares outstanding at the beginning and at the end of the year:

Particulars	As on 31st March, 2024		As on 31st March, 2023	
	No. of Shares	₹ in lacs	No. of Shares	₹ in lacs
Equity Shares:				
Balance at the beginning of the year	99,20,000	992.00	99,20,000	992.00
Issued during the year	-	-	-	-
Balance at end of the year	99,20,000	992.00	99,20,000	992.00

c. Shares held by promoters and promoter groups:

Name of Shareholder	As at 31st March, 2024		As at 31st M	Change	
	Nos.	% of holding	Nos.	% of holding	(%)
Vaibhav B. Tamboli	40,03,900	40.36	39,53,900	39.86	1.26
Bharati Bipin Tamboli	8,02,475	8.09	8,02,475	8.09	-
Mebhav Investment Private Limited	2,24,600	2.26	2,24,600	2.26	-
Nikita V. Tamboli	48,000	0.48	48,000	0.48	-
Vaibhav B. Tamboli - HUF	1,62,037	1.63	1,62,037	1.63	-

c. Shares held by promoters and promoter groups: (Contd.)

Name of Shareholder	As at 31st M	larch, 2023	As at 31st M	larch, 2022	Change
	Nos.	% of holding	Nos.	% of holding	(%)
Vaibhav B. Tamboli	39,53,900	40.36	39,53,900	39.86	-
Bipin F. Tamboli - HUF	-	-	4,86,112	4.90	(100.00)
Bharati Bipin Tamboli	8,02,475	4.82	4,78,400	4.82	67.74
Mebhav Investment Private Limited	2,24,600	2.26	2,24,600	2.26	-
Nikita V. Tamboli	48,000	0.48	48,000	0.48	-
Vaibhav B. Tamboli - HUF	1,62,037	1.63	-	-	100.00
P A Subramanian	-	-	3,200	0.03	(100.00)
Annushri M. Tamboli	-	-	928	0.01	(100.00)

d. Shares held by each shareholder holding more than five percent shares:

Name of shareholder	31st Marc	h 2024	31st Marc	h 2023
	No. of Shares	% of holding	No. of Shares	% of holding
Vaibhav Bipin Tamboli	40,03,900	40.36	39,53,900	39.86
Bharati Bipin Tamboli	8,02,475	8.09	8,02,475	8.09

#### e. Rights, preferences and restrictions attached to shares

The Company has one class of equity shares having a face value of ₹ 10 each ranking pari pasu in all respect including voting rights and entitlement to dividend. Each holder of equity shares is entitled to one vote per share. Dividend proposed by the Board of Directors and approved by the shareholders in Annual General Meeting is paid to the shareholders.

### NOTE NO. 15

#### Other equity

		(₹ in lacs)
Particulars	31st March 2024	31st March 2023
General reserve		
Balance at the beginning of the year	5,507.16	5,312.40
Add: transferred from retained earnings	-	194.76
Balance at the end of the year	5,507.16	5,507.16
Retained earnings		
Balance at the beginning of the year	3,838.94	3,077.68
Profit for the year	752.63	1,055.22
Appropriations		
Transfer to general reserve	-	(194.76)
Final dividend, declared and paid during the year	(99.20)	(99.20)
Balance at the end of the year	4,492.37	3,838.94
Other components of equity		
Remeasurement of defined benefit plans (net of tax)	(1.40)	(0.44)
	(1.40)	(0.44)
Total other equity	9,998.13	9,345.66



#### General reserve:

The Company has transferred a portion of the net profit of the Company before declaring dividend to general reserve pursuant to earlier provision of Companies Act, 1956. Mandatory transfer to general reserve is not required under Companies Act, 2013 and the Company can optionally transfer any amount from the surplus of profit or loss to the General Reserve.

#### Retained earnings:

Retained earnings are the profits that the Company has earned till date, less transferred to general reserve, dividends or other distributions paid to shareholders.

#### Remeasurement of defined benefit plans:

The Company has recognised remeasurement gains/(loss) on defined benefit plans in OCI. These changes are accumulated within the OCI reserve within other equity. The Company transfers amount from this reserve to retained earnings when the relevant obligations are derecognized.

#### NOTE NO. 16

### **Borrowings**

(₹ in lacs)

Particulars	Non-c	urrent	Curi	rent
	31st March 2024 31st March 2023		31 <sup>st</sup> March 2024	31 <sup>st</sup> March 2023
Secured				
Term Loans from banks	261.83	00101	-	-
Working capital finance from banks			0.41	1.30
Current maturities of long term debts	-	-	29.33	100.00
Total borrowings	261.83	35.67	29.74	101.30

#### NOTE NO. 17

#### Other financial liabilities

(₹ in lacs)

Particulars	Non-c	urrent	Curr	ent
	31 <sup>st</sup> March 2024	31 <sup>st</sup> March 2023	31 <sup>st</sup> March 2024	31st March 2023
Security deposits	5.68	12.57	10.39	0.47
Unclaimed dividends	-	-	7.61	8.05
Payable towards services received	-	-	114.92	112.46
Forward contracts premium payable	-	-	-	2.49
Total other financial assets	5.68	12.57	132.92	123.47

### NOTE NO. 18

# **Provisions**

Particulars	Non-current Current			rent
	31st March 2024 31st March 2023		31 <sup>st</sup> March 2024	31 <sup>st</sup> March 2023
Provision for leave encashment	40.10	37.73	7.85	7.48
Provision for bonus		-	92.79	82.84
Gratuity fund obligations (net)		-	39.77	36.54
Total provisions	40.10	37.73	140.41	126.86

# Deferred tax liabilities/(assets)

(₹ in lacs)

Particulars	31st March 2024	31st March 2023
On account of timing difference in		
Depreciation on property, plant & equipment	35.99	19.32
Provision for doubtful debts	(3.87)	(1.80)
Disallowance u/s 40(a) and 43B of the Income Tax Act	(23.68)	(18.25)
	8.44	(0.73)

# NOTE NO. 20

### Other liabilities

(₹ in lacs)

Particulars	Non-c	urrent	Cur	rent
	31 <sup>st</sup> March 2024	31 <sup>st</sup> March 2023	31 <sup>st</sup> March 2024	31 <sup>st</sup> March 2023
Advances from customers	-	-	2.00	0.36
Statutory liabilities	-	-	31.41	92.25
Other liabilities	-	-	0.29	0.63
Total provisions	-	-	33.70	93.24

# NOTE NO. 21

# Trade payables

(₹ in lacs)

Particulars	Current			
	31 <sup>st</sup> March 2024	31st March 2023		
Trade Payables				
Total outstanding dues of micro and small enterprises (refer note no. 36)	125.96	72.40		
Total outstanding dues of creditors other than micro and small enterprises	201.76	228.84		
Total Trade Payables	327.72	301.24		

### Note No. 21.1

# Trade payables ageing schedule

Particular	Not Due	Outstanding for the following period from due date of pay				Total
		Less than 1 Year	1-2 Years	2-3 Years	>3 Years	
31st March, 2024						
Outstanding dues to MSME	111.63	14.33	-	-	-	125.96
Others	98.39	91.28	7.65	4.44	-	201.76
Total	210.02	105.61	7.65	4.44		327.72



# Note No. 21.1

# Trade payables ageing schedule (Contd.)

(₹ in lacs)

Particular	Not Due	Outstanding for the following period from due date of pay				Total
		Less than 1 Year	1-2 Years	2-3 Years	>3 Years	
31st March, 2023						
Outstanding dues to MSME	63.39	9.01	-	-	-	72.40
Others	52.24	175.05	1.55	-	-	228.84
Total	115.63	184.06	1.55	-	-	301.24

# NOTE NO. 22

# Revenue from operations

(₹ in lacs)

Particulars	31st March 2024	31st March 2023
Revenue from sale of products		
Export sales	6,315.75	7,278.95
Domestic sales	1,062.83	980.12
	7,378.58	8,259.07
Other operating revenue		
Interest receipts	122.58	45.13
Other operating income	5.00	3.78
	127.58	48.91
Total revenue from operations	7,506.16	8,307.98

# NOTE NO. 23

### Other income

		( <b>1</b> 1111aC3)
Particulars	2023-2024	2022-2023
Foreign currency fluctuation gain	87.05	222.72
Insurance Claim received	-	10.58
Profit on sale of property, plant and equipments (net)	-	11.30
Miscellaneous income	28.33	0.04
Sundry credit balance written back (net)	3.81	-
Total other income	119.19	244.64

# Cost of material consumed

(₹ in lacs)

Particulars	2023-2024	2022-2023
Raw materials consumed		
Opening stock	76.42	69.77
Add: Purchases	908.05	1,160.53
	984.47	1,230.30
Less: Closing stock	(71.12)	(76.42)
Total raw material consumed	913.35	1,153.88
Total cost of material consumed	913.35	1,153.88

# NOTE NO. 25

# Change in inventories

(₹ in lacs)

Particulars	2023-2024	2022-2023
Closing stock		
Work-in-progress	446.98	476.76
Finished goods	385.99	572.56
	832.97	1,049.32
Opening stock		
Work-in-progress	476.76	684.73
Finished goods	572.56	588.06
	1,049.32	1,272.79
Changes in inventories	216.35	223.47

# NOTE NO. 26

# Employee benefit expenses

Particulars	2023-2024	2022-2023
Salaries, wages and bonus	955.54	871.14
Director remuneration	169.68	138.49
Gratuity	17.67	18.68
Leave compensation	5.41	11.59
Contribution to provident fund & other funds	106.11	85.42
Staff welfare expenses	94.60	71.63
Total employee benefit expenses	1,349.01	1,196.95



### Finance costs

(₹ in lacs)

Particulars	2023-2024	2022-2023
Banks	19.19	32.05
Income tax	0.01	0.09
Others	0.83	63.56
	20.03	95.70
Other borrowing cost	-	10.48
Total finance costs	20.03	106.18

# NOTE NO. 28

# Depreciation and amortisation expenses

(₹ in lacs)

Particulars	2023-2024	2022-2023
Depreciation on tangible assets	428.62	429.94
Depreciation on intangible assets	8.22	5.35
Total depreciation and amortization expenses	436.84	435.29

# **NOTE NO. 29**

# Other expenses

		(₹ in lacs)
Particulars	2023-2024	2022-2023
Manufacturing expenses		
Power and fuel	791.32	832.69
Machinery repair and maintenance	58.77	41.96
Stores & Spares	1,032.59	1,210.90
Fettling and other external processing charges	771.64	837.99
Other expenses	224.35	235.64
	2,878.67	3,159.18
Selling and general expenses		
Export freight and insurance	19.44	23.80
Other selling expenses	88.74	133.73
	108.18	157.53
Administrative and other expenses		
Travelling and conveyance expenses	148.07	156.83
Insurance premiums	14.72	5.06
Advertisement expenses	8.61	4.98
Repairs to buildings and others	61.73	50.34

# Other expenses

(₹ in lacs)

Financial Statements -

Particulars	2023-2024	2022-2023	
Legal and professional fees	76.94	157.17	
Corporate social responsibility expenses	31.49	24.05	
Donations	3.65	1.33	
Payment to auditors	10.26	8.04	
Director sitting fees	11.18	11.68	
Bank discount, commission and other charges	19.08	14.72 4.00	
Rates and taxes	6.28		
Provision for doubtful debts and balance written off		11.38	
Loss on sale of property, plant & equipment (net)	24.12	-	
Miscellaneous expenses	196.09	146.57	
	612.22	596.15	
Total other expenses	3,599.07	3,912.86	

# Expenditure towards Corporate Social Responsibility (CSR) activities

Strategic Review

(₹ in lacs)

Pai	rticulars	2023-2024	2022-2023
Gr	oss amount required to be spent by the Company during the year		
1.	Amount required to be spent u/s 135(5) of the Companies Act, 2013	31.49	23.98
2.	Amount spent in cash during the year		
	(i) Construction/acquisition of any asset	-	-
	(ii) On purposes other than (i) above	31.49	24.05
3.	Shortfall at the end of the year	-	(0.07)
4.	Nature of CSR activities	Education, health, wellness, animal welfare	
5.	Details of related party transactions in relation to CSR expenditure to Fulchand P. Tamboli Charitable Trust	18.58	-

# Payment to auditors\*

Particulars	2023-2024	2022-2023
Audit fees (including quarterly limited review)	5.94	4.76
Taxation matters	0.47	0.55
Other services	3.85	2.73
	10.26	8.04



# Earnings per share

Particulars	2023-2024	2022-2023
Profit for the year (Indian ₹ in lacs)	752.63	1,055.22
Weighted average number of shares (Nos)	9,920,000	9,920,000
Earnings per share (basic and diluted) (₹)	7.59	10.64
Face value per share (₹)	10.00	10.00

# NOTE NO. 31

# Fair value measurement

# Financial instruments by category:

Particulars		31st I	March 2024			31st I	March 2023	
	FVPL	FVOCI	Amortised cost	Fair Value	FVPL	FVOCI	Amortised cost	Fair Value
Financial assets								
Investments	-	1.10		1.10	-	1.10	-	1.10
Trade receivables	-	-	1842.02	1,842.02	-	-	1,053.42	1,053.42
Loans: non-current	-	_	9.04	9.04	-	-	5.58	5.58
Loans: current	-	-	6.17	6.17	-	-	15.81	15.81
Other financial assets - non-current	-	-	875.17	875.17	-	-	1,523.30	1,523.30
Other financial assets- current	-	-	50.26	50.26	-	-	214.90	214.90
Cash and cash equivalents	-	-	355.63	355.63	-	-	520.32	520.32
Other bank balances	-	_	1,283.25	1,283.25	-	-	208.05	208.05
Total financial assets	-	1.10	4,421.54	4,422.64	-	1.10	3,541.38	3,542.48
Financial liabilities		••••						
Long term borrowings	-	-	261.83	261.83	-	-	35.67	35.67
Short term borrowings	-	_	29.74	29.74	-	-	101.30	101.30
Trade payables	-	-	327.72	327.72	-	-	301.24	301.34
Other financial liabilities- non-current	-	-	5.68	5.68	-	-	12.57	12.57
Other financial liabilities- current	-	-	132.92	132.92	-	-	123.47	123.47
Total financial liabilities	-	-	757.89	757.89	-	-	574.25	574.25

#### Financial risk management

The Groups' activities expose it to credit risk, liquidity risk and market risk

Risk	Exposure arising from	Measurement	Management
Credit Risk	Cash and cash equivalents, financial assets and trade receivables	Credit ratings/Aging analysis, credit evaluation	Diversification of counter parties, investment limits, check on counter parties basis credit rating and number of overdue days
Liquidity Risk	Other liabilities	Maturity analysis	Maintaining sufficient cash/cash equivalents and marketable securities
Market Risk	Financial assets and liabilities not denominated in INR	Sensitivity analysis	Constant evaluation and proper risk management policies

The Board provides guiding principles for overall risk management as well as policies covering specific areas such as foreign exchange risk, credit risk and investment of surplus liquidity.

#### A. Credit risk

Credit risk refers to the risk of a counter party default on its contractual obligation resulting into a financial loss to the Group. The maximum exposure of the financial assets represents trade receivables and other receivables.

In respect of trade receivables, the Group uses a provision matrix to compute the expected credit loss allowances for trade receivables in accordance with the expected credit loss (ECL) policy of the Group. The Group regularly reviews trade receivables and necessary provisions, wherever required, are made in the financial statements.

#### B. Liquidity risk

Liquidity risk is the risk that the Group will encounter difficulty in raising funds to meet its commitments associated with financial instruments. Liquidity risk may result from an inability to sell a financial assets quickly at close to its fair value.

The Group manages liquidity risk by maintaining adequate reserves and banking facilities by continuously monitoring forecast and actual cash flows and by matching the maturity profiles of financial assets and liabilities.

Contractual maturities of significant financial liabilities are as follows:

			(₹ in lacs)
Particulars	Less than or equal to one year	More than one year	Total
As on 31st March 2024			
Financial liabilities			
Long-term borrowings	-	261.83	261.83
Short-term borrowings	29.74	-	29.74
Trade payables	327.72	-	327.72
Other financial liabilities	132.92	5.68	138.60
Total financial liabilities	490.38	267.51	757.89
As on 31st March 2023			
Financial liabilities			
Long-term borrowings	-	35.67	35.67
Short-term borrowings	101.30	-	101.30
Trade payables	301.24	-	301.24
Other financial liabilities	123.47	12.57	136.04
Total financial liabilities	526.01	48.24	574.25



#### C. Market Risk

Market risk is the risk that the fair value or future cash flows of a financial instrument will fluctuate because of changes in market prices. Such changes in the values of financial instruments may result from changes in foreign currency exchange rates, interest rates, credit, liquidity and other market changes.

The Group has several balances in foreign currency and consequently, the Group is exposed to foreign exchange risk. The Group evaluates exchange rate exposure arising from foreign currency transactions and follows established risk management policies.

#### a) Interest rate risk

Interest rate risk is the risk that the fair value or future cash flows of a financial instrument will fluctuate because of changes in market interest rates. The Group's exposure to the risk of changes in market interest rates relates primarily to the Group's long-term debt obligations with floating interest rates. The Group manages its interest rate risk by having a balanced portfolio of fixed and variable rate loans and borrowings.

#### b) Interest rate sensitivity

The following table demonstrates the sensitivity to a reasonably possible change in interest rates on that portion of loans and borrowings affected. With all other variables held constant, the Group's profit before tax is affected through the impact on floating rate borrowings, as follows:

Particulars	Increase/decrease in basis points	Effect of profit before tax
March 31, 2024	+100	0.30
	-100	(0.30)
March 31, 2023	+100	1.01
	-100	(1.01)

### c) Exposure in foreign currency - Hedged

(₹ in lacs)

Currency	31st March 2024	31st March 2023
Option Contract - Buy		
GBP	-	1.17

#### d) Exposure in foreign currency - Unhedged

(₹ in lacs)

Currency	31st March 2024	31st March 2023
Receivables		
USD	12.04	7.51
EURO	8.98	6.45

#### e) Foreign currency sensitivity

The Group is mainly exposed to changes in USD and EURO. The below table demostrates the sentivity to a 5% increase or decrease in the USD and EURO against INR, with all other variables held constant. The sensitivity analysis is prepared on the net unhedged exposure of the Group as at reporting date. 5% represents management's assessment of reasonably possible change in foreign exchange rate.

Particulars	Currency	Change in rate	Effect of profit
March 31, 2024	USD	+5%	50.19
	USD	-5%	(50.19)

### e) Foreign currency sensitivity (Contd.)

(₹ in lacs)

Financial Statements -

Particulars	Currency	Change in rate	Effect of profit
March 31, 2023	USD	+5%	30.86
	USD	-5%	(30.86)
March 31, 2024	EURO	+5%	40.49
	EURO	-5%	(40.49)
March 31, 2023	EURO	+5%	28.81
	EURO	-5%	(28.81)

#### NOTE NO. 33

### Capital management

The Group's capital management objective is to maximise the total shareholders' returns by optimising cost of capital through flexible capital structure that supports growth. Further, the Group ensures optimal credit risk profile to maintain/enhance credit rating.

The Group determines the amount of capital required on the basis of annual operating plan and long-term strategic plans. The funding requirements are met through internal accruals and long-term/short-term borrowings. The Group monitors the capital structure on the basis of net debt to equity ratio and maturity profile of the overall debt portfolio of the Group.

The following table summarises the capital of the Company:

(₹ in lacs)

Particulars	As at	
	31st March 2024	31st March 2023
Total debt	291.57	136.97
Total equity	10,990.13	10,337.66
Total debt to equity ratio	0.03	0.01

### **Dividends**

(₹ in lacs)

Particulars	31st March 2024	31st March 2023
Dividends recognised in the financial statements		
Final dividend for the year ended 31st March of ₹ 1.00 (₹ 1.00) per equity share	99.20	99.20
Dividends not recognised in the financial statements		
The Board of Directors have recommended the payment of final dividend of ₹ 1.00 (1.00) per share for the financial year 2023-24. The proposed dividend is subject to the approval of the shareholders in the ensuing general meeting	99.20	99.20

#### NOTE NO. 34

#### Contingent liabilities

No.	Particulars	31 <sup>st</sup> March 2024	31st March 2023
1	In respect of guarantees given by the bank and counter guaranteed by the Company	178.25	195.01
2	In respect of disputed income tax liabilities	90.82	90.82
3	In respect of service tax and excise liabilities	2.76	2.76



# **Employee benefits**

Liability for employee gratuity has been determined by an actuary, appointed for the purpose, in confirmity with the principles set out in the Indian Accounting Standard 19 the details of which are as hereunder. The Company makes contributions to approved gratuity fund.

(₹ in lac		
Particulars	31st March 2024	31st March 2023
Amount recognised in balance sheet		
Present value of funded defined benefit obligation	182.97	161.82
Fair value of plan assets	143.20	125.28
Net funded obligation	39.77	36.54
Expense recognised in the statement of profit and loss		
Current service cost	14.97	14.84
Interest on net defined benefit asset	2.70	3.84
Past service cost	-	-
Total expense charged to profit and loss Account	17.67	18.68
Amount recorded as other comprehensive income		
Opening amount recognised in OCI outside profit & loss Account		
Remeasurements during the period due to:		
Return on plan assets, excluding interest income	0.93	(1.65)
Actual (gain)/loses on obligation for the period	0.35	(1.44)
Closing amount recognised in OCI outside profit & loss account	1.28	(3.09)
Reconciliation of net liability/(asset)		
Opening net defined benefit liability/(asset)	36.54	56.19
Expense charged to profit and loss account	17.67	18.68
Amount recognised outside profit and loss account	1.28	(3.09)
Benefits paid	-	-
Employer contributions	(15.72)	(35.24)
Closing net defined benefit liability/(asset)	39.77	36.54
Movement in benefit obligation		
Opening of defined benefit obligation	161.82	144.61
Current service cost	14.97	14.84
Interest on defined benefit obligation	11.96	9.78
Acturial loss/(gain) arising from change in financial assumptions	0.93	(1.12)
Benefits paid	(6.71)	(6.29)
Closing of defined benefit obligation	182.97	161.82
Movement in plan assets		
Opening fair value of plan assets	125.28	88.43
Return on plan assets	(0.35)	1.44
Interest income	9.26	5.94
Contributions by employer	15.72	35.24
Benefits paid	(6.71)	5.77
Closing of defined benefit obligation	143.20	125.27

### Principal acturial assumptions

Particulars	31st March 2024	31st March 2023
Discount Rate	7.19%	7.39%
Salary escalation rate p.a.	7.00%	7.00%

### Sensitivity analysis for significant assumption is as shown below:

(₹ in lacs)

No.	Particulars	31st March 2024	31st March 2023
1	Discount Rate - 1% Increase	(10.16)	(9.37)
2	Discount Rate - 1% Decrease	11.52	10.69
3	Salary - 1% Increase	10.47	9.66
4	Salary - 1% Decrease	(9.39)	(8.61)
5	Employee Turnover - 1% Increase	0.32	0.53
6	Employee Turnover - 1%Decrease	0.13	(0.02)

### The following are the expected future benefit payments for the defined benefit plan:

(₹ in lacs)

No.	Particulars	31st March 2024	31st March 2023
1	Within the next 12 months	33.08	29.25
2	Between 2 and 5 years	70.02	58.78
3	Beyond 5 years	214.43	208.03

#### NOTE NO. 36

Disclosure under the Micro, Small and Medium Enterprises Development Act, 2006 are provided to the extent the Company has received intimation from the "Suppliers" regarding their status under the Act.

(₹ in lacs)

			(1
No.	Particulars	31 <sup>st</sup> March 2024	31st March 2023
1	Principal amount and the interest due thereon remaining unpaid to each supplier at the end of each accounting year (but within due date as per MSMED Act)	-	-
2	Principal amount due to micro and small enterprise	125.96	72.40
3	Interest due on above	-	-

#### NOTE NO. 37

As per Ind AS 24, Disclosure of transactions with related parties (as identified by the management) as defined in Ind AS are given below:

Sr. No.	Part	ticulars	Country of incorporation						
Α	Associates								
	1	Tamboli Enterprise Limited	India						
	2 Tamboli Travels & Tours		India						
3 N		Mebhav Financial Services Private Limited	India						
	4	Tamboli Corporation Private Limited (upto 26 <sup>th</sup> April 2022)	India						
	5	Fulchand P. Tamboli Charitable Trust	India						

Sr. No.	Part	iculars				
В	Key	management personnel and relatives				
	1	Mr. B F Tamboli (upto 31st March 2023)	Chairman & Non-Executive Director			
	2	Dr. Abhinandan K Jain (upto 8th March 2023)	Non-Executive Director			
	3	Mrs. Neha Gada	Independent Director			
	4	Mr. Vaibhav Tamboli	Chairman and Managing Director			
	5	Mrs. Bharati B. Tamboli	Non-Executive Director			
	6	Mrs. Nikita V. Tamboli	Director			
	7	Mr. Anand B. Shah	Independent Director			
	8	Mr. Suketu N. Shah	Independent Director			
	9	Mr. Vipul H Pathak	Whole-Time Director & Chief Financial Officer			
	10	Ms. Priyanka D Jasani	Company Secretary			

Nature of transactions	Year ended 31st March 2024	Year ended 31st March 2023
Associates		
Purchase of material and services		
Tamboli Travels & Tours	38.91	101.96
Tamboli Enterprise Limited	1.67	3.00
Total	40.58	104.96
Sale of Materials and services		
Tamboli Enterprise Limited	29.20	33.63
Corporate Social Responsibilities		
Fulchand P. Tamboli Charitable Trust	18.58	-
Donation given		
Fulchand P. Tamboli Charitable Trust	2.50	-
Reimbursement of expenses		
Mr. Vaibhav B. Tamboli	20.30	-
Loan repaid		
Tamboli Corporation Private Limited	-	1001.00
Outstanding balances:		
Trade Payables		
Tamboli Travels & Tours	1.19	-
Tamboli Enterprise Limited	0.39	_
	1.58	_
Key management personnel		
Professional Fees		
Mr. B F Tamboli	18.00	18.00
Mr. Suketu N. Shah	11.00	9.00
	29.00	27.00

(₹ in lacs)

		( <b>1</b> 11 1aC3)
Nature of transactions	Year ended 31st March 2024	Year ended 31st March 2023
Employee benefit expenses		
Mr. Vaibhav Tamboli	156.65	127.45
Mr. Vipul H Pathak	13.03	11.04
Others	2.08	1.86
	171.76	140.35
Sitting fees		
Mr. B F Tamboli	-	1.54
Dr. Abhinandan K Jain	-	1.90
Mr. Vaibhav Tamboli	3.05	0.95
Mrs. Neha R Gada	1.03	0.98
Mr. Anand B. Shah	1.18	0.97
Mr. Suketu N. Shah	2.93	2.87
Mrs. Bharati B. Tamboli	1.84	1.53
Mr. Vipul H. Pathak	1.15	0.94
Total	11.18	11.68
Outstanding Balances		
Other Financial Liabilities		
Mr. Vaibhav Tamboli	18.50	25.80

# NOTE NO. 38

# Disclosure in terms of Schedule III of the Companies Act, 2013

Particulars	Net Assets		Share in profit	or (loss)	Share in oth comprehensive i		Share in total comprehensive income			
	As a % of consolidated net assets	₹	As a % of consolidated profit or loss	₹	As a % of consolidated other comprehensive income	₹	As a % of consolidated total comprehensive income	₹		
1. Parent										
Tamboli Capital Limited	16.09	1,768.72	19.54	147.04	-	-	19.57	147.07		
2. Subsidiaries										
Tamboli Castings Limited	89.24	9,807.53	109.06	820.85	100.00	(0.96)	109.08	819.89		
Tamboli Metaltech Private Limited	5.26	577.78	(10.94)	(82.33)	-	-	(10.95)	(82.33)		
Tamboli Profiles Private Limited	1.71	188.39	(1.06)	(7.98)	-	-	(1.06)	(7.98)		
Add/(Less): Inter- Company eliminations	(12.31)	(1,352.39)		(124.98)	-	-	(16.63)	(124.98)		
Total	100.00	10,990.13	100.00	752.63	100.00	(0.96)	100.00	751.67		



### Segment reporting

The Group is organised into business units based on its products and services and has identified three reportable segments as follows:

- a) Investment activities
- b) Trading activities
- c) Manufacturing activities

The management monitors the operating results of its business units separately for the purpose of making decisions about re-source allocation and performance assessment. Segment performance is evaluated based on profit or loss and is measured consistently with profit or loss in the financial statements. The Group's financing (including finance costs and finance income) and income taxes are managed on a Group basis and are not allocated to operating segments.

(₹ in lacs)

Segment Revenues, Results and Other Information	Invest	ment	Trac	ling	Manufa	cturing	Total		
Particulars	2023-24	2022-23	2023-24	2022-23	2023-24	2022-23	2023-24	2022-23	
REVENUE									
External revenue	108.68	45.11	29.20	32.65	7,368.28	8,230.22	7,506.16	8,307.98	
Inter segment revenue	184.50	280.50	-	-	-	-	184.50	280.50	
Total	293.18	325.61	29.20	32.65	7,368.28	8,230.22	7,690.66	8,588.48	
<b>Less:</b> Elimination-Inter Segment revenue	(184.50)	(280.50)	-	-	-	-	(184.50)	(280.50)	
Total Revenue	108.68	45.11	29.20	32.65	7,368.28	8,230.22	7,506.16	8,307.98	
SEGMENT RESULTS	32.05	(16.74)	1.15	5.52	1,049.48	1614.26	1,082.68	1,603.04	
Less: Unallocable expenditure/(income) net of unallocable income/ expenditure	-	-	_	-	_	-	_	-	
Operating Profit/(loss)	32.05	(16.74)	1.15	5.52	1,049.48	1,614.26	1,082.68	1,603.04	
Less: Interest Expenses	-	-	-	-	20.03	106.18	20.03	106.18	
Profit/(loss) before tax	32.05	(16.74)	1.15	5.52	1,029.45	1,508.08	1,062.65	1,496.86	
<b>Less:</b> Tax expenses	22.92	28.80	-	-	287.10	412.84	310.02	441.64	
Net Profit/(loss) after tax	9.13	(45.54)	1.15	5.52	742.35	1,095.24	752.63	1,055.22	

# Segment Assets and Liabilities

(₹ in lacs)

Particulars	Invest	ment	Trac	ling	Manufa	cturing	Total		
	As at March 31, 2024	As at March 31, 2023							
Segment Assets	2,407.78	2,352.81	-	-	10,163.87	9555.93	12,571.65	11,908.74	
Unallocated Corporate Assets	-	-	-	-	-	-	-	-	
Total Assets	2,407.78	2,352.81	-	-	10,163.87	9555.93	12,571.65	11,908.74	
Segment Liabilities	31.77	39.36	-	-	1,549.75	1531.72	1581.52	1,571.08	
Unallocated Corporate Liabilities	-	-	-	-	-	-	-	-	
Total Liabilities	31.77	39.36	-	-	1,549.75	1531.72	1,581.52	1,571.08	

#### **Revenue from External Customers**

Particulars	2023-2024	2022-2023
India	1,185.41	1,025.25
Outside India	6,320.75	7,282.73
Total revenue as per statement of profit & loss	7,506.16	8,307.98

### Additional regulatory information

Additional Regulatory Information pursuant to clause 6L of General Instructions for preparation of Balance Sheet as given in Part I of Division II of Schedule III to the Companies Act, 2013, are given hereunder to the extent relevant and other than those given elsewhere in any other notes to the financial Statement.

- a. The title in respect of self-constructed buildings and title deeds of all other immovable properties (other than properties where the Group is the lessee and the lease agreements are duly executed in favour of the lessee), disclosed in the financial statements included under Property, Plant and Equipment are held in the name of the Group as at the balance sheet date.
- b. The Group do not have any Benami property, where any proceeding has been intiated or pending against the Group for holding any Benami property.
- c. The Group have not traded or invested in Crypto currency or Virtual Currency during the financial year.
- d. The Group have not been declared as a willful defaulter by any lender who has powers to declare a the group as a willful defaulter at any time during the financial year or after the end of reporting period but before the date when the financial statements are approved.
- e. The Group do not have any transactions with struck-off companies.
- f. The Group do not have any transactions which is not recorded in the books of accounts that has been surrendered or disclosed as income during the year in the tax assessments under the Income Tax Act, 1961 (such as, search or survey or any other relevant provisions of the Income Tax Act, 1961).
- g. The Group have compiled with the number of layers prescribed under clause (87) of Section 2 of the Companies Act 2013 read with Companies (Restrictions on number of Layers) Rules, 2017.

- h. The Group have not advanced or loaned or invested funds to any other person(s) or entity(is), including foreign entities(intermediaries), with the understanding that the intermediary shall;
  - Directly or indirectly lend or invest in other persons or entities identified in any manner whatsoever by or on behalf of the Group (Ultimate Beneficiaries); or
  - ii. Provide any guarantee, security or the like to or on behalf of the Ultimate Beneficiaries.
- The Group have not received any funds from any person(s) or entity(ies), including foreign entities (Funding Party) with the understanding (whether recorded in writing or otherwise) that the Group shall;
  - i. Directly or indirectly lend or invest in other persons or entities identified in any manner whatsoever by or on behalf of the Funding Party (Ultimate beneficiaries); or
  - ii. Provide any guarantee, security or the like to or on behalf of the Ultimate Beneficiaries.
- j. The management of the respective companies confirm that the accounting software used by these companies for maintaining books of account has a feature of recording audit trail (edit log) facility which has been operated throughout the year for all transactions recorded in the software and the audit trail feature is not being tampered with. However, in case of the Parent Company and two subsidiaries, the audit trail generated by the software does not give all the required information. The management of the Parent Company is under the process of taking necessary steps to implement a complete audit trail.
- **41.** Balances for trade receivables, trade payables and loans and advances are subject to confirmations from the respective parties.
- **42.** All the amounts are stated in ₹ in lacs, unless otherwise stated.
- **43.** Figures of previous years have been regrouped and rearranged wherever necessary.

Signatures to Notes No. 1 to 43

For **PARK & COMPANY**Chartered Accountants

**ASHISH DAVE**Partner

Place: Bhavnagar Dated: May 28, 2024 Vaibhav B. Tamboli

DIRECTOR DIN: 00146081

**V.H. Pathak - CFO** DIN: 09391337 Anand B. Shah DIRECTOR DIN: 00509866

FOR AND ON BEHALF OF THE BOARD

P.D. Jasani - CS PAN: ASJPJ1047M

# **Annexure A**

### **ELECTRONIC CLEARING SERVICES (ECS) MANDATE FORM**

(For use by Investors holding shares in physical form)

To,

Tamboli Industries Limited (formerly known as Tamboli Capital Limited) C/o. MCS Share Transfer Agent Ltd 101, Shatdal Complex, Opp. Bata Show Room, Ashram Road, Ahmedabad 380 009.

Dear sirs,

### FORM FOR ELECTRONIC CLEARING SERVICES FOR PAYMENT OF DIVIDEND

Pleas fill-in the information in CAPITAL LETTERS in ENGLISH ONLY

For shares held in physical for	orm												
Master Folio No.												7	
For shares held in electronic form							OR OI	<u>-FIC</u>	<u>E US</u>	<u>E ON</u>	<u>1ГЛ</u>		
DP ld					EC							]	
Client Id					Re	f. No.							
Name of Sole/First holder													
Bank Name													
Branch Name													
Branch Code													
Account Type (Please Tick (🗸) wherever applic	(9 Digits by the Ba bank dul and code able)	ank). Ple y cance	ase attacelled for e	h a xer	ох сору	of a c	cheque	e or a panks	blar nan	nk ch	eque	ofyc	our
A/c No. (as appearing in the che	que book)							$\top$					
Effective date of this mandate													
I, hereby declare that the partic effected at all for reasons of inco Agent Ltd, will not be held respo RBI/Tamboli Industries Limited	ompleteness onsible. I agr	s of info ee to av	rmation : /ail ECS f	supplied acility p	d as abo rovidec	ove, th d by R	ne Con	npan	y/M0	CS Sł	nare <sup>-</sup>	Trans	fer
I further undertake to inform the	e Company	any cha	ange in m	ny Bank	/branch	n and	accou	nt nu	ımbe	∍r.			
Dated:							 (Siar	 natur	e of	Sole/	/First	hold	 er)
Notes:							9.				2.0		•

- 1. Whenever the Shares in the given folio are entirely dematerialised, then this ECS mandate form will stand cancelled.
- 2. For Shares held in dematerialised mode nomination is required to be filed with the Depositor Participant in their prescribed form.

# TAMBOLI INDUSTRIES LIMITED **Holding Company of Tamboli Castings Limited**

# **Registered Office:**

Mahavir Palace, 8-A, Kalubha Road, Bhavnagar 364 002 Gujarat, India

**Telephone**: (91) 8866541222 **Fax**: (91) (278) 2541015

Website

tamboliindustries.comdirect1@tamboliindustries.com Email